

SCORE BY QUARTERS

Team	1st	2nd	3rd	4th	Total
Minnesota	0	0	14	7	21
UCLA	7	3	0	7	17

SCORING SUMMARY

Qtr	Time	Scoring Play	V-H
1st	08:49	UCLA - #22 K.Jones 1 yd rush (#94 M.Bhaghani kick), 10-59, 05:14	0-7
2nd	00:00	UCLA - #94 M.Bhaghani 34 yd FG, 6-47, 00:46	0-10
3rd	10:33	MINN - #11 E.Spencer 12 yd pass from #16 M.Brosmer (#99 D.Kesich kick), 5-46, 02:41	7-10
3rd	07:16	MINN - #1 D.Taylor 2 yd rush (#99 D.Kesich kick), 6-38, 02:29	14-10
4th	06:54	UCLA - #7 J.Sturdivant 42 yd pass from #4 E.Garbers (#94 M.Bhaghani kick), 9-89, 05:44	14-17
4th	00:27	MINN - #1 D.Taylor 4 yd pass from #16 M.Brosmer (#99 D.Kesich kick), 8-61, 01:53	21-17

TIME DETAILS

Kickoff time: 06:01 PM End of Game: 09:23 PM Total elapsed: 03:21

OFFICIALS

Referee: Jeffrey Servinski Umpire: Ryan McClellan Linesman: Ryan McDonald Line judge: Mark Bennett Back judge: Dennis Morris Field judge: Reginald Berry Side judge: Steven Verbridge Center judge: Thomas Riepenhoff Replay Official: Thomas Kissinger

WEATHER

Weather: Sunny 74 F Wind: North East 4 mph





MINNESOTA

RUSHING			No.	Gain	Lo	oss	Net	TD	Lg	Avg
Darius Taylor			16	33		3	30	1	7	1.9
Marcus Major			3	18		0	18	0	12	6.0
Max Brosmer			5	13	2	20	-7	0	8	-1.4
	Tota	ls:	24	64	1	23	41	1	12	1.7
PASSING			C	-A-I	V	ds	TD	Lo	na	Sack
Max Brosmer				37-0		93	2	2	<u> </u>	3
	Tot	als:		·37-0		93	2		7	3
RECEIVING	100	a13.	TAF			ards	_	_	TD	Long
Daniel Jackson			13	-	Т	89	-	4	0	27
Jameson Geers			5	4		34		7	0	13
Elijah Spencer			5	3		25		7	1	12
Darius Taylor			4	3		17		3	1	12
Marcus Major			3	3		7		6	0	4
Lemeke Brockington			2	2		8		0	0	4
Frank Bierman			1	1		13		2	0	13
			1					-	-	
Cristian Driver			-	0		0)	_	0	0
	Tot	als:	34	26		193	10)9	2	27
PUNTING			No.	Yds		Avg	Lo	ng	In20	тв
Mark Crawford			6	261		43.5	4	8	3	0
	Tot	als:	6	261		43.5	4	8	3	0
RETURNS		Pur	nt		Ki	ckof	f	I	ntero	ept
	No	Yd	s Lą	g No) Y	/ds	Lg	No	Yd	s Lg
Koi Perich	3	4	3	1		21	21	2	2	2

0 0 0 0 0

3

Totals:

FIELD GOALS

KICKOFFS

ALL-PURPOSE

4

3

Qtr

2nd

No.

4

Rush

0

30

0

0

1 21

Time

05:11

Yards

244

Rcv

89

17

34

0

0

21

Dist

43

Avg

61.0

0 0

0

0

4

KR PR

0

0

0

21

1

3 2

0

Result

MISSED

ΤВ

3

IR

0

0

2

0

2

ΟВ

0

Total

89

47

34

27

 C	1	Δ

RUSHING			No.	G	ain	Loss	N	let	TC)	Lg	Avg
Jalen Berger			8	2	21	1	2	20	0		7	2.5
T.J. Harden			7	-	15	0	1	15	0		6	2.1
Keegan Jones			3		2	1		1	1		1	0.3
Ethan Garbers			8	-	19	19		0	0		10	0.0
	Tota	ls:	26	;	57	21	~	36	1		10	1.4
PASSING			C	-A-	-I	Yds	Т	D	Lo	ong)	Sack
Ethan Garbers			25	-36	6-3	293		1	4	42		3
	Tot	als:	25	-36	6-3	293		1	4	42		3
RECEIVING			TA	R	No.	Yard	s	YA	C	Т)	Long
J.Michael Sturdivant			11		7	107	'	2	2	1		42
Logan Loya			6		4	45		1	3	0		17
T.J. Harden			5		3	57		6	8	0		32
Titus Mokiao-Atimalala			3		3	24		5	5	0	1	13
Moliki Matavao			4		3	23		1	5	0	1	9
Kwazi Gilmer			2		2	9		1	3	0		8
Carter Shaw			1		1	18		3	3	0	1	18
Jack Pedersen			1		1	5		4	ŀ	0		5
Bryce Pierre			2		1	5		()	0	1	5
	Tot	als:	35	;	25	293	;	14	13	1		42
PUNTING			No		Yds	Avg		Lor	ng	In	20	ТВ
Brody Richter			5		210	42.0)	52	2		2	0
	Tot	als:	5		210	42.0)	52	2		2	0
RETURNS		Pu				Kicko	ff		Intercept		•	
	No	Yd		-	No	Yds	L	.g	No) `	Yds	Lg
Logan Loya	2	30) 1	8	0	0		0	0		0	0
Keegan Jones	0	0	0)	1	21	2	21	0		0	0
Totals:	2	30) 1	8	1	21	2	21	0		0	0
FIELD GOALS			Q	-	T	īme		Dis		1		sult
Mateen Bhaghani			2r			00:00		34				OD
KICKOFFS			No		-	rds		٩vg		TE	3	OB
Mateen Bhaghani			3			87		52.3		2		0
ALL-PURPOSE			Ru	-	Ro	-		PI	- 1	IR		Total
J.Michael Sturdivant			C		10			0		0		107
Logan Loya			C		4			30	-	0		75
T.J. Harden			1	-	5	-		0		0		72
Titus Mokiao-Atimalala			C)	24	4 0		0		0		24

Koi Perich FUMBLES

Minnesota - None

Cody Lindenberg

Dragan Kesich

Dragan Kesich

Daniel Jackson

Jameson Geers

Darius Taylor

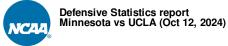
UCLA - Titus Mokiao-Atimalala 1-0





FULL GAME	MINN	UCLA
FIRST DOWNS	19	18
Rushing	3	2
Passing	12	15
Penalty	4	1
NET YARDS RUSHING	41	36
Rushing Attempts	24	26
Average Per Rush	1.7	1.4
Rushing Touchdowns	1	1
Yards Gained Rushing	64	57
Yards Lost Rushing	23	21
NET YARDS PASSING	193	293
Completions-Attempts-Int	26-37-0	25-36-3
Average Per Attempt	5.2	8.1
Average Per Completion	7.4	11.7
Passing Touchdowns	2	1
TOTAL OFFENSE YARDS	234	329
Total offense plays	61	62
Average Gain Per Play	3.8	5.3
Fumbles: Number-Lost	0-0	1-0
Penalties: Number-Yards	4-21	10-105
PUNTS-YARDS	6-261	5-210
Average Yards Per Punt	43.5	42.0
Net Yards Per Punt	38.5	41.2
Inside 20	3	2
50+ Yards	0	1
Touchbacks	0	0
Fair catch	3	0
KICKOFF-YARDS	4-244	3-187
Average Yards Per Kickoff	61.0	62.3
Net Yards Per Kickoff	37	38.7
Touchbacks	3	2
Fair Catch Yards	0	0
Punt returns: Number-Yards-TD	3-4-0	2-30-0
Average Per Return	1.3	15.0
Kickoff returns: Number-Yds-TD	1-21-0	1-21-0
Average Per Return	21.0	21.0
Interceptions: Number-Yds-TD	3-2-0	0-0-0
Fumble Returns: Number-Yds-TD	0-0-0	0-0-0
Miscellaneous Yards	0	0
Possession Time	30:58	29:02
1st Quarter	06:17	08:43
2nd Quarter	09:41	05:19
3rd Quarter	06:35	08:25
4th Quarter	08:25	06:35
Third-Down Conversions	8-15	6-13
Fourth-Down Conversions	0-0	1-1
Red-Zone Scores-Chances	3-3	2-2
Touchdowns	3	1
Field goals	0	1
-	3-19	3-20
Sacks By: Number-Yards PAT Kicks		2-2
	3-3	
2Pts Conversions	0-0	0-0
Field Goals	0-1	1-1
Points off Turnover	7	0





FULL GAME

# Name		Solo	Ast	Total	Sacks-Yds	TFL-Yds	FF	FR-Yds	Int-Yds	BrUp	Blks	QBH
2 Ethan Robinson		6	0	6	0.0-0	0.0-0	1	0-0	0-0	0	0	0
5 Justin Walley		5	1	6	0.0-0	0.0-0	0	0-0	0-0	0	0	0
45 Cody Lindenberg		5	1	6	0.0-0	0.0-0	0	0-0	1-0	1	0	0
92 Danny Striggow		4	1	5	0.0-0	0.0-0	0	0-0	0-0	0	0	1
7 Aidan Gousby		4	1	5	0.0-0	0.0-0	0	0-0	0-0	0	0	0
20 Jack Henderson		3	2	5	1.0-7	1.0-7	0	0-0	0-0	0	0	0
0 Anthony Smith		3	1	4	1.0-7	2.5-9	0	0-0	0-0	0	0	0
91 Deven Eastern		3	1	4	0.0-0	0.5-0	0	0-0	0-0	1	0	1
19 Joey Gerlach		2	2	4	0.0-0	0.0-0	0	0-0	0-0	0	0	0
12 Darius Green		2	1	3	0.0-0	0.0-0	0	0-0	0-0	0	0	0
9 Devon Williams		1	1	2	0.0-0	0.0-0	0	0-0	0-0	0	0	0
17 Jah Joyner		1	1	2	1.0-5	1.0-5	0	0-0	0-0	0	0	0
3 Koi Perich		0	2	2	0.0-0	0.0-0	0	0-0	2-2	0	0	0
16 Coleman Bryson		1	0	1	0.0-0	0.0-0	0	0-0	0-0	0	0	0
35 Derik LeCaptain		0	1	1	0.0-0	0.0-0	0	0-0	0-0	0	0	0
1 Jaxon Howard		0	0	0	0.0-0	0.0-0	0	0-0	0-0	0	0	1
	Totals	40	16	56	3.0-19	5.0-21	1	0-0	3-2	2	0	3
UCLA												

#	Name		Solo	Ast	Total	Sacks-Yds	TFL-Yds	FF	FR-Yds	Int-Yds	BrUp	Blks	QBH
49	Carson Schwesinger		12	1	13	2.0-18	4.5-21	0	0-0	0-0	0	0	1
9	Kaylin Moore		5	0	5	0.0-0	0.0-0	0	0-0	0-0	0	0	0
20	Kain Medrano		4	1	5	0.0-0	0.0-0	0	0-0	0-0	0	0	1
2	Oluwafemi Oladejo		2	3	5	0.0-0	0.5-0	0	0-0	0-0	0	0	0
10	Ale Kaho		3	1	4	0.0-0	0.0-0	0	0-0	0-0	0	0	0
7	K.J. Wallace		3	0	3	0.0-0	1.0-1	0	0-0	0-0	1	0	0
11	Ramon Henderson		3	0	3	0.0-0	0.0-0	0	0-0	0-0	0	0	0
4	Bryan Addison		2	1	3	0.0-0	0.0-0	0	0-0	0-0	0	0	0
92	Siale Taupaki		2	0	2	1.0-2	1.0-2	0	0-0	0-0	0	0	0
3	Devin Kirkwood		2	0	2	0.0-0	0.0-0	0	0-0	0-0	0	0	0
44	Devin Aupiu		1	1	2	0.0-0	0.0-0	0	0-0	0-0	0	0	0
14	Carter Shaw		1	0	1	0.0-0	0.0-0	0	0-0	0-0	0	0	0
93	Jay Toia		1	0	1	0.0-0	0.0-0	0	0-0	0-0	0	0	1
3	Kwazi Gilmer		1	0	1	0.0-0	0.0-0	0	0-0	0-0	0	0	0
18	Jadyn Marshall		1	0	1	0.0-0	0.0-0	0	0-0	0-0	0	0	0
17	Jalen Woods		1	0	1	0.0-0	0.0-0	0	0-0	0-0	0	0	0
22	Croix Stewart		1	0	1	0.0-0	0.0-0	0	0-0	0-0	0	0	0
6	Jaylin Davies		1	0	1	0.0-0	0.0-0	0	0-0	0-0	0	0	0
		Totals	46	8	54	3.0-20	7.0-24	0	0-0	0-0	1	0	3





MINNESOTA

MINNE	SOTA		UCLA		
Pos	##	OFFENSE	Pos	##	OFFENSE
WR	0	Brockington, Lemeke	WR	14	Shaw, Carter
RB	1	Taylor, Darius	RB	25	Harden, T.J.
QB	16	Brosmer, Max	TE	28	Pedersen, Jack
OL	65	Johnson, Greg	WR	3	Gilmer, Kwazi
OL	69	Ersery, Aireontae	QB	4	Garbers, Ethan
OL	75	Cooper, Tyler	OL	54	Carlin, Josh
OL	77	Carroll, Quinn	OL	56	Tuikolovatu, Tavake
OL	78	Beers, Ashton	OL	64	Yoon, Sam
TE	86	Geers, Jameson	OL	66	Prongos, Niki
TE	87	Kallerup, Nick	OL	72	DiGiorgio, Garrett
WR	9	Jackson, Daniel	OL	74	Holstege, Spencer
Pos	##	DEFENSE	Pos	##	DEFENSE
DL	0	Smith, Anthony	LB	10	Kaho, Ale
DB	16	Bryson, Coleman	DB	11	Henderson, Ramon
DL	17	Joyner, Jah	LB	2	Oladejo, Oluwafemi
DB	2	Robinson, Ethan	LB	20	Medrano, Kain
DB	20	Henderson, Jack	DB	4	Addison, Bryan
LB	45	Lindenberg, Cody	DL	44	Aupiu, Devin
DB	5	Walley, Justin	LB	49	Schwesinger, Carson
DB	7	Gousby, Aidan	DB	6	Davies, Jaylin
LB	9	Williams, Devon	DB	9	Moore, Kaylin
DL	91	Eastern, Deven	DL	92	Taupaki, Siale
DL	92	Striggow, Danny	DL	93	Toia, Jay

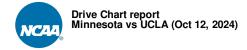
Minnesota

1-Howard, Jaxon, 11-Spencer, Elijah, 12-Green, Darius, 18-Kelly, Rhyland, 19-Gerlach, Joey, 22-Redding, Evan, 23-Monroe, Garrison, 24-McMillan, Jai'Onte', 24-Major, Marcus, 27-Nubin, Jordan, 3-Perich, Koi, 35-LeCaptain, Derik, 4-Driver, Cristian, 4-Bryan, Za'Quan, 43-Mau, Eli, 44-Stolsky, Tyler, 46-Finnessy, Lucas, 59-Nelson, Tony, 60-Daniels, Phillip, 71-Lewis, Martes, 80-Soukup, Alan, 85-Bierman, Frank, 96-Richter, Logan, 96-Crawford, Mark, 97-Logan-Redding, Jalen, 99-Kesich, Dragan

UCLA

0-Berger, Jalen, 17-Woods, Jalen, 17-Loya, Logan, 18-Marshall, Jadyn, 19-Justice, D.J., 2-Mokiao-Atimalala, Titus, 21-Staples, Ezavier, 22-Stewart, Croix, 22-Jones, Keegan, 29-Thomas, Evan, 3-Kirkwood, Devin, 30-Vaughn, Joseph, 33-Lee, Ty, 45-Barry, Chase, 46-Drosos, Travis, 47-Mosier, Wyatt, 48-Price, Joquarri, 49-Kemp, Leo, 50-Abdul-Wahab, Salem, 55-Fuimaono, A.J., 65-Delgado, Devin, 67-Mahe, Yutaka, 7-Wallace, K.J., 7-Sturdivant, J.Michael, 73-Makihele, Alani, 87-Pierre, Bryce, 88-Matavao, Moliki, 88-Buckey, Grant, 89-Churich, Michael, 91-Sullivan, Michael, 91-Richter, Brody, 94-Bhaghani, Mateen, 95-Havili Kaufusi, Sitiveni, 97-Busic, Jacob, 98-Schuermann, Luke, 98-Middleton, Trent





MINNESOTA

			Drive Started	Ł		Drive End	ed	Cons	umed
Team	Qtr	Spot	Time	Obtained	Spot	Time	How lost	PI - Yds	TOP
MINN	1st	MINN25	15:00	Kickoff	MINN24	14:03	Punt	31	00:57
MINN		MINN24	08:43	Kickoff	UCLA45	03:29	Punt	8 - 31	05:14
MINN	2nd	MINN14	13:42	Interception	MINN11	12:07	Punt	33	01:35
MINN		MINN28	10:26	Punt	UCLA25	05:11	Missed FG	10 - 47	05:15
MINN		MINN23	03:37	Punt	MINN33	00:46	Punt	6 - 10	02:51
MINN	3rd	UCLA46	13:14	Punt	UCLA00	10:33	*TOUCHDOWN	5 - 46	02:41
MINN		UCLA38	09:45	Interception	UCLA00	07:16	*TOUCHDOWN	6 - 38	02:29
MINN		MINN14	01:25	Punt	MINN46	12:38	Punt	6 - 32	03:47
MINN	4th	MINN25	06:54	Kickoff	UCLA47	02:44	Punt	7 - 28	04:10
MINN		MINN39	02:20	Punt	UCLA00	00:27	*TOUCHDOWN	8 - 61	01:53
Minnesota	a		Q1	Q2	Q3	Q4	H1	H2	Total
Time of po	ossession		06:17	09:41	06:35	08:25	15:58	15:00	30:58
3rd down o	conversions	;	1-3	2-5	2-3	3-4	3-8	5-7	8-15
Average fi	eld position	I	MINN25	MINN22	MINN43	MINN32	MINN23	MINN39	MINN31
4th down o	conversions	;	0-0	0-0	0-0	0-0	0-0	0-0	0-0

UCLA

			Drive Sta	irted		Drive En	ded	Cons	umed
Team	Qtr	Spot	Time	Obtained	Spot	Time	How lost	PI - Yds	TOP
UCLA	1st	UCLA41	14:03	Punt	MINN00	08:49	*TOUCHDOWN	10 - 59	05:14
UCLA		UCLA09	03:29	Punt	MINN23	13:42	Interception	10 - 68	04:47
UCLA	2nd	UCLA46	12:07	Punt	UCLA46	10:26	Punt	3 - 0	01:41
UCLA		UCLA25	05:11	FieldGoalMissed	UCLA23	03:37	Punt	32	01:34
UCLA		UCLA37	00:46	Punt	MINN16	00:00	*FIELD GOAL	6 - 47	00:46
UCLA	3rd	UCLA12	14:53	Kickoff	UCLA08	13:14	Punt	34	01:39
UCLA		UCLA25	10:33	Kickoff	UCLA31	09:45	Interception	2 - 6	00:48
UCLA		UCLA25	07:16	Kickoff	MINN48	01:25	Punt	9 - 27	05:51
UCLA	4th	UCLA11	12:38	Punt	MINN00	06:54	*TOUCHDOWN	9 - 89	05:44
UCLA		UCLA03	02:44	Punt	UCLA12	02:20	Punt	3 - 9	00:24
UCLA		UCLA25	00:27	Kickoff	MINN49	00:00	Interception	5 - 26	00:27
UCLA			Q1	Q2	Q3	Q4	H1	H2	Total
Time of p	ossession		08:43	05:19	08:25	06:35	14:02	15:00	29:02
3rd down	conversior	IS	3-4	0-2	2-4	1-3	3-6	3-7	6-13
Average f	field positio	n	UCLA2	5 UCLA36	UCLA21	UCLA13	UCLA32	UCLA17	UCLA24
4th down	conversior	IS	0-0	0-0	0-0	1-1	0-0	1-1	1-1





			Drive S	Started		Drive E	nded	Consu	med
Team	Qtr	Spot	Time	Obtained	Spot	Time	How lost	PI - Yds	TOP
MINN	1st	MINN25	15:00	Kickoff	MINN24	14:03	Punt	31	00:57
UCLA		UCLA41	14:03	Punt	MINN00	08:49	*TOUCHDOWN	10 - 59	05:14
MINN		MINN24	08:43	Kickoff	UCLA45	03:29	Punt	8 - 31	05:14
UCLA		UCLA09	03:29	Punt	MINN23	13:42	Interception	10 - 68	04:47
MINN	2nd	MINN14	13:42	Interception	MINN11	12:07	Punt	33	01:35
UCLA		UCLA46	12:07	Punt	UCLA46	10:26	Punt	3 - 0	01:41
MINN		MINN28	10:26	Punt	UCLA25	05:11	Missed FG	10 - 47	05:15
UCLA		UCLA25	05:11	FieldGoalMissed	UCLA23	03:37	Punt	32	01:34
MINN		MINN23	03:37	Punt	MINN33	00:46	Punt	6 - 10	02:51
UCLA		UCLA37	00:46	Punt	MINN16	00:00	*FIELD GOAL	6 - 47	00:46
UCLA	3rd	UCLA12	14:53	Kickoff	UCLA08	13:14	Punt	34	01:39
MINN		UCLA46	13:14	Punt	UCLA00	10:33	*TOUCHDOWN	5 - 46	02:41
UCLA		UCLA25	10:33	Kickoff	UCLA31	09:45	Interception	2 - 6	00:48
MINN		UCLA38	09:45	Interception	UCLA00	07:16	*TOUCHDOWN	6 - 38	02:29
UCLA		UCLA25	07:16	Kickoff	MINN48	01:25	Punt	9 - 27	05:51
MINN		MINN14	01:25	Punt	MINN46	12:38	Punt	6 - 32	03:47
UCLA	4th	UCLA11	12:38	Punt	MINN00	06:54	*TOUCHDOWN	9 - 89	05:44
MINN		MINN25	06:54	Kickoff	UCLA47	02:44	Punt	7 - 28	04:10
UCLA		UCLA03	02:44	Punt	UCLA12	02:20	Punt	3 - 9	00:24
MINN		MINN39	02:20	Punt	UCLA00	00:27	*TOUCHDOWN	8 - 61	01:53
UCLA		UCLA25	00:27	Kickoff	MINN49	00:00	Interception	5 - 26	00:27





1st Quarter

UCLA wins toss and defers; MIN will receive; UCL will defend North end-zone.

(15:00) #94 M.Bhaghani kickoff 65 yards to the MINN00, Touchback.

Minnesota drive starts at 15:00

- 1-10 MINN25 (14:51) #1 D.Taylor rush middle for 1 yard loss to the MINN24 (#49 C.Schwesinger).
- 2-11 MINN24 (14:23) Shotgun #16 M.Brosmer pass incomplete deep middle to #86 J.Geers thrown to MINN45.
- 3-11 MINN24 (14:17) Shotgun #16 M.Brosmer pass incomplete short left to #1 D.Taylor thrown to MINN32.
- 4-11 MINN24 (14:11) #96 M.Crawford punt 47 yards to the UCLA29 #17 L.Loya return 12 yards to the UCLA41 (#19 J.Gerlach).
 - 3 plays, -1 yards, 00:57

UCLA drive starts at 14:03

- 1-10 UCLA41 (14:01) #25 T.Harden rush right for 0 yards to the UCLA41 (#0 A.Smith). (13:26) Shotgun #4 E.Garbers pass complete short left to #17 L.Loya caught at UCLA46, for 5 yards to the UCLA46 (#2 2-10 UCLA41 E.Robinson).
- 3-5 UCLA46 (12:47) Shotgun #4 E.Garbers pass complete short right to #7 J.Sturdivant caught at MINN46, for 22 yards to the MINN32 P1 (#19 J.Gerlach), 1ST DOWN.
- 1-10 MINN32 (12:08) #4 E.Garbers pass complete short right to #28 J.Pedersen caught at MINN31, for 5 yards to the MINN27 (#5 J.Walley)
- MINN27 (11:33) Shotgun #4 E.Garbers pass complete short right to #3 K.Gilmer caught at MINN28, for 8 yards to the MINN19 (#5 P2 2-5J.Walley; #20 J.Henderson), 1ST DOWN.

#5 J.Walley injured on the play.

- (11:05) #25 T.Harden rush middle for 2 yards gain to the MINN17 (#5 J.Walley). 1-10 MINN19
- MINN17 (10:29) Shotgun #4 E.Garbers rush right for 1 yard gain to the MINN16 (#45 C.Lindenberg), out of bounds. 2-8
- MINN16 (09:46) Shotgun #4 E.Garbers pass complete short right to #17 L.Loya caught at MINN03, for 14 yards to the MINN02 (#2 P3 3-7 E.Robinson), out of bounds, 1ST DOWN.
- 1-G MINN02 (09:12) Shotgun #4 E.Garbers pass incomplete short right to #7 J.Sturdivant thrown to MINN00.
- 2-G MINN02 (09:08) #25 T.Harden rush left for 1 yard loss to the MINN03 (#45 C.Lindenberg) PENALTY MINN Illegal Use Of Hands (#9 X4 D.Williams) 1 yard from MINN02 to MINN01, 1ST DOWN. NO PLAY.
- (08:49) Shotgun #22 K.Jones rush middle for 1 yard gain to the MINN00 TOUCHDOWN, clock 08:49. 1-G MINN01
 - #94 M.Bhaghani kick attempt good (H: #45 C.Barry, LS: #50 S.Abdul-Wahab) PENALTY MINN Offside declined. MINN03

Minnesota 0, UCLA 7. 10 plays, 59 yards, 05:14

(08:49) #94 M.Bhaghani kickoff 62 yards to the MINN03 #3 K.Perich return 21 yards to the MINN24 (#14 C.Shaw).

Minnesota drive starts at 08:43

- 1-10 MINN24 (08:41) #24 M.Major rush middle for 4 yards gain to the MINN28 (#93 J.Toia).
- MINN28 (08:02) Shotgun #16 M.Brosmer pass complete short left to #9 D.Jackson caught at MINN27, for 5 yards to the MINN33 2-6 (#92 S.Taupaki).
- MINN33 (07:31) Shotgun #1 D.Taylor rush middle for 5 yards gain to the MINN38 (#4 B.Addison; #20 K.Medrano), 1ST DOWN. R1 3-1 1-10 MINN38 (06:52) Shotgun #16 M.Brosmer pass complete short middle to #86 J.Geers caught at MINN44, for 9 yards to the MINN47 (#7 K.Wallace)
- 2-1 MINN47 (06:30) No Huddle-Shotgun #16 M.Brosmer pass complete short right to #24 M.Major caught at MINN42, for 4 yards to the P2 UCLA49 (#9 K.Moore), 1ST DOWN.
- 1-10 UCLA49 PENALTY MINN False Start (#77 Q.Carroll) 5 yards from UCLA49 to MINN46. NO PLAY.
- 1-15 MINN46 (05:41) No Huddle-Shotgun #16 M.Brosmer pass complete short right to #9 D.Jackson caught at UCLA44, for 10 yards to the UCLA44 (#9 K.Moore).
- UCLA44 2-5 (05:00) No Huddle #1 D.Taylor rush middle for 0 yards to the UCLA44 (#49 C.Schwesinger).
- UCLA44 (04:18) No Huddle-Shotgun #16 M Brosmer pass complete short left to #9 D Jackson caught at UCLA45, for 1 yard loss to 3-5 the UCLA45 (#7 K.Wallace).
- 4-6 UCLA45 (03:37) #96 M.Crawford punt 36 yards to the UCLA09 fair catch by #17 L.Loya at UCLA09.

8 plays, 31 yards, 05:14

UCLA drive starts at 03:29

1-10 UCLA09 (03:27) Shotgun #0 J.Berger rush middle for 3 yards gain to the UCLA12 (#92 D.Striggow). (02:52) Shotgun #4 E.Garbers pass complete short right to #7 J.Sturdivant caught at UCLA17, for 5 yards to the UCLA17 2-7 UCLA12

- #9 D.Williams)
- UCLA17 (02:10) Shotgun #4 E.Garbers pass complete short right to #7 J.Sturdivant caught at UCLA22, for 7 yards to the UCLA24 P5 3-2 (#5 J.Walley), 1ST DOWN.
- 1-10 UCLA24 (01:26) Shotgun #4 E.Garbers rush middle for 5 yards gain to the UCLA29 (#45 C.Lindenberg).
- #0 A.Smith injured on the play.
- UCLA29 (01:05) #4 E.Garbers pass complete short left to #88 M.Matavao caught at UCLA26, for 8 yards to the UCLA37 (#20 P6 2-5 J.Henderson), 1ST DOWN.
- P7 1-10 UCLA37 (00:21) #4 E.Garbers pass complete short left to #14 C.Shaw caught at MINN48, for 18 yards to the MINN45 (#7 A.Gousby), 1ST DOWN. (13:54 CL.

4) Timeout by U

		Time		1st D	owns		Conve	ersions			
Summary	Score	Poss	R	Р	Х	Т	3rd	4td	Rushing	Passing	Penalties
Minnesota	0	06:17	1	1	0	2	1-3	0-0	4-8	5-7-0-27	2-6
UCLA	7	08:43	0	6	1	7	3-3	0-0	6-12	9-10-0-92	0-0



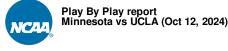


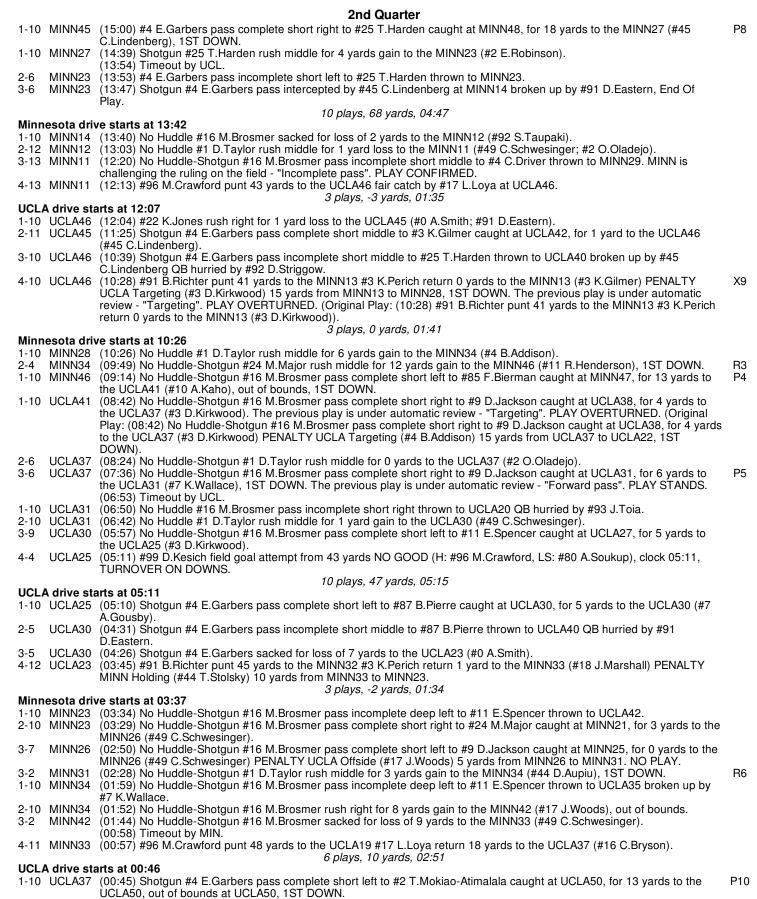
0-7

FIRST QUARTER								1	MINN				UCL	4	
Score									0				7		
FIRST DOWNS									2				7		
RUSHES-YARDS (NE	ET)								4-8				6-12	!	
PASSING YDS (NET)								27				92		
Passes Cmp-Att-Int								:	5-7-0				9-10-	0	
TOTAL OFFENSE PI	AYS-YAR	DS							11-35				16-10	4	
Fumble Returns-Yards	S								0-0				0-0		
Punt Returns-Yards									0-0				1-12	!	
Kickoff Returns-Yards	5								1-21				0-0		
Interception Returns-	/ards								0-0				0-0		
Punts (Number-Avg)								2	-41.5				0-0.0)	
Fumbles-Lost									0-0				0-0		
Penalties-Yards									2-6				0-0		
Possession Time								(06:17				08:43	3	
Third-Down Conversion	ons							-	l of 3				3 of 3	3	
Fourth-Down Convers	ions							() of 0				0 of (0	
Red-Zone Scores-Cha	ances								0-0				1-1		
	Μ	INNE	SOTA							UC	LA				
Rushing	No.	Gain	Loss	Net	TD	Lg	Avg	Rushing	No.	Gain	Loss	Net	TD	Lg	-
Darius Taylor	3	5	1	4	0	5	1.3	Ethan Garbers	2	6	0	6	0	5	
Marcus Major	1	4	0	4	0	4	4.0	Jalen Berger	1	3	0	3	0	3	
								T.J. Harden	2	2	0	2	0	2	
								Keegan Jones	1	1	0	1	1	1	
Passing	C-A-I	Y	′ds T	D	Long		Sack	Passing	C-A	-1	Yds	TD	Lon	g	Sa
Max Brosmer	5-7-0	2	27	0	10		0	Ethan Garbers	9-10	-0	92	0	22		C
Receiving	TAR	No.	Yards	YA	с т	D	Long	Receiving	TAR	No.	Yards	s YA	AC	TD	Lo
Daniel Jackson	3	3	14	6		0	10	J.Michael Sturdivant	4	3	34	1	6	0	2
Jameson Geers	2	1	9	3		0	9	Logan Loya	2	2	19		1	0	1
Marcus Major	1	1	4	9		0	4	Carter Shaw	1	1	18	3	3	0	1
Darius Taylor	1	0	0	0		0	0	Kwazi Gilmer	1	1	8	ę	Э	0	;
Punting	No.	Yds	Avg	Lon	g I	ln20	тв	Punting	No.	Yds	Avg	Loi	ng	In20	
Mark Crawford	2	83	41.5	47		1	0								
Punt Returns	No.		Yards	Т	D	L	.ong	Punt Returns	No.		Yards		TD	L	onę
								Logan Loya	1		12		0		12
Kick Returns	No.		Yards	Т	D	L	.ong	Kick Returns	No.		Yards		TD	L	ong
Koi Perich	1		21		0		21								
Tackles	UA-A	۱	Total	S	Backs		TFL	Tackles	UA	-A	Total		Sacks		T
Justin Walley	3-1		4		0.0		0.0	Carson Schwesinger	2-(0	2		0.0		1
Cody Lindenberg	2-0		2		0.0		0.0	K.J. Wallace	2-0	C	2		0.0		1
Ethan Robinson	2-0		2		0.0		0.0	Kaylin Moore	2-0	C	2		0.0		0
Jack Henderson	1-1		2		0.0		0.0	Bryan Addison	0-1	1	1		0.0		0
Qtr Time Scoring	Play														

1st 08:49 UCLA - #22 K.Jones 1 yd rush (#94 M.Bhaghani kick), 10-59, 05:14

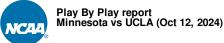






1-10 UCLA50 (00:40) Shotgun #4 E.Garbers rush left for 2 yards gain to the MINN48 (#45 C.Lindenberg), out of bounds.

POWERED BY genius sports



2-8 MINN48 (00:33) Shotgun #4 E.Garbers pass complete short right to #25 T.Harden caught at UCLA48, for 32 yards to the MINN16 P11 (#19 J.Gerlach; #17 J.Joyner), 1ST DOWN. (00:15) Shotgun #4 E.Garbers pass incomplete short left to #7 J.Sturdivant thrown to MINN00.

1-10 MINN16

2-10 MINN16 (00:10) Shotgun #4 E.Garbers pass incomplete short right to #7 J.Sturdivant thrown to MINN00. 3-10 MINN16 (00:03) #94 M.Bhaghani field goal attempt from 34 yards GOOD (H: #45 C.Barry, LS: #50 S.Abdul-Wahab), clock 00:00.

inpl nom o + ye	103 0000 (11. #+3 0
Minneso	ota 0, UCLA 10.
6 plays, ·	47 yards, 00:46

		Time		1st D	owns		Conve	ersions			
Summary	Score	Poss	R	Р	Х	т	3rd	4td	Rushing	Passing	Penalties
Minnesota	0	09:41	2	2	1	5	2-5	0-0	9-18	5-9-0-31	1-10
UCLA	3	05:19	0	3	0	3	0-3	0-0	42	5-11-1-69	2-20





0-3

SECOND QUARTER								MIN	INI				UCLA		
Score								0					3	•	
FIRST DOWNS								5					3		
RUSHES-YARDS (NE	т)							9-1					42		
PASSING YDS (NET)								31	-				69		
Passes Cmp-Att-Int								5-9					5-11- ⁻	1	
TOTAL OFFENSE PL	AYS-YAF	RDS						18-4					15-67		
Fumble Returns-Yards								0-(0-0		
Punt Returns-Yards								2-					1-18		
Kickoff Returns-Yards								0-(0-0		
Interception Returns-Y	ards							1-()				0-0		
Punts (Number-Avg)								2-45					2-43.0)	
Fumbles-Lost								0-(-				0-0		
Penalties-Yards								1-1					2-20		
Possession Time								09:4					05:19)	
Third-Down Conversion	ns							2 of					0 of 3		
Fourth-Down Conversi	ons							0 of	0				0 of 0)	
Red-Zone Scores-Cha	nces							0-0	C				1-1		
	м	INNE	SOTA							UC	LA				
Rushing	No.	Gain	Loss	Net	TD	Lg	Avg	Rushing	No.	Gain	Loss	Net	TD	Lg	A
Marcus Major	1	12	0	12	0	12	12.0	T.J. Harden	1	4	0	4	0	4	
Darius Taylor	5	10	1	9	0	6	1.8	Keegan Jones	1	0	1	-1	0	0	-
Max Brosmer	3	8	11	-3	0	8	-1.0	Ethan Garbers	2	2	7	-5	0	2	-
Passing	C-A-I	Y	′ds T	ГD	Long	3	Sack	Passing	C-A-I		Yds	TD	Long	9	Sa
Max Brosmer	5-9-0	(31	0	13		2	Ethan Garbers	5-11-	1	69	0	32		1
Receiving	TAR	No.	Yards	S YA	AC	TD	Long	Receiving	TAR	No.	Yards	s Y/	AC	TD	Lo
Daniel Jackson	2	2	10	1	1	0	6	T.J. Harden	4	2	50	5	7	0	3
Frank Bierman	1	1	13	1	2	0	13	Titus Mokiao-Atimalala	1	1	13	()	0	1
Elijah Spencer	3	1	5	2	2	0	5	Bryce Pierre	2	1	5	()	0	
Marcus Major	1	1	3	5	5	0	3	Kwazi Gilmer	1	1	1	4	1	0	
Punting	No.	Yds	Avg	Lor	ng	In20	тв	Punting	No.	Yds	Avg	Lor	ng	In20	
Mark Crawford	2	91	45.5	48	3	0	0	Brody Richter	2	86	43.0	45	5	1	
Punt Returns	No.		Yards	•	TD	L	.ong	Punt Returns	No.		Yards		TD	L	ong
Koi Perich	2		1		0		1	Logan Loya	1		18		0		18
Kick Returns	No.		Yards	•	TD	L	.ong	Kick Returns	No.		Yards		TD	L	ong
Tackles	UA-A	۱	Total	;	Sacks		TFL	Tackles	UA-A	4	Total	;	Sacks		T
Cody Lindenberg	3-0		3		0.0		0.0	Carson Schwesinger	3-1		4		1.0		1.
Anthony Smith	1-1		2		1.0		1.5	Devin Kirkwood	2-0		2		0.0		0.
Aidan Gousby	1-0		1		0.0		0.0	Oluwafemi Oladejo	1-1		2		0.0		0.
Coleman Bryson	1-0		1		0.0		0.0	Ale Kaho	1-0		1		0.0		0.
Qtr Time Scoring I	Play														١
and 00:00 LICLA #0	M Phor	whomi 0	And EC	C 47 (0.40										

2nd 00:00 UCLA - #94 M.Bhaghani 34 yd FG, 6-47, 00:46



3rd Quarter

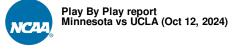
			Sid Quarter	
			(15:00) #99 D.Kesich kickoff 64 yards to the UCLA01 #22 K.Jones return 21 yards to the UCLA22 (#35 D.LeCaptain; #19 J.Gerlach) PENALTY UCLA Holding (#21 E.Staples) 10 yards from UCLA22 to UCLA12.	
			arts at 14:53	
			(14:52) Shotgun #4 E.Garbers pass incomplete short left to #7 J.Sturdivant thrown to UCLA18. (14:47) Shotgun #4 E.Garbers pass complete short right to #2 T.Mokiao-Atimalala caught at UCLA10, for 3 yards to the UCLA15 fumbled by #2 T.Mokiao-Atimalala at UCLA17 forced by #2 E.Robinson recovered by UCLA #2 T.Mokiao-	
_			Atimalala at UCLA15, End Of Play.	
			 (14:04) Shotgun #4 E.Garbers sacked for loss of 7 yards to the UCLA08 (#20 J.Henderson). (13:20) #91 B.Richter punt 38 yards to the UCLA46, TURNOVER ON DOWNS. 3 plays, -4 yards, 01:39 	
м	inneso	ota driv	ve starts at 13:14	
			(13:13) No Huddle-Shotgun #1 D.Taylor rush right for 7 yards gain to the UCLA39 (#49 C.Schwesinger).	
2-	-3 UC	CLA39	(12:35) No Huddle #16 M.Brosmer pass complete short right to #9 D.Jackson caught at UCLA42, for 9 yards to the UCLA30 (#20 K.Medrano), out of bounds, 1ST DOWN.	P7
			(12:02) No Huddle-Shotgun #16 M.Brosmer pass incomplete short right to #11 E.Spencer thrown to UCLA17 broken up by #9 K.Moore PENALTY UCLA Pass Interference (#6 J.Davies) 15 yards from UCLA30 to UCLA15, 1ST DOWN. NO PLAY. (11:56) No Huddle-Shotgun #1 D.Taylor rush right for 1 yard gain to the UCLA14 (#20 K.Medrano).	X8
2-	-9 UC	CLA14	(11:15) No Huddle #16 M.Brosmer pass complete short right to #86 J.Geers caught at UCLA16, for 2 yards to the UCLA12 (#11 R.Henderson).	Do
3.			(10:37) No Huddle-Shotgun #16 M.Brosmer pass complete short left to #11 E.Spencer caught at UCLA05, for 12 yards to the UCLA00 TOUCHDOWN, clock 10:33, 1ST DOWN. #99 D.Kesich kick attempt good (H: #96 M.Crawford, LS: #80 A.Soukup).	P9
	00	OLA03	Minnesota 7, UCLA 10.	
U	CLA di	rive sta	<i>5 plays, 46 yards, 02:41</i> (10:33) #99 D.Kesich kickoff 65 yards to the UCLA00, Touchback. arts at 10:33	
			(10:31) Shotgun #25 T.Harden rush middle for 6 yards gain to the UCLA31 (#3 K.Perich; #7 A.Gousby).	
			(09:49) Shotgun #4 E.Garbers pass intercepted by #3 K.Perich at UCLA38 QB hurried by #1 J.Howard, End Of Play. The previous play is under automatic review - "Interception". PLAY STANDS. 2 plays, 6 yards, 00:48	
M	inneso	ota driv	ve starts at 09:45	
			(09:44) No Huddle-Shotgun #16 M.Brosmer pass incomplete deep middle to #9 D.Jackson thrown to UCLA00.	
2-	-10 UC	CLA38	(09:37) No Huddle-Shotgun #1 D.Taylor rush middle for 3 yards gain to the UCLA35 (#44 D.Aupiu; #2 O.Oladejo) PENALTY UCLA UNS: Unsportsmanlike Conduct (#92 S.Taupaki) 15 yards from UCLA35 to UCLA20, 1ST DOWN.	X10
			(09:17) No Huddle #16 M.Brosmer pass complete short left to #1 D.Taylor caught at UCLA23, for 1 yard to the UCLA19 (#20 K.Medrano).	V4.4
			(08:39) No Huddle #16 M.Brosmer pass incomplete short left to #9 D.Jackson thrown to UCLA00 PENALTY UCLA Pass Interference (#9 K.Moore) 15 yards from UCLA19 to UCLA04, 1ST DOWN. NO PLAY. (08:31) No Huddle-Shotgun #1 D.Taylor rush left for 3 yards gain to the UCLA01 (#10 A.Kaho).	X11
2.	-G 110		(07:59) No Huddle #1 D.Taylor rush left for 1 yard loss to the UCLA02 (#49 C.Schwesinger).	
3.	-G UC		(07:20) No Huddle-Shotgun #1 D.Taylor rush middle for 2 yards gain to the UCLA00 TOUCHDOWN, clock 07:16.	
Ũ	Ŭ	CLA03	#99 D.Kesich kick attempt good (H: #96 M.Crawford, LS: #80 A.Soukup).	
			Minnesota 14, UCLA 10.	
			6 plays, 38 yards, 02:29	<u> </u>
U	CLA di	rive sta	PENALTY UCLA UNR: Unnecessary Roughness (#11 R.Henderson) 15 yards from MINN35 to MINN50. NO PLAY. (07:16) #99 D.Kesich kickoff 50 yards to the UCLA00, Touchback. arts at 07:16	
			(07:15) Shotgun #0 J.Berger rush middle for 1 yard loss to the UCLA24 (#0 A.Smith).	
2-	-11 UC	CLA24	(06:36) Shotgun #0 J.Berger rush middle for 4 yards gain to the UCLA28 (#92 D.Striggow).	
3-	-7 UC	CLA28	(05:46) Shotgun #4 E.Garbers pass complete short left to #2 T.Mokiao-Atimalala caught at UCLA36, for 8 yards to the UCLA36 (#7 A.Gousby), 1ST DOWN.	P12
			(05:17) Shotgun #0 J.Berger rush left for 0 yards to the UCLA36 (#91 D.Eastern). (04:39) Shotgun #4 E.Garbers pass complete short middle to #88 M.Matavao caught at UCLA45, for 9 yards to the UCLA45 (#7 A.Gousby).	
#	7 A.Go	usby in	jured on the play.	
	-1 UC	CLA45	(04:10) Shotgun #0 J.Berger rush middle for 4 yards gain to the UCLA49 (#9 D.Williams; #20 J.Henderson), 1ST DOWN.	R13
			(03:40) Shotgun #0 J.Berger rush left for 7 yards gain to the MINN44 (#92 D.Striggow).	
2.			(03:02) Shotgun #0 J.Berger rush middle for 1 yard gain to the MINN43 (#92 D.Striggow).	
			(02:19) Shotgun #4 E.Garbers sacked for loss of 5 yards to the MINN48 (#17 J.Joyner). (01:34) #91 B.Richter punt 34 yards to the MINN14, TURNOVER ON DOWNS.	
	•		9 plays, 27 yards, 05:51	
			/e starts at 01:25	
			(01:24) No Huddle-Shotgun #16 M.Brosmer pass complete short left to #9 D.Jackson caught at MINN26, for 12 yards to the MINN26 (#9 K.Moore), 1ST DOWN.	P12
#/ 1·	-10 MI	INN26	<i>ijured on the play.</i> (00:42) No Huddle-Shotgun #16 M.Brosmer pass incomplete short right thrown to MINN45 QB hurried by #49	

M.Brosmer p ass incomplete short right thrown to MINN45 QB hurried by #49

1-10 MINN26 (00.42) No Fladdle Grouper and C. Schwesinger.
2-10 MINN26 (00:32) No Huddle #16 M.Brosmer pass complete short left to #1 D.Taylor caught at MINN22, for 12 yards to the MINN38 P13 (#10 A.Kaho), 1ST DOWN.

		Time		1st D	owns		Conve	ersions			
Summary	Score	Poss	R	Р	Х	т	3rd	4td	Rushing	Passing	Penalties
Minnesota	14	06:35	0	4	3	7	2-2	0-0	6-15	6-8-0-48	0-0

POWERED BY genius sports



UCLA

0	08:25	1	1	0	2	2-4	0-0	9-9	3-5-1-20	Ę





							MI					UCLA	1	
Score							1	4				0		
FIRST DOWNS							7	,				2		
RUSHES-YARDS (NI	ET)						6-	15				9-9		
PASSING YDS (NET)						4	В				20		
Passes Cmp-Att-Int							6-8	8-0				3-5-1		
TOTAL OFFENSE P	LAYS-YAR	DS					14-	63				14-29)	
Fumble Returns-Yard	s						0-	0				0-0		
Punt Returns-Yards							0-	0				0-0		
Kickoff Returns-Yard	s						0-	0				1-21		
Interception Returns-	Yards						1.	0				0-0		
Punts (Number-Avg)							0-0	0.0				2-36.0)	
Fumbles-Lost							0-	0				1-0		
Penalties-Yards							0-	0				5-70		
Possession Time							06:	35				08:25	5	
Third-Down Conversion	ons						2 0	f 2				2 of 4	Ļ	
Fourth-Down Convers	sions						0 c	f 0				0 of 0)	
Red-Zone Scores-Cha	ances						2-	2				0-0		
	M	INNE	SOTA						UCI	A				
Rushing	No.	Gain	Loss	Net T	D Lç	Avg	Rushing	No.	Gain	Loss	Net	TD	Lg	Av
Darius Taylor	6	16	1	15	1 7	2.5	Jalen Berger	6	16	1	15	0	7	2.
							T.J. Harden	1	6	0	6	0	6	6.0
							Ethan Garbers	2	0	12	-12	0	0	-6.
Passing	C-A-I	Y	ds T			Sack	Passing	0.41	-			1.000		Cook
					ong	Jack	raconig	C-A-I	Ŷ	′ds T	D	Long	I	Sack
Max Brosmer	6-8-0	4	48 1		12	0	Ethan Garbers	3-5-1			р О	9		2
	6-8-0 TAR	ے No.			-						0	9	I TD	2
Receiving			48 1		12	0	Ethan Garbers	3-5-1	:	20 (0	9 C		2
Receiving Daniel Jackson	TAR	No.	48 1 Yards	YAC	12 TD	0 Long	Ethan Garbers Receiving	3-5-1 TAR	No.	20 (Yards	0 YA	9 C	TD	2 Long
Max Brosmer Receiving Daniel Jackson Darius Taylor Elijah Spencer	TAR 3	No.	48 1 Yards 21	YAC 12	12 TD 0	0 Long 12	Ethan Garbers Receiving Titus Mokiao-Atimalala	3-5-1 TAR 2	No. 2	20 (Yards 11	0 YA 5	9 C	TD 0	2 Long 8
Receiving Daniel Jackson Darius Taylor Elijah Spencer	TAR 3 2	No. 2 2	48 1 Yards 21 13	YAC 12 20	12 TD 0 0	0 Long 12 12	Ethan Garbers Receiving Titus Mokiao-Atimalala Moliki Matavao	3-5-1 TAR 2 2	No. 2 1	20 (Yards 11 9	0 YA 5 0	9 C	TD 0 0	2 Long 8 9
Receiving Daniel Jackson Darius Taylor Elijah Spencer Jameson Geers	TAR 3 2 1	No. 2 2 1	48 1 Yards 21 13 12	YAC 12 20 5	12 TD 0 0 1	0 Long 12 12 12 12 2	Ethan Garbers Receiving Titus Mokiao-Atimalala Moliki Matavao	3-5-1 TAR 2 2	No. 2 1	20 (Yards 11 9	0 YA 5 0	9 C	TD 0 0	Long 8 9
Receiving Daniel Jackson Darius Taylor Elijah Spencer Jameson Geers	TAR 3 2 1 1	No. 2 2 1 1	48 1 Yards 21 13 12 2	YAC 12 20 5 4	12 TD 0 0 1 0	0 Long 12 12 12 12 2	Ethan Garbers Receiving Titus Mokiao-Atimalala Moliki Matavao J.Michael Sturdivant Punting	3-5-1 TAR 2 2 1	No. 2 1 0	20 (Yards 11 9 0	0 YA 5 0 0	9 C ·	TD 0 0 0	2 Long 9 0
Receiving Daniel Jackson Darius Taylor	TAR 3 2 1 1	No. 2 2 1 1	48 1 Yards 21 13 12 2	YAC 12 20 5 4	12 TD 0 1 0 In20	0 Long 12 12 12 2 2 TB	Ethan Garbers Receiving Titus Mokiao-Atimalala Moliki Matavao J.Michael Sturdivant	3-5-1 TAR 2 2 1 No.	No. 2 1 0 Yds	20 0 Yards 11 9 0 Avg	0 YA 5 0 0 0 Lon 38	9 C ·	TD 0 0 0 In20 1	2 Long 9 0 TE
Receiving Daniel Jackson Darius Taylor Elijah Spencer Jameson Geers Punting	TAR 3 2 1 1 No.	No. 2 2 1 1	48 1 Yards 21 13 12 2 2 Avg	YAC 12 20 5 4 Long	12 TD 0 1 0 In20	0 Long 12 12 12 2 2 TB	Ethan Garbers Receiving Titus Mokiao-Atimalala Moliki Matavao J.Michael Sturdivant Punting Brody Richter	3-5-1 TAR 2 2 1 No. 2	No. 2 1 0 Yds	20 0 Yards 11 9 0 Avg 36.0	0 YA 5 0 0 0 Lon 38 T	9 C ·	TD 0 0 0 1 1 L	2 Long 9 0
Receiving Daniel Jackson Darius Taylor Elijah Spencer Jameson Geers Punting Punt Returns	TAR 3 2 1 No.	No. 2 2 1 1	48 1 Yards 21 13 12 2 Avg Yards	YAC 12 20 5 4 Long	12 TD 0 1 0 In20	0 Long 12 12 12 2 2 TB	Ethan Garbers Receiving Titus Mokiao-Atimalala Moliki Matavao J.Michael Sturdivant Punting Brody Richter Punt Returns Kick Returns	3-5-1 TAR 2 2 1 No. 2 No.	No. 2 1 0 Yds	20 0 Yards 11 9 0 Avg 36.0 Yards	0 YA 5 0 0 0 Lon 38 T T	9 C ··· g	TD 0 0 0 1 1 Lu Lu	2 Long 9 0 TE 0 ong
Receiving Daniel Jackson Darius Taylor Elijah Spencer Jameson Geers Punting Punt Returns Kick Returns	TAR 3 2 1 No.	No. 2 1 1 Yds	48 1 Yards 21 13 12 2 Avg Yards	YAC 12 20 5 4 Long	12 TD 0 0 1 0 In20	0 Long 12 12 12 2 2 TB	Ethan Garbers Receiving Titus Mokiao-Atimalala Moliki Matavao J.Michael Sturdivant Punting Brody Richter Punt Returns	3-5-1 TAR 2 2 1 No. 2 No. No.	No. 2 1 0 Yds 72	20 0 Yards 11 9 0 Avg 36.0 Yards Yards	0 YA 5 0 0 0 Lon 38 T (9 C 7 g	TD 0 0 0 1 1 Lu Lu	2 Long 9 0 TE 0 ong ong
Receiving Daniel Jackson Darius Taylor Elijah Spencer Jameson Geers Punting Punt Returns Kick Returns Tackles	TAR 3 2 1 No. No.	No. 2 1 1 Yds	48 1 Yards 21 13 12 2 Avg Yards Yards	YAC 12 20 5 4 Long TD	12 TD 0 0 1 0 In20	0 Long 12 12 12 2 TB Long	Ethan Garbers Ethan Garbers Receiving Titus Mokiao-Atimalala Moliki Matavao J.Michael Sturdivant Punting Brody Richter Punt Returns Kick Returns Keegan Jones	3-5-1 TAR 2 2 1 No. 2 No. No. 1	No. 2 1 0 Yds 72	20 0 Yards 11 9 0 Avg 36.0 Yards Yards 21	0 YA 5 0 0 0 Lon 38 T T ((S	9 C 7 D D 0	TD 0 0 0 1 1 Lu Lu	2 Long 9 0 TE 0 ong 21
Receiving Daniel Jackson Darius Taylor Elijah Spencer Jameson Geers Punting Punt Returns Kick Returns Tackles Aidan Gousby	TAR 3 2 1 No. No. UA-A	No. 2 1 1 Yds	48 1 Yards 21 13 12 2 Avg Yards Yards Total	YAC 12 20 5 4 Long TD TD	TD 0 0 1 0 1 0 1 0 0 0 0 0 0 0	0 Long 12 12 12 2 TB Long Long	Ethan Garbers Receiving Titus Mokiao-Atimalala Moliki Matavao J.Michael Sturdivant Punting Brody Richter Punt Returns Kick Returns Keegan Jones Tackles	3-5-1 TAR 2 2 1 No. 2 No. 2 No. 1 UA-A	No. 2 1 0 Yds 72	20 0 Yards 11 9 0 Avg 36.0 Yards Yards 21 Total	0 YA 5 0 0 0 Lon 38 T ((S	9 C · · · · · · · · · · · · · · · · · · ·	TD 0 0 0 1 1 Lu Lu	2 Long 9 0 TE 0 ong 21 TFL
Receiving Daniel Jackson Darius Taylor Elijah Spencer Jameson Geers Punting Punt Returns Kick Returns Tackles Aidan Gousby Danny Striggow	TAR 3 2 1 No. No. No. UA-A 2-1	No. 2 1 1 Yds	48 1 Yards 21 13 12 2 Avg Yards Yards Yards Total 3	YAC 12 20 5 4 Long TD TD Sac	TD 0 0 1 0 1 0 1 0 0 0 0 0 0	0 Long 12 12 12 2 TB Long Long TFL 0.0	Ethan Garbers Receiving Titus Mokiao-Atimalala Moliki Matavao J.Michael Sturdivant Punting Brody Richter Punt Returns Kick Returns Keegan Jones Tackles Kain Medrano	3-5-1 TAR 2 2 1 No. 2 No. 2 No. 1 UA-4 3-0	No. 2 1 0 Yds 72	20 0 Yards 11 9 0 Avg 36.0 Yards Yards 21 Total 3	0 YA 5 0 0 0 Lon 38 T T ((S	9 C C D D 0 sacks 0.0	TD 0 0 0 1 1 Lu Lu	2 Lon 9 0 TI 0 0 0 0 0 0 0 1 TFL 0.0
Receiving Daniel Jackson Darius Taylor Elijah Spencer Jameson Geers Punting Punt Returns Kick Returns Tackles Aidan Gousby Danny Striggow Jack Henderson	TAR 3 2 1 No. No. No. UA-A 2-1 3-0	No. 2 1 1 Yds	48 1 Yards 21 13 12 2 Avg Yards Yards Yards 3 3	YAC 12 20 5 4 Long TD TD Sac 0.	TD 0 0 1 0 In20 ks 0 0 0	0 Long 12 12 12 2 TB Long Long TFL 0.0 0.0	Ethan Garbers Receiving Titus Mokiao-Atimalala Moliki Matavao J.Michael Sturdivant Punting Brody Richter Punt Returns Kick Returns Keegan Jones Tackles Kain Medrano Ale Kaho	3-5-1 TAR 2 2 1 No. 2 No. 2 No. 1 UA-A 3-0 2-0	No. 2 1 0 Yds 72	20 (Yards 11 9 0 Avg 36.0 Yards Yards 21 Total 3 2	0 YA 5 0 0 0 Lon 38 T (S	9 C D D 3 acks 0.0 0.0	TD 0 0 0 1 1 Lu Lu	2 Long 8 9 0 TE 00 0 0 0 0 0 0 1 21 TFL 0.0 0.0
Receiving Daniel Jackson Darius Taylor Elijah Spencer Jameson Geers Punting Punt Returns Kick Returns Tackles Aidan Gousby Danny Striggow Jack Henderson Anthony Smith	TAR 3 2 1 No. No. VA-A 2-1 3-0 1-1 1-0	No. 2 1 1 Yds	48 1 Yards 21 13 12 2 Avg Yards Yards Total 3 3 2	YAC 12 20 5 4 Long TD TD Sac 0. 0.	TD 0 0 1 0 In20 ks 0 0 0	0 Long 12 12 12 12 TB Long Long TFL 0.0 0.0 1.0	Ethan Garbers Receiving Titus Mokiao-Atimalala Moliki Matavao J.Michael Sturdivant Punting Brody Richter Punt Returns Kick Returns Keegan Jones Tackles Kain Medrano Ale Kaho Carson Schwesinger	3-5-1 TAR 2 2 1 No. 2 No. 1 UA-4 3-0 2-0 2-0 2-0	No. 2 1 0 Yds 72	20 0 Yards 11 9 0 Avg 36.0 Yards Yards 21 Total 3 2 2 2	0 YA 5 0 0 0 Lon 38 T (S	9 9 0 0 0 0 0 0 0 0 0 0 0 0 0 0 0 0 0 0	TD 0 0 0 1 1 Lu Lu	2 Long 8 9 0 TE 0 0 0 0 0 0 0 0 0 0 0 0 0
Receiving Daniel Jackson Darius Taylor Elijah Spencer Jameson Geers Punting Punt Returns Kick Returns Tackles Aidan Gousby Danny Striggow Jack Henderson Anthony Smith Qtr Time Scoring	TAR 3 2 1 No. No. VA-A 2-1 3-0 1-1 1-0	No. 2 1 1 Yds	48 1 Yards 21 13 12 2 Avg Yards Yards Total 3 3 2 1	YAC 12 20 5 4 Long TD TD TD Sac 0. 0. 0. 1. 0.	TD 0 0 1 0 In20 Sks 0 0 0 0	0 Long 12 12 2 TB Long TFL 0.0 0.0 1.0 1.0	Ethan Garbers Receiving Titus Mokiao-Atimalala Moliki Matavao J.Michael Sturdivant Punting Brody Richter Punt Returns Kick Returns Keegan Jones Tackles Kain Medrano Ale Kaho Carson Schwesinger	3-5-1 TAR 2 2 1 No. 2 No. 1 UA-4 3-0 2-0 2-0 2-0	No. 2 1 0 Yds 72	20 0 Yards 11 9 0 Avg 36.0 Yards Yards 21 Total 3 2 2 2	0 YA 5 0 0 0 Lon 38 T (S	9 9 0 0 0 0 0 0 0 0 0 0 0 0 0 0 0 0 0 0	TD 0 0 0 1 1 Lu Lu	2 Long 8 9 0 0 0 0 0 0 0 0 0 0 0 0 0



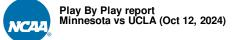


4th Quarter

		4th Quarter	
2-8	MINN40	 (14:59) No Huddle-Shotgun #24 M.Major rush right for 2 yards gain to the MINN40 (#49 C.Schwesinger). (14:16) No Huddle-Shotgun #16 M.Brosmer sacked for loss of 9 yards to the MINN31 (#49 C.Schwesinger). (13:30) No Huddle-Shotgun #16 M.Brosmer pass complete short right to #9 D.Jackson caught at MINN41, for 10 yards to 	
4-7	MINN41	the MINN41 (#20 K.Medrano), out of bounds. (12:52) #96 M.Crawford punt 41 yards to the UCLA18 fair catch by #17 L.Loya at UCLA18 PENALTY UCLA Offside (#21 E.Staples) 5 yards from MINN41 to MINN46. NO PLAY.	
4-2	MINN46	(12:44) #96 M.Crawford punt 43 yards to the UCLA11 fair catch by #17 L.Loya at UCLA11. 6 plays, 32 yards, 03:47	
UCL	A drive st	arts at 12:38	
1-10	UCLA21	 (12:35) Shotgun #4 E.Garbers rush middle for 10 yards gain to the UCLA21 (#5 J.Walley), 1ST DOWN. (12:00) Shotgun #25 T.Harden rush middle for 0 yards to the UCLA21 (#91 D.Eastern). (11:15) Shotgun #4 E.Garbers pass complete short left to #25 T.Harden caught at UCLA17, for 7 yards to the UCLA28 	R14
3-3	UCLA28	(#12 D.Green). (10:34) Shotgun #4 E.Garbers pass complete short left to #7 J.Sturdivant caught at UCLA32, for 4 yards to the UCLA32 (#2 E.Robinson), 1ST DOWN.	P15
		(09:48) Shotgun #22 K.Jones rush middle for 1 yard gain to the UCLA33 (#12 D.Green). (09:06) Shotgun #4 E.Garbers pass complete short right to #17 L.Loya caught at UCLA41, for 9 yards to the UCLA42, End Of Play, 1ST DOWN.	P16
		(08:26) Shotgun #0 J.Berger rush middle for 2 yards gain to the UCLA44 (#3 K.Perich; #92 D.Striggow). (07:47) Shotgun #4 E.Garbers pass complete short middle to #7 J.Sturdivant caught at MINN44, for 14 yards to the	P17
1-10	MINN42	MINN42 (#45 C.Lindenberg; #12 D.Green), 1ST DOWN. (07:01) #4 E.Garbers pass complete deep right to #7 J.Sturdivant caught at MINN01, for 42 yards to the MINN00 TOUCHDOWN, clock 06:54, 1ST DOWN.	P18
	MINN03	#94 M.Bhaghani kick attempt good (H: #45 C.Barry, LS: #50 S.Abdul-Wahab) PENALTY MINN Offside declined.	
		Minnesota 14, UCLA 17.	
		<i>9 plays, 89 yards, 05:44</i> PENALTY MINN Sideline Inteference 5 yards from UCLA35 to UCLA40. NO PLAY. (06:54) #94 M.Bhaghani kickoff 60 yards to the MINN00, Touchback.	
Minn	esota dri	ve starts at 06:54	
		(06:53) No Huddle #16 M.Brosmer pass complete short middle to #86 J.Geers caught at MINN25, for 10 yards to the MINN35 (#49 C.Schwesinger), 1ST DOWN.	P14
		(06:13) Shotgun #1 D.Taylor rush right for 2 yards gain to the MINN37 (#2 O.Oladejo).	
2-8 3-3		(05:34) Shotgun #16 M.Brosmer rush right for 5 yards gain to the MINN42 (#9 K.Moore), out of bounds. (04:50) Shotgun #16 M.Brosmer pass complete short right to #9 D.Jackson caught at MINN48, for 7 yards to the MINN49	P15
0-0	IVIII NI NHZ	(#4 B.Addison), out of bounds, 1ST DOWN.	115
		(04:26) No Huddle-Shotgun #16 M.Brosmer pass incomplete short right to #9 D.Jackson thrown to UCLA42. The previous play is under automatic review - "Incomplete pass". PLAY STANDS.	
		(04:20) No Huddle-Shotgun #16 M.Brosmer pass complete short right to #24 M.Major caught at MINN47, for 0 yards to the MINN49 (#9 K.Moore).	
3-10 4-6		(03:37) No Huddle-Shotgun #16 M.Brosmer pass complete short left to #0 L.Brockington caught at UCLA47, for 4 yards to the UCLA47 (#49 C.Schwesinger). (02:53) #96 M.Crawford punt 44 yards to the UCLA03, TURNOVER ON DOWNS.	
40	OOLAH	7 plays, 28 yards, 04:10	
UCL	A drive st	arts at 02:44	
1-10	UCLA03	(02:43) Shotgun #25 T.Harden rush middle for 3 yards gain to the UCLA06 (#5 J.Walley). (02:40) Timeout by MIN.	
2-7		 (02:39) Shotgun #25 T.Harden rush middle for 0 yards to the UCLA06 (#91 D.Eastern). (02:37) Timeout by MIN. (02:31) Shotgun #4 E.Garbers pass complete short left to #88 M.Matavao caught at UCLA08, for 6 yards to the UCLA12 	
3-7	UCLAUO	(#20 J.Henderson). (#20 J.Henderson). (02:29) Timeout by MIN.	
4-1		(02:26) #91 B.Richter punt 52 yards to the MINN36 #3 K.Perich return 3 yards to the MINN39 (#22 C.Stewart). 3 plays, 9 yards, 00:24	
		ve starts at 02:20	B / -
		(02:16) No Huddle-Shotgun #16 M.Brosmer pass complete short left to #86 J.Geers caught at UCLA48, for 13 yards to the UCLA48 (#6 J.Davies), 1ST DOWN.	
		(01:58) Shotgun #16 M.Brosmer pass complete deep left to #9 D.Jackson caught at UCLA25, for 27 yards to the UCLA21 (#11 R.Henderson), out of bounds, 1ST DOWN. (01:50) Shotgun #16 M.Brosmer pass complete short right to #11 E.Spencer caught at UCLA13, for 8 yards to the	P17
2-2		UCLA13, End Of Play. (01:13) Shotgun #16 M.Brosmer pass incomplete short right thrown to UCLA05 QB hurried by #20 K.Medrano.	
3-2	UCLA13	(01:07) #16 M.Brosmer pass complete short right to #0 L.Brockington caught at UCLA19, for 4 yards to the UCLA09 (#2 O.Oladejo; #10 A.Kaho), 1ST DOWN.	P18
1-G		(00:48) #1 D.Taylor rush right for 0 yards to the UCLA09 (#49 C.Schwesinger) PENALTY UCLA Delay Of Game (#92 S.Taupaki) 5 yards from UCLA09 to UCLA04.	
2-G		(00:34) Shotgun #16 M.Brosmer pass incomplete short right to #9 D.Jackson thrown to UCLA00. (00:32) Timeout by UCL.	
3-G		(00:31) Shotgun #16 M.Brosmer pass complete short left to #1 D.Taylor caught at UCLA03, for 4 yards to the UCLA00 TOUCHDOWN, clock 00:27.	
	UGLA03	#99 D.Kesich kick attempt good (H: #96 M.Crawford, LS: #80 A.Soukup). Minnesota 21, UCLA 17. 8 plays, 61 yards, 01:53	
		(00:27) #99 D.Kesich kickoff 65 yards to the UCLA00, Touchback.	

(00:27) #99 D.Kesich kickoff 65 yards to the UCLA00, Touchback. UCLA drive starts at 00:27





1-10	UCLA25	(00:21) Shotgun #4 E.Garbers rush middle for 1 yard gain to the UCLA26, End Of Play PENALTY UCLA Illegal Forward
		Pass (#4 E.Garbers) 5 yards from UCLA26 to UCLA21. The previous play is under automatic review - "Illegal forward
		pass". PLAY OVERTURNED. (Original Play: (00:21) Shotgun #4 E.Garbers pass incomplete deep right to #17 L.Loya
		thrown to UCLA45).
		(00:23) Timeout by UCL.
2-14	LICI A21	(00:22) Shotgun #4 E Garbers pass incomplete short middle to #17 L Lova thrown to LICLA34

2-14 UCLA21 (00:22) Shotgun #4 E.Garbers pass incomplete short middle to #17 L.Loya thrown to UCLA34.
 3-14 UCLA21 (00:16) Shotgun #4 E.Garbers pass complete short left to #7 J.Sturdivant caught at UCLA31, for 13 yards to the UCLA34 (#2 E.Robinson), out of bounds.

¹⁻¹⁰ MINN49 (00:00) Shotgun #4 E.Garbers pass intercepted by #3 K.Perich at MINN00 #3 K.Perich return 2 yards to the MINN02, End Of Play.

5 plays,	26 yards,	00:27
----------	-----------	-------

		Time		1st Downs			Conve	rsions			
Summary	Score	Poss	R	Р	Х	Т	3rd	4td	Rushing	Passing	Penalties
Minnesota	7	08:25	0	5	0	5	3-5	0-0	5-0	10-13-0-87	1-5
UCLA	7	06:35	1	5	0	6	1-3	1-1	7-17	8-10-1-112	3-15



 ⁴⁻¹ UCLA34 (00:10) Shotgun #4 E.Garbers pass complete short middle to #17 L.Loya caught at UCLA40, for 17 yards to the MINN49, P19 End Of Play, 1ST DOWN. (00:08) Timeout by UCL.



FOURTH QUARTER								Μ	INN				UCL	4	
Score									7				7		
FIRST DOWNS									5				6		
RUSHES-YARDS (NE	Γ)							!	5-0				7-17	,	
PASSING YDS (NET)									87				112		
Passes Cmp-Att-Int								10	-13-0				8-10-	1	
TOTAL OFFENSE PL	AYS-YAI	RDS						18	3-87				17-12	9	
Fumble Returns-Yards									0-0				0-0		
Punt Returns-Yards									1-3				0-0		
Kickoff Returns-Yards								(0-0				0-0		
Interception Returns-Y	ards								1-2				0-0		
Punts (Number-Avg)								2-	43.5				1-52.	0	
Fumbles-Lost								(0-0				0-0		
Penalties-Yards									1-5				3-15		
Possession Time								0	3:25				06:3	5	
Third-Down Conversion	IS							3	of 5				1 of 3	3	
Fourth-Down Conversion	ons							0	of 0				1 of	1	
Red-Zone Scores-Char	nces								1-1				0-0		
	Μ	INNE	SOTA							UC	LA				
Rushing	No.	Gain	Loss	Net	TD	Lg	Avg	Rushing	No.	Gain	Loss	Net	TD	Lg	Avg
Darius Taylor	2	2	0	2	0	2	1.0	Ethan Garbers	2	11	0	11	0	10	5.5
Marcus Major	1	2	0	2	0	2	2.0	T.J. Harden	3	3	0	3	0	3	1.0
Max Brosmer	2	5	9	-4	0	5	-2.0	Jalen Berger	1	2	0	2	0	2	2.0
								Keegan Jones	1	1	0	1	0	1	1.0
Passing	C-A-I		Yds	TD	Long	ng	Sack	Passing	C-A-	-1	Yds	TD	Lon	g	Sack
Max Brosmer	10-13	10-13-0		7 1 2		7	1	Ethan Garbers	rs 8-10-1		112	1 42			0
Receiving	TAR	No.	Yards	YA	C	TD	Long	Receiving	TAR	No.	Yards	Y	AC	TD	Long
Daniel Jackson	5	3	44	5	,	0	27	J.Michael Sturdivant	4	4	73	6	6	1	42
Jameson Geers	2	2	23	10 (0	13	Logan Loya	3	2	26	26 12		0 1	
Lemeke Brockington	2	2	8	10 0		0	4	T.J. Harden	1	1	7	1	1	0	7
Elijah Spencer	1	1	8	C)	0	8	Moliki Matavao	1	1	6	4	1	0	6
Punting	No.	Yds	Avg	Lor	ıg	In20	TB	Punting	No.	Yds	Avg	Loi	ng	In20	тв
Mark Crawford	2	87	43.5	44	ŀ	2	0	Brody Richter	1	52	52.0	52	2	0	0
Punt Returns	No.		Yards	s TD		Long		Punt Returns	No.		Yards		TD	L	.ong
Koi Perich	1		3		0		3								
Kick Returns	No.		Yards	-	ΓD	L	.ong	Kick Returns	No.		Yards		TD	L	.ong
Tackles	UA-	4	Total	ę	Sacks		TFL	Tackles	UA-A		Total	Sack		ks TFL	
Darius Green	2-1		3		0.0		0.0	Carson Schwesinger	5-0		5	1.0) 1.0	
Deven Eastern	2-0		2		0.0		0.0	Kaylin Moore	2-0		2	0.0			
Ethan Robinson	on 2-0 2 0.0		0.0	0.0		Oluwafemi Oladejo	1-1		2	0.0		0 0.0			
Justin Walley	2-0		2		0.0		0.0	Ale Kaho	0-1 1			0.0 0.0			0.0
Qtr Time Scoring F	lay														V-H
								aghani kick), 9-89, 05:44							0-7

