

## SCORE BY QUARTERS

Team	1st	2nd	3rd	4th	Total
Toledo	0	7	3	3	13
NIU	3	3	0	0	6

## SCORING SUMMARY

Qtr	Time	Scoring Play	V-H
1st	11:43	NIU - #92 K.Woodill 36 yd FG, 9-56, 03:17	0-3
2nd	08:08	TOL - #1 J.Newton 52 yd pass from #6 J.Richter (#45 D.Cunanan kick), 2-61, 00:40	7-3
2nd	00:00	NIU - #92 K.Woodill 37 yd FG, 9-60, 01:16	7-6
3rd	02:22	TOL - #45 D.Cunanan 22 yd FG, 12-88, 04:39	10-6
4th	11:12	TOL - #45 D.Cunanan 27 yd FG, 10-56, 03:58	13-6

## TIME DETAILS

Kickoff time: 02:32 PM End of Game: 05:57 PM Total elapsed: 03:25

#### OFFICIALS

Referee: Rich Edwards Umpire: Corey Williams Linesman: Matthew Banks Line judge: Samuel Mattaway Back judge: Damon Wilcox Field judge: Jim Wojcikiewicz Side judge: Jared Flesch Center judge: Chris La Mange Replay Official: Scott Bova

WEATHER

Weather: Sunny 72 F Wind: North 9 mph





# FULL GAME

# TOLEDO

RUSHING	No.	Gain	Loss	Net	TD	Lg	Avg
Connor Walendzak	19	79	1	78	0	28	4.1
Sevaughn Clark	11	49	1	48	0	10	4.4
John Alan Richter	6	15	7	8	0	7	1.3
TEAM	1	0	1	-1	0	0	-1.0
Totals:	37	143	10	133	0	28	3.6

PASSING			C-A	-1	Yds	TD	L	ong	Sack
John Alan Richter			15-2	8-0	152	1		52	2
	Tot	als:	15-2	8-0	152	1		52	2
RECEIVING			TAR	No.	Yard	s Y	AC	TD	Long
Junior Vandeross III			12	7	64	2	27	0	15
Jerjuan Newton			7	3	64	2	27	1	52
Jaden Dottin			2	2	17	1	2	0	12
Anthony Torres			1	1	4		0	0	4
Connor Walendzak			1	1	2		4	0	2
Sevaughn Clark			1	1	1		2	0	1
Eric Holley			2	0	0		0	0	0
Connor Jones			1	0	0		0	0	0
Larry Stephens			1	0	0		0	0	0
	Tot	als:	28	15	152	: 7	2	1	52
PUNTING			No.	Yds	Avg	Lo	ng	In20	) ТВ
Emilio Duran			8	329	41.1	4	9	3	0
	Tot	als:	8	329	41.1	4	9	3	0
RETURNS		Pun	t		Kicko	ff		Inter	cept
	No	Yds	s Lg	No	Yds	Lg	N	o Yo	is Lg
Jerjuan Newton	0	0	0	1	19	19	0	0	) 0
Zy'marion Lang	0	0	0	1	16	16	0	0	0 0
Totals:	0	0	0	2	35	19	0	0	) 0
FIELD GOALS			Qtr	1	ime	Di	st	R	esult
Dylan Cunanan			3rd	0	2:22	2	2	G	OOD
Dylan Cunanan			4th	1	1:12	2	7	G	OOD

KICKOFFS	No.	Yard	s .	Avg	тв	OB
Michael Denning	4	251		62.8	2	0
ALL-PURPOSE	Rush	Rcv	KR	PR	IR	Total
Jerjuan Newton	0	64	19	0	0	83
Connor Walendzak	78	2	0	0	0	80
Junior Vandeross III	0	64	0	0	0	64
Sevaughn Clark	48	1	0	0	0	49
FUMBLES						

FUMBLES Toledo - None

NIU - Grayson Barnes 1-0

NIU

RUSHING			No.	Ga	ain	Loss	Ne	ət	TD	Lç	j A	vg
Gavin Williams			16	8	34	6	7	8	0	14	4	1.9
Antario Brown			13	5	56	3	5	3	0	18	3 4	1.1
Josh Holst			14	5	50	2	4	8	0	15	5 3	3.4
Brock Lampe			2	:	3	0	З	3	0	3	1	1.5
Grayson Barnes			1	(	0	1	-1	1	0	0	-	1.0
	Tota	ls:	46	19	93	12	18	31	0	18	3 3	3.9
PASSING			С	-A-	1	Yds	Т	D	Lo	ng	Sa	ck
Josh Holst			22	-46	-0	210	0	)	3	0	1	
	Tot	als:	22	-46	-0	210	0	)	3	0	1	
RECEIVING			TA	R	No.	Yard	s	YA	С	TD	Lo	ng
Cam Thompson			9		5	80		37	7	0	3	0
Trayvon Rudolph			9		5	45		17	7	0	1	4
Dane Pardridge			12	2	5	36		19	)	0	1	1
Gavin Williams			6		2	17		11		0	1:	2
Jake Appleget			2		1	11		11		0	1	1
Andrew McElroy			2		1	6		0		0	6	6
George Dimopoulos			1		1	6		0		0	6	6
Brock Lampe			1		1	5		0		0	5	5
Grayson Barnes			4		1	4		0		0	4	1
	Tot	als:	46	;	22	210		95	5	0	3	0
PUNTING	Tot	als:	46 No		22 Yds	210 Avg		95 on_		0 In2(	-	0 ГВ
PUNTING Tom Foley	Tot	als:		. '		1 -	L		g	-	) T	-
	Tot Tot		<b>No</b>	. '`	Yds	Avg	L	_on	g	In20	T (	ГВ
	Tot	als: Pu	No 5 5 nt	. '`	Yds 162 162	Avg 32.4 32.4 Kicko	L ff	-on 40 <b>40</b>	g	In20 3 3 nter	) T	ГВ 0 0
Tom Foley RETURNS	Tot No	als: Pu Yd	No 5 5 nt s L	. '`   g	Yds 162 162	Avg 32.4 32.4 Kicko Yds		-on 40 <b>40</b>	g	In20 3 3	) T	ГВ 0 0
Tom Foley RETURNS Dane Pardridge	Tot No	als: Pu Yd	No           5           5           nt           s           2	. '	Yds 162 162 No 0	Avg 32.4 32.4 Kicko Yds 0	ff L	_on 40 40 g	g I No 0	In2( 3 3 nter Yc	) T cept	0 0 0 Lg
Tom Foley RETURNS Dane Pardridge Cam Thompson	<b>Tot</b> <b>No</b> 1 0	als: Pu Yd 2	No 5 5 nt s L 2 (	- `` g 2	Yds 162 162 No 0 2	Avg 32.4 32.4 Kicko Yds 0 56	ff C 3	-on 40 40 9 3	g I No 0	In20 3 3 nter Yd	) 1 cept	<b>B</b> 0 <b>0</b> Lg
Tom Foley RETURNS Dane Pardridge Cam Thompson Totals:	Tot No	als: Pu Yd	No           5           5           nt           2           0           2           0           2           0           2	. ' g 2 ) 2	Yds 162 162 No 0 2 2	Avg 32.4 32.4 Kicko Yds 0 56 56	L ff L 3 3	40 40 9 3 3	g I No 0	In20 3 3 nter Yd 0 0	) T cept ls I	0 0 0 Lg
Tom Foley RETURNS Dane Pardridge Cam Thompson Totals: FIELD GOALS	<b>Tot</b> <b>No</b> 1 0	als: Pu Yd 2	No 5 5 nt 2 ( 2 Qt	. ' g 2 ) 2 ) 2 ) tr	Yds 162 162 No 0 2 2 2 Ti	Avg 32.4 32.4 Kickor Yds 0 56 56 ime	L ff L ( 3 3 D	-on 40 40 9 3 3 3 ist	g I No 0	In20 3 3 nter Yo 0 0 0 Re	) T cept ls l	<b>B</b> 0 <b>0</b> <b>1</b> <b>0</b> 0 0 <b>0</b> <b>0</b>
Tom Foley           RETURNS           Dane Pardridge           Cam Thompson           Totals:           FIELD GOALS           Kanon Woodill	<b>Tot</b> <b>No</b> 1 0	als: Pu Yd 2	No           5           5           nt           2           0           2           0           2           0           1s	. ` g 2 ) 2 2 ) tr st	Yds 162 162 No 0 2 2 2 Ti 1 <sup>-</sup>	Avg 32.4 32.4 Kicko Yds 0 56 56 ime 1:43	L ff L 3 3 3 0	-on 40 40 9 3 3 3 ist 36	g I No 0	In20 3 3 nter Yd 0 0 Re GC	) T cept is i suit	<b>rB</b> 0 <b>0</b> <b>1</b> <b>1</b> <b>0</b> 0 0 0 <b>0</b> <b>0</b>
Tom Foley           RETURNS           Dane Pardridge           Cam Thompson           Totals:           FIELD GOALS           Kanon Woodill	<b>Tot</b> <b>No</b> 1 0	als: Pu Yd 2	No 5 5 nt 2 ( 2 Qt	. ` g 2 ) 2 2 ) tr st	Yds 162 162 162 2 2 7 1 1 0	Avg 32.4 32.4 Kicko Yds 0 56 56 56 1:43 1:36	L ff L 3 3 3 2	-on 40 40 9 3 3 ist 36 47	g I No 0	In2( 3 3 nter Yd 0 0 0 Re GC MIS	ccept	<b>rB</b> 0 <b>0</b> <b>0</b> <b>1</b> <b>0</b> <b>0</b> <b>0</b> <b>0</b> <b>0</b> <b>0</b>
Tom Foley           RETURNS           Dane Pardridge           Cam Thompson           Totals:           FIELD GOALS           Kanon Woodill           Kanon Woodill           Kanon Woodill	<b>Tot</b> <b>No</b> 1 0	als: Pu Yd 2	No           5           s           2           (1)           2           01           2           01           2           01           2           01           2           01           2           01           2	<b>g</b> 2 2 2 2 2 2 3 1 1 1 1 1 1 1 1 1 1 1 1 1	Yds 162 162 162 2 2 7 1 0 0 0 0 0 0	Avg 32.4 32.4 Kicko Yds 0 56 56 1:43 1:36 0:00	L ff L 33 33 2 2	-on 40 40 9 3 3 3 iist 36 47 37	9 1 No 0 0 0	In2C 3 3 Noter Yd 0 0 0 0 0 0 0 0 0 0 0 0 0 0 0 0 0 0	ccept sult	<b>rB</b> 0 <b>0</b> <b>0</b> <b>1</b> <b>1</b> <b>0</b> <b>0</b> <b>0</b> <b>0</b>
Tom Foley           RETURNS           Dane Pardridge           Cam Thompson           Totals:           FIELD GOALS           Kanon Woodill           Kanon Woodill           Kanon Woodill           Kanon Woodill           Kanon Woodill	<b>Tot</b> <b>No</b> 1 0	als: Pu Yd 2	No           5           5           nt           2           ((           2           Qt           1s           2n           1s           2n           1s           2n           No	g 2 2 2 2 2 2 3 1 3 1 3 1 3 1 3 1 3 1 3 1	Yds 162 162 No 0 2 2 Ti 0 <sup>-1</sup> 0 <sup>-1</sup>	Avg 32.4 32.4 Xicko Yds 0 56 56 56 1:43 1:36 0:00 ards	L ff L 3 3 3 2 2 2 3 4	-on 40 40 9 3 3 3 3 3 3 47 36 47 37 ,vg	9 1 No 0 0 0	In2( 3 3 nter Yd 0 0 0 Re GC MIS	cept sult	Image: Provide state
Tom Foley           RETURNS           Dane Pardridge           Cam Thompson           Totals:           FIELD GOALS           Kanon Woodill           Kanon Woodill           Kanon Woodill           Kanon Bullock	<b>Tot</b> <b>No</b> 1 0	als: Pu Yd 2	No           5           5           s           2           ((           2           Qti           1s           2n	<b>g</b> 22 2) 22 5t ad ad 5.	Yds 162 162 0 2 2 7 1 0 0 0 0 7 2 7 1 1 1 1 1 1 1 1 1 1 1 1 1 1 1 1 1	Avg 32.4 32.4 Yds 0 56 56 56 1:43 1:36 0:00 ards 11	L ff L 3 3 3 3 3 3 3 3 3 3 3 3 3 3 3 3 3	-on 40 40 9 9 3 3 3 3 3 3 47 37 47 37 5.5	g I No 0 0	In2( 3 3 nter Yo 0 0 Re GC MIS GC TB 0	ccept sult DOD SEL DOD O	Image: Provide state stat
Tom Foley  RETURNS  Dane Pardridge Cam Thompson Totals: FIELD GOALS Kanon Woodill Kanon Woodill Kanon Woodill Kanon Woodill Kanon Woodill Austin Bullock ALL-PURPOSE	<b>Tot</b> <b>No</b> 1 0	als: Pu Yd 2	No           5           5           s           2           Qtil           1s           2n           Ru	g g 2 0 2 2 2 2 1 2 1 3 1 1 1 1 1 1 1 1 1 1 1 1	Yds 162 162 0 2 2 Ti 0 <sup>-1</sup> 0 <sup>-1</sup> 0 <sup>-1</sup> 0 <sup>-1</sup> 0 <sup>-1</sup> 0 <sup>-1</sup> 0 <sup>-1</sup> 0 <sup>-1</sup>	Avg 32.4 32.4 32.4 Kicko Yds 0 56 56 1:43 1:36 0:00 ards 11 ev Kl		-on 40 40 9 9 3 3 3 3 3 3 47 37 5.5 PF	g I No 0 0	In2( 3 3 nter Yo 0 0 0 Re GC MIS GC TB 0 IR	ceptilis I sult DOD SEL DOD C Tot	Image: Provide state stat
Tom Foley           RETURNS           Dane Pardridge           Cam Thompson           Totals:           FIELD GOALS           Kanon Woodill           Kanon Woodill           Kanon Woodill           Kanon Woodill           Kanon Woodill           Cam Thompson	<b>Tot</b> <b>No</b> 1 0	als: Pu Yd 2	No           5           5           s         L           2           Qt           1s           2n           2n  <	g g 2 ) 2 btr st ad ad st sh	Yds 162 162 162 0 2 2 Ti 0 <sup>-</sup> 00 Ya 1 Rc 8(	Avg           32.4           32.4           32.4           32.4           Kickor           Yds           0           56           ime           1:43           1:36           0:00           inds           11           cv         KI           0         56	L ff L 3 3 3 3 3 3 3 3 3 3 3 3 3 3 3 3 3	-on 40 40 30 33 33 33 34 35 5.5 5.5 PF 0	g I No 0 0	In2( 3 3 nter Yd 0 0 0 Re GC TB 0 IR 0	T           ccept           Is	Image: Particular state       0
Tom Foley           RETURNS           Dane Pardridge           Cam Thompson           Totals:           FIELD GOALS           Kanon Woodill           Kanon Woodill           Kanon Woodill           Kanon Woodill           Kanon Woodill           Cam Thompson           Cam KICKOFFS           Austin Bullock           Cam Thompson           Gavin Williams	<b>Tot</b> <b>No</b> 1 0	als: Pu Yd 2	No           5           5           s           2           ()           2           Qtt           1s           2n           2n <td< td=""><td>g 22 22 22 22 22 22 22 22 22 22 22 22 22</td><td>Yds           162           162           162           0           2           2           11           0<sup>-1</sup>           1<sup>-1</sup>           0<sup>-1</sup>           0<sup>-1</sup></td><td>Avg           32.4           32.4           32.4           32.4           Kickor           Yds           0           56           ime           1:43           1:36           0:00           inds           11           ix           0           56           ime           1:43           1:36           0:00           ids           11           ix           0           56           7</td><td>L ff L 33 33 33 2 3 3 3 3 3 3 3 3 3 3 3 3 3</td><td>-on 40 40 3 3 3 3 3 3 3 47 37 5.5 5 5.5 <b>PF</b> 0 0</td><td>g I No 0 0</td><td>In20 3 3 nter Yo 0 0 Re GC MIS GC TB 0 IR 0 0 0 0 0 0 0 0 0 0 0 0 0</td><td>T           ccept           is           is           suit           sood           oOD           OOD           OOD           is           is      <tr< td=""><td>Image: Particular state       0       &lt;</td></tr<></td></td<>	g 22 22 22 22 22 22 22 22 22 22 22 22 22	Yds           162           162           162           0           2           2           11           0 <sup>-1</sup> 1 <sup>-1</sup> 0 <sup>-1</sup>	Avg           32.4           32.4           32.4           32.4           Kickor           Yds           0           56           ime           1:43           1:36           0:00           inds           11           ix           0           56           ime           1:43           1:36           0:00           ids           11           ix           0           56           7	L ff L 33 33 33 2 3 3 3 3 3 3 3 3 3 3 3 3 3	-on 40 40 3 3 3 3 3 3 3 47 37 5.5 5 5.5 <b>PF</b> 0 0	g I No 0 0	In20 3 3 nter Yo 0 0 Re GC MIS GC TB 0 IR 0 0 0 0 0 0 0 0 0 0 0 0 0	T           ccept           is           is           suit           sood           oOD           OOD           OOD           is           is <tr< td=""><td>Image: Particular state       0       &lt;</td></tr<>	Image: Particular state       0       <
Tom Foley           RETURNS           Dane Pardridge           Cam Thompson           Totals:           FIELD GOALS           Kanon Woodill           Kanon Woodill           Kanon Woodill           Kanon Woodill           Kanon Woodill           Cam Thompson	<b>Tot</b> <b>No</b> 1 0	als: Pu Yd 2	No           5           5           s         L           2           Qt           1s           2n           2n  <	g       g       22       D       22       D       22       D       23       b       ad       b       sh       D       8       3	Yds 162 162 162 0 2 2 Ti 0 <sup>-</sup> 00 Ya 1 Rc 8(	Avg           32.4           32.4           32.4           32.4           Stock           Vds           0           56           56           56           1:43           1:36           0:00           urds           11           cv         KI           0         56           7         0           0         0	L If C 3: 3: 2: 2: 3: 3: 2: 3: 3: 4: 5: 5: 1: 5: 5: 1: 5: 5: 5: 5: 5: 5: 5: 5: 5: 5	-on 40 40 30 33 33 33 34 35 5.5 5.5 PF 0	g I No 0 0	In2( 3 3 nter Yd 0 0 0 Re GC TB 0 IR 0	T           ccept           Is	Image: red with the second





FULL GAME	TOL	NIU
FIRST DOWNS	15	25
Rushing	5	10
Passing	6	12
Penalty	4	3
NET YARDS RUSHING	133	181
Rushing Attempts	37	46
Average Per Rush	3.6	3.9
Rushing Touchdowns	0	0
Yards Gained Rushing	143	193
Yards Lost Rushing	10	12
NET YARDS PASSING	152	210
Completions-Attempts-Int	15-28-0	22-46-0
Average Per Attempt	5.4	4.6
Average Per Completion	10.1	9.5
Passing Touchdowns	1	0
TOTAL OFFENSE YARDS	285	391
Total offense plays	65	92
Average Gain Per Play	4.4	4.2
Fumbles: Number-Lost	0-0	1-0
Penalties: Number-Yards	5-58	7-75
PUNTS-YARDS	8-329	5-162
Average Yards Per Punt	41.1	32.4
Net Yards Per Punt	40.9	32.4
Inside 20	3	3
50+ Yards	0	0
Touchbacks	0	0
Fair catch	6	4
KICKOFF-YARDS	4-251	2-111
Average Yards Per Kickoff	62.8	55.5
Net Yards Per Kickoff	36.2	38
Touchbacks	2	0
Fair Catch Yards	0	0
Punt returns: Number-Yards-TD	0-0-0	1-2-0
Average Per Return	0.0	2.0
Kickoff returns: Number-Yds-TD	2-35-0	2-56-0
Average Per Return	17.5	28.0
Interceptions: Number-Yds-TD	0-0-0	0-0-0
Fumble Returns: Number-Yds-TD	0-0-0	0-0-0
Miscellaneous Yards	0	0
Possession Time	23:46	36:14
1st Quarter	07:03	07:57
2nd Quarter	02:11	12:49
3rd Quarter	06:58	08:02
4th Quarter	07:34	07:26
Third-Down Conversions	2-15	4-19
Fourth-Down Conversions	0-2	2-8
Red-Zone Scores-Chances	2-4	2-2
Touchdowns	0	0
Field goals	2	2
Sacks By: Number-Yards	1-1	2-5
PAT Kicks	1-1	0-0
2Pts Conversions	0-0	0-0
Field Goals	2-2	2-3
Points off Turnover	0	0





# FULL GAME TOLEDO

# Name	Solo	Ast	Total	Sacks-Yds	TFL-Yds	FF	FR-Yds	Int-Yds	BrUp	Blks	QBH
25 Maxen Hook	9	4	13	0.0-0	0.0-0	0	0-0	0-0	1	0	0
7 Emmanuel McNeil-Warren	10	2	12	0.0-0	0.0-0	0	0-0	0-0	1	0	0
31 Daniel Bolden	5	4	9	0.0-0	1.0-1	0	0-0	0-0	0	0	0
12 Avery Smith	5	1	6	0.0-0	0.0-0	0	0-0	0-0	0	0	0
5 Jackson Barrow	4	2	6	0.0-0	1.0-1	0	0-0	0-0	0	0	0
59 Martez Poynter	2	2	4	0.0-0	1.0-2	0	0-0	0-0	0	0	0
8 Lance Dixon	3	0	3	0.0-0	1.0-1	0	0-0	0-0	1	0	0
52 Cavon Butler	2	1	3	0.0-0	1.0-1	0	0-0	0-0	0	0	0
46 Jeremiah Peters	2	1	3	0.0-0	0.0-0	0	0-0	0-0	0	0	0
10 D'Andre Ragin	2	0	2	1.0-1	1.0-1	0	0-0	0-0	0	0	0
58 Anthony Dunn Jr	1	1	2	0.0-0	0.0-0	0	0-0	0-0	0	0	0
4 Deshawn Holt	1	1	2	0.0-0	1.0-4	0	0-0	0-0	0	0	1
21 Nasir Bowers	1	0	1	0.0-0	0.0-0	0	0-0	0-0	1	0	0
90 Esean Carter	1	0	1	0.0-0	0.0-0	0	0-0	0-0	0	0	0
20 Sevaughn Clark	1	0	1	0.0-0	0.0-0	0	0-0	0-0	0	0	0
37 Damon Ollison II	1	0	1	0.0-0	0.0-0	0	0-0	0-0	0	0	0
26 Braden Awls	1	0	1	0.0-0	0.0-0	0	0-0	0-0	0	0	0
9 Darius Alexander	1	0	1	0.0-0	0.0-0	0	0-0	0-0	0	0	0
93 Malachi Davis	0	1	1	0.0-0	0.0-0	0	0-0	0-0	0	0	0
40 James Roe	0	1	1	0.0-0	0.0-0	0	0-0	0-0	0	0	0
22 Nicholas Thompson	0	1	1	0.0-0	0.0-0	0	0-0	0-0	0	0	0
15 Jediyah Willoughby	0	1	1	0.0-0	0.0-0	0	0-0	0-0	0	0	0
20 Sam Smith Jr.	0	1	1	0.0-0	0.0-0	0	0-0	0-0	0	0	0
6 Ezekiel Blake	0	0	0	0.0-0	0.0-0	0	0-0	0-0	1	0	0
Total	s 52	24	76	1.0-1	7.0-11	0	0-0	0-0	5	0	1

# NIU

#	Name		Solo	Ast	Total	Sacks-Yds	TFL-Yds	FF	FR-Yds	Int-Yds	BrUp	Blks	QBH
32	Quinton Urwiler		4	2	6	0.0-0	0.0-0	0	0-0	0-0	0	0	0
3	Jacob Finley		5	0	5	0.0-0	0.0-0	0	0-0	0-0	0	0	0
1	Jashon Prophete		4	1	5	0.0-0	0.0-0	0	0-0	0-0	0	0	0
26	Jaden Dolphin		3	1	4	0.0-0	0.5-1	0	0-0	0-0	0	0	0
15	Santana Banner		3	1	4	0.0-0	0.0-0	0	0-0	0-0	0	0	1
10	Demond Taylor		3	1	4	0.0-0	0.0-0	0	0-0	0-0	0	0	0
2	JaVaughn Byrd		2	2	4	0.0-0	0.0-0	0	0-0	0-0	0	0	0
44	Christian Fuhrman		2	2	4	0.0-0	0.0-0	0	0-0	0-0	0	0	0
9	Nate Valcarcel		3	0	3	0.0-0	0.0-0	0	0-0	0-0	1	0	1
11	Jalonnie Williams		3	0	3	0.0-0	1.0-1	0	0-0	0-0	0	0	0
0	Skyler Gill-Howard		3	0	3	1.0-4	1.0-4	0	0-0	0-0	0	0	0
97	Roy Williams		2	1	3	0.0-0	0.0-0	0	0-0	0-0	0	0	0
8	Devonte O'Malley		2	0	2	1.0-1	1.0-1	0	0-0	0-0	1	0	1
5	Amariyun Knighten		1	1	2	0.0-0	0.0-0	0	0-0	0-0	1	0	1
51	Cade Haberman		0	2	2	0.0-0	0.5-0	0	0-0	0-0	0	0	0
37	Joey Rattin		1	0	1	0.0-0	0.0-0	0	0-0	0-0	0	0	0
57	Mark Hensley		1	0	1	0.0-0	0.0-0	0	0-0	0-0	0	0	0
		Totals	42	14	56	2.0-5	4.0-7	0	0-0	0-0	3	0	4





## TOLEDO

	0		NIU		
Pos	##	OFFENSE	Pos	##	OFFENSE
WR	1	Newton, Jerjuan	WR	0	Thompson, Cam
WR	10	Dottin, Jaden	QB	15	Holst, Josh
WR	2	Vandeross III, Junior	WR	19	McElroy, Andrew
RB	20	Clark, Sevaughn	RB	21	Williams, Gavin
QB	6	Richter, John Alan	OL	54	Malcore, Evan
OL	66	Fouty, Carter	OL	65	Zschernitz, Logan
OL	72	Spoth, Ethan	OL	75	Paasch, Thomas
OL	74	Rhett, Cole	OL	76	Champe, John
OL	78	James, Jakob	OL	79	Lippe, J.J.
OL	79	Jones, Jr., Allen	TE	80	Appleget, Jake
TE	88	Torres, Anthony	WR	84	Dimopoulos, George
Pos	##	DEFENSE	Pos	##	DEFENSE
DE	10	Ragin, D'Andre	DB	1	Prophete, Jashon
CB	12	Smith, Avery	DE	11	Williams, Jalonnie
			DL		williams, Jaionnie
CB	21	Bowers, Nasir	S	15	Banner, Santana
CB S	21 25	Bowers, Nasir Hook, Maxen			
		•	S	15	Banner, Santana
S	25	Hook, Maxen	S CB	15 2	Banner, Santana Byrd, JaVaughn
S DB	25 26	Hook, Maxen Awls, Braden	S CB LB	15 2 26	Banner, Santana Byrd, JaVaughn Dolphin, Jaden
S DB LB	25 26 31	Hook, Maxen Awls, Braden Bolden, Daniel	S CB LB LB	15 2 26 44	Banner, Santana Byrd, JaVaughn Dolphin, Jaden Fuhrman, Christian
S DB LB LB	25 26 31 4	Hook, Maxen Awls, Braden Bolden, Daniel Holt, Deshawn	S CB LB LB CB	15 2 26 44 5	Banner, Santana Byrd, JaVaughn Dolphin, Jaden Fuhrman, Christian Knighten, Amariyun
S DB LB LB	25 26 31 4 5	Hook, Maxen Awls, Braden Bolden, Daniel Holt, Deshawn Barrow, Jackson	S CB LB LB CB DT	15 2 26 44 5 51	Banner, Santana Byrd, JaVaughn Dolphin, Jaden Fuhrman, Christian Knighten, Amariyun Haberman, Cade

MILL

## Toledo

0-Stuart, Jacquez, 13-Perkins, Jadarrius, 15-Willoughby, Jediyah, 17-Munnerlyn, Don, 19-Crosby, Terrell, 20-Smith Jr., Sam, 21-Allen, Julian, 22-Thompson, Nicholas, 23-McKinstry, Tyler, 24-Walendzak, Connor, 33-Hammer, Bryson, 34-Jones, Connor, 36-Duran, Emilio, 37-Ollison II, Damon, 38-Sherman, K'Von, 39-Hohler, Dylan, 40-Roe, James, 45-Cunanan, Dylan, 46-Peters, Jeremiah, 48-Denning, Michael, 58-Dunn Jr, Anthony, 59-Poynter, Martez, 6-Blake, Ezekiel, 63-Zimmerly, Grant, 8-Lang, Zy'marion, 8-Dixon, Lance, 81-Holley, Eric, 84-Zsiros, Thomas, 85-Ezirim, CC, 9-Stephens, Larry, 90-Carter, Esean, 92-Huss, Thomas, 93-Davis, Malachi, 97-Ray Jr., Doran

#### NIU

0-Gill-Howard, Skyler, 1-Brown, Antario, 10-Taylor, Demond, 13-Myles, Ty, 16-Thomas, Jay'shon, 17-Maciorowski, Filip, 19-Bragg, Isaiah, 22-McGarrell, Cyrus, 25-Gassaway, Jake, 27-Porter, Trey, 28-Sanders, Nevaeh, 3-Rudolph, Trayvon, 3-Finley, Jacob, 32-Urwiler, Quinton, 37-Rattin, Joey, 49-Lampe, Brock, 5-Lynch, Justin, 52-Davis, Ivan, 53-Skartvedt, Luke, 55-Curry, Abiathar, 57-Hensley, Mark, 6-Jammeh, Muhammad, 64-Schooley, Matthew, 7-Pipkin, Keyshaun, 7-Hansen, Jordan, 77-Ozoh, Izuchukwu, 78-Welch, Jacob, 8-Pardridge, Dane, 81-Barnes, Grayson, 82-Tewes, Tristen, 91-Hatfield, Isaac, 92-Woodill, Kanon, 96-Waskow, Jacob, 98-Foley, Tom, 99-Oppong, Pierce, 99-Bullock, Austin





# TOLEDO

	I		Drive	e Started			Drive En	ded	Consi	umed
Team	Qtr	Spot	Time	Obta	ined	Spot	Time	How lost	PI - Yds	TOP
TOL	1st	TOL28	11:37	Kicł	off	TOL37	10:13	Punt	3 - 9	01:24
TOL		TOL47	07:44	Dov	/ns	NIU05	04:27	Downs	9 - 48	03:17
TOL		NIU39	02:16	Pu	nt	NIU23	14:53	Downs	6 - 16	02:23
TOL	2nd	TOL39	08:48	Dov	/ns	NIU00	08:08	*TOUCHDOWN	2 - 61	00:40
TOL		TOL27	04:55	Dov	/ns	TOL25	03:51	Punt	32	01:04
TOL		TOL30	01:36	FieldGoa	lMissed	TOL37	01:16	Punt	3 - 7	00:20
TOL	3rd	TOL13	14:56	Kick	off	TOL19	13:50	Punt	3 - 6	01:06
TOL		TOL15	11:53	Pu	nt	TOL40	10:54	Punt	4 - 25	00:59
TOL		TOL08	07:01	Pu	nt	NIU04	02:22	*FIELD GOAL	12 - 88	04:39
TOL		TOL35	00:10	Pu	nt	NIU09	11:12	*FIELD GOAL	10 - 56	03:58
TOL	4th	TOL13	08:34	Pu	nt	TOL36	06:29	Punt	5 - 23	02:05
TOL		TOL41	02:54	Dov	/ns	TOL43	01:50	Punt	3 - 2	01:04
TOL		NIU36	01:01	Dov	<i>i</i> ns	NIU34	00:41	Punt	3 - 2	00:20
TOL		NIU10	00:17	Dov	Ins	NIU11	00:00	End of half	11	00:17
Toledo				Q1	Q2	Q3	Q4	H1	H2	Total
Time of po	ssession			07:03	02:11	06:58	07:34	09:14	14:32	23:46
3rd down o	conversion	s		0-3	0-2	2-7	0-3	0-5	2-10	2-15
Average fi	eld positio	n		TOL45	TOL32	TOL18	NIU48	TOL39	TOL35	TOL37
4th down c	conversion	s		0-2	0-0	0-0	0-0	0-2	0-0	0-2

## NIU

4th down conversions

			Drive Sta	arted		Driv	e Ended		Consu	med
Team	Qtr	Spot	Time	Obtained	Spot	Time	н	ow lost	PI - Yds	TOP
NIU	1st	NIU25	15:00	Kickoff	TOL19	11:43	*FIE	ELD GOAL	9 - 56	03:17
NIU		NIU17	10:13	Punt	TOL47	07:44		Downs	5 - 36	02:29
NIU		NIU05	04:27	Downs	NIU10	02:16		Punt	3 - 5	02:11
NIU	2nd	NIU23	14:53	Downs	TOL39	08:48		Downs	11 - 38	06:05
NIU		NIU38	08:01	Kickoff	TOL27	04:55		Downs	6 - 35	03:06
NIU		NIU28	03:51	Punt	TOL30	01:36	Mi	ssed FG	8 - 42	02:15
NIU		NIU20	01:16	Punt	TOL20	00:00	*FIE	ELD GOAL	9 - 60	01:16
NIU	3rd	NIU37	13:50	Punt	TOL45	11:53		Punt	4 - 18	01:57
NIU		NIU15	10:54	Punt	TOL43	07:01		Punt	8 - 42	03:53
NIU		NIU25	02:22	Kickoff	NIU37	00:10		Punt	4 - 12	02:12
NIU	4th	NIU27	11:07	Kickoff	NIU47	08:34		Punt	6 - 20	02:33
NIU		NIU20	06:29	Punt	TOL41	02:54		Downs	10 - 39	03:35
NIU		NIU23	01:50	Punt	NIU36	01:01		Downs	8 - 13	00:49
NIU		NIU10	00:41	Punt	NIU10	00:17		Downs	4 - 0	00:24
NIU				Q1	Q2	Q3	Q4	H1	H2	Total
Time of po	ssession			07:57	12:49	08:02	07:26	20:46	15:28	36:14
3rd down c	onversions			1-4	2-5	1-4	0-6	3-9	1-10	4-19
Average fie	eld position			NIU16	NIU27	NIU26	NIU20	NIU22	NIU22	NIU22



0-0

2-5

0-3

2-5

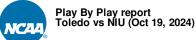
2-8

0-2

0-1



			Drive	Started		Drive	Ended	Consumed		
Team	Qtr	Spot	Time	Obtained	Spot	Time	How lost	PI - Yds	TOP	
NIU	1st	NIU25	15:00	Kickoff	TOL19	11:43	*FIELD GOAL	9 - 56	03:17	
TOL		TOL28	11:37	Kickoff	TOL37	10:13	Punt	3 - 9	01:24	
NIU		NIU17	10:13	Punt	TOL47	07:44	Downs	5 - 36	02:29	
TOL		TOL47	07:44	Downs	NIU05	04:27	Downs	9 - 48	03:17	
NIU		NIU05	04:27	Downs	NIU10	02:16	Punt	3 - 5	02:11	
TOL		NIU39	02:16	Punt	NIU23	14:53	Downs	6 - 16	02:23	
NIU	2nd	NIU23	14:53	Downs	TOL39	08:48	Downs	11 - 38	06:05	
TOL		TOL39	08:48	Downs	NIU00	08:08	<b>*TOUCHDOWN</b>	2 - 61	00:40	
NIU		NIU38	08:01	Kickoff	TOL27	04:55	Downs	6 - 35	03:06	
TOL		TOL27	04:55	Downs	TOL25	03:51	Punt	32	01:04	
NIU		NIU28	03:51	Punt	TOL30	01:36	Missed FG	8 - 42	02:15	
TOL		TOL30	01:36	FieldGoalMissed	TOL37	01:16	Punt	3 - 7	00:20	
NIU		NIU20	01:16	Punt	TOL20	00:00	*FIELD GOAL	9 - 60	01:16	
TOL	3rd	TOL13	14:56	Kickoff	TOL19	13:50	Punt	3 - 6	01:06	
NIU		NIU37	13:50	Punt	TOL45	11:53	Punt	4 - 18	01:57	
TOL		TOL15	11:53	Punt	TOL40	10:54	Punt	4 - 25	00:59	
NIU		NIU15	10:54	Punt	TOL43	07:01	Punt	8 - 42	03:53	
TOL		TOL08	07:01	Punt	NIU04	02:22	*FIELD GOAL	12 - 88	04:39	
NIU		NIU25	02:22	Kickoff	NIU37	00:10	Punt	4 - 12	02:12	
TOL		TOL35	00:10	Punt	NIU09	11:12	*FIELD GOAL	10 - 56	03:58	
NIU	4th	NIU27	11:07	Kickoff	NIU47	08:34	Punt	6 - 20	02:33	
TOL		TOL13	08:34	Punt	TOL36	06:29	Punt	5 - 23	02:05	
NIU		NIU20	06:29	Punt	TOL41	02:54	Downs	10 - 39	03:35	
TOL		TOL41	02:54	Downs	TOL43	01:50	Punt	3 - 2	01:04	
NIU		NIU23	01:50	Punt	NIU36	01:01	Downs	8 - 13	00:49	
TOL		NIU36	01:01	Downs	NIU34	00:41	Punt	3 - 2	00:20	
NIU		NIU10	00:41	Punt	NIU10	00:17	Downs	4 - 0	00:24	
TOL		NIU10	00:17	Downs	NIU11	00:00	End of half	11	00:17	



# **1st Quarter**

Toledo wins toss and defers; NIU will receive; TOL will defend North end-zone. (15:00) #48 M.Denning kickoff 65 yards to the NIU00, Touchback.

NIU

oled		0	07.00	, 7	~ ~ ~ ~ ~ ~ ~ ~ ~ ~ ~ ~ ~ ~ ~ ~ ~ ~ ~ ~	4					1 1 5	
	mary	Score	Poss F 07:03 2	R P	<u>X</u>	<b>T</b> 4	3rd 0-3	4td 0-1	Rushing 12-35	Passing 4-5-0-34	Penaltie 1-15	
			Time	1st D	owns		Conve	rsions				
-8	NIU27								deross III thrown		'	
-7	NIU26	(00:37) No Hu	ddle-Shotgun #	#24 C.Walen	ndzak rusł	h left for 1	yard loss	to the NIU2	27 (#26 J.Dolphii	n; #51 C.Haberm		
-3 -10	NIU32 NIU29									rman), 151 DOv rd; #44 C.Fuhrma		R4
	NIU39								e NIU32 (#26 J.D	olphin). hrman), 1ST DOV	A/N1	п
		starts at 02:16			,		,					
5		(02.21) #30 1.				ays, 5 yard		annor at N	1000.			
-6 -5	NIU09 NIU10		un #15 J.Holst i Foley punt 29 v						111 139			
~		M.Hook).		mark to 0.0		1						
	NIU04									ds to the NIU09 (	(#25	
	NIU05		un #1 A.Brown	rush middle	for 1 yard	d loss to th	ie NIU04 /	#8 L.Dixor	ı).			
IU d	drive sta	rts at 04:27			e pia	iyo, <del>1</del> 0 yal	us, <i>00.17</i>					
-1	NIU05	(04:29) No Hu	uale-Shotgun #	720 S.Clark I		dle for 0 ya avs. 48 var			i J.vvilliams), Il	JRNOVER ON DO	JWINS.	
-8	NIU12								(#3 J.Finley), ou			
-7	NIU11	(05:27) No Hu	ddle-Shotgun #	#6 J.Richter	sacked fo	or loss of 1	yard to th	ne NIU12 (#	#8 D.O'Malley).			
-10	NIU14	(06:02) No Hu	ddle-Shotgun #	#24 C.Walen	ndzak rusł	h left for 3	yards gai	n to the NIL	U11 (#2 J.Byrd; #	#51 C.Haberman)		
-2		(06:23) No Hu	ddle-Shotaun #	#24 C.Walen	idzak rusł	n right for :	3 yards a	ain to the N	IIU14 (#9 N.Valc	arcel), 1ST DOW	N.	F
-10	NIU25		rophete), 1ST I ddle-Shotaun #		ndzak ruch	h right for :	8 varde og	ain to the N	IIU17 (#97 R.Will	liams)		
-4	NIU36				pass com	plete shor	t left to #2	2 J.Vandero	oss III caught at I	NIU37, for 11 yar	ds to the	F
		(#9 N.Valcarce	el).		•				•	•		
-10	NIU42				pass com	plete shor	rt left to #1	J.Newton	caught at NIU44	, for 6 yards to th	ne NIU36	
-10	I OL47		J.Finley), 1ST		pass com	ihiere suot		J #∠ J.Vali	Jeross in caugin	t at TOL45, for 11	yarus lu	ſ
		starts at 07:44		46   Diabtar	noon	nlata ahar	t middle t	0 #0 11/0-	doroco III course	t at TOL 45 for 14	l vorde te	F
<b>.</b>	d.a. d.:!				5 pla	ays, 36 yar	ds, 02:29					
-1	TOL47	(07:47) #49 B.	Lampe rush m	iddle for 0 ya					M.Davis), TURN	OVER ON DOWN	√S.	
•		D.Bolden).		- acc somple						- ,	("0"	
-2 -4										3 yards to the TO	)  47 (#31	
-2		M.Hook). (09:06) #21 G	Williama ruch	middle for 0	varda loc	e to the T(	JI 50 (#EC		r)			
-10	NIU44	· · · · · · · · · · · · · · · · · · ·	un #15 J.Holst	pass comple	ete short n	niddle to #	0 C.Thor	ipson caug	ht at NIU47, for	8 yards to the TC	)L48 (#25	
										29 to NIU44, 1ST		
-10	NIU17	(10:13) Shotgi	un #15 J.Holst							ards to the NIU29		Ρ
-	- /-	(10:13) Timeo	ut.									
IU d	drive sta	rts at 10:13			5 pie	ayo, o yart	10, 01.24					
- 1	IOL3/	(10.20) #30 E.	Duran punt 46	yarus to the		ar calch by avs. 9 vard		unuge at h	NIUT7.			
-1	TOI 37	10L37, out of (10:20) #36 E.	bounds at TOL		NII 117 fo	air catch h	. #8 D Po	rdridae at M	1117			
-7	TOL31				pass com	plete shor	t right to #	#2 J.Vande	ross III caught a	t TOL37, for 6 ya	rds to the	
-8									26 J.Dolphin), ou		under der 11	
									30 (#8 D.O'Malle			
oled	do drive	starts at 11:37		55 Jui 00 10		0.1101				c_ q.c. mior).		
		(11:43) Timeo (11:43) #99 A		56 vards to	the TOL 0	יםN #1 .I N	wton retu	n 19 varde	to the TOL28 (#	32 Q Urwiler)		
		(11.10) Time -			9 pla	ays, 56 yar	ds, 03:17					
						oledo 0, l						
-5					rom 36 ya	ards GOOI	D (H: #98		S: #91 I.Hatfield)	, clock 11:43.		
-5	TOL19	(11:50) Shotgi	un #15 J.Holst i	pass incomp	plete short	t left to #8	0 J.Appled	aet thrown	to TOL14.	<b>U</b> ( <b>y</b> ).		
-8	TOL24	(12:27) Shota	un #21 G.Willia	ms rush left	for 3 varo	ds gain to the	the TOI 1	9 (#31 D.B	olden; #25 M.Ho	ok).		
-10	TOL41	(13:46) Shotgi (13:04) Shotgi	un #1 A.Brown	rush right to	r 17 yards	s gain to the		(#25 M.HC #7 E McNo	ook), 1ST DOWN	i.		F
-15	NIU44	(14:25) Shotgi	un #15 J.Holst i	rush middle	for 15 yar	rds gain to	the TOL	11 (#7 E.M	cNeil-Warren; #2	5 M.Hook), 1ST	DOWN.	F
-10	NIU49	PENALTY NIU	False Start (#	54 E.Malcore	e) 5 yards	s from NIU	49 to NIU	44. NO PL/	AY.			
	NIU49	(14:28) Shotgi										
	NIU49		un #15 J.Holst j		olete deen	) right to #	8 D.Pardr	idae throwr	a to TOI 20.			
10			of bounds, 1ST	DOWN.								

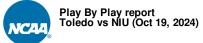
minary	Scole	FU33	n	Г	~		JIU	410	nusining	Fassing	Fenalties	
edo	0	07:03	2	2	0	4	0-3	0-1	12-35	4-5-0-34	1-15	_
	3	07:57	2	2	1	5	1-4	0-1	8-35	5-8-0-52	1-5	





FIRST QUARTER								TOL				NIU		
Score								0				3		
FIRST DOWNS								4				5		
RUSHES-YARDS (NE	Г)							12-35				8-35	<b>i</b>	
PASSING YDS (NET)								34				52		
Passes Cmp-Att-Int								4-5-0				5-8-0	)	
TOTAL OFFENSE PL	AYS-YAF	RDS						17-69				16-8	7	
Fumble Returns-Yards								0-0				0-0		
Punt Returns-Yards								0-0				0-0		
Kickoff Returns-Yards								1-19				0-0		
Interception Returns-Y	ards							0-0				0-0		
Punts (Number-Avg)								1-46.0				1-29.	0	
Fumbles-Lost								0-0				0-0		
Penalties-Yards								1-15				1-5		
Possession Time								07:03				07:5	7	
Third-Down Conversion	IS							0 of 3				1 of	4	
Fourth-Down Conversion	ons							0 of 1				0 of	1	
Red-Zone Scores-Char	nces							0-1				1-1		
		TOLE	EDO						NI	U				
Rushing	No.	Gain	Loss	Net	TD L	g Avg	Rushing	No.	Gain	Loss	Net	TD	Lg	Av
Connor Walendzak	7	27	1	26	0 8	3.7	Josh Holst	3	18	0	18	0	15	6.0
John Alan Richter	3	8	1	7	0 7	2.3	Antario Brown	2	17	1	16	0	17	8.0
Sevaughn Clark	2	2	0	2	0 2	2 1.0	Gavin Williams	2	3	2	1	0	3	0.5
							Brock Lampe	1	0	0	0	0	0	0.0
Passing	C-A-I	Y	′ds T	D	Long	Sack	Passing	C-A-I	Y	′ds T	D	Long	3	Sack
John Alan Richter	4-5-0		34 (	C	11	1	Josh Holst	5-8-0		52	0	24		0
Receiving	TAR	No.	Yards	YAC	C TD	Long	Receiving	TAR	No.	Yards	YA	AC	TD	Long
Junior Vandeross III	4	3	28	25	0	11	Cam Thompson	3	2	32	1	9	0	24
Jerjuan Newton	1	1	6	8	0	6	Gavin Williams	1	1	12	1	1	0	12
							Brock Lampe	1	1	5	(	)	0	5
							Dane Pardridge	2	1	3	(	)	0	3
Punting	No.	Yds	Avg	Long	j In2	) TB	Punting	No.	Yds	Avg	Lor	ng	In20	тв
Emilio Duran	1	46	46.0	46	1	0	Tom Foley	1	29	29.0	29	)	0	0
Punt Returns	No.		Yards	TI	D	Long	Punt Returns	No.		Yards		TD	L	ong
Kick Returns	No.		Yards	TI	D	Long	Kick Returns	No.		Yards		TD	L	ong
Jerjuan Newton	1		19	0	)	19								
Tackles	U	A-A	Total	5	Sacks	TFL	Tackles	UA-A	4	Total	:	Sacks		TFL
Maxen Hook	4	4-2	6		0.0	0.0	Jaden Dolphin	2-1		3		0.0		0.5
Emmanuel McNeil-War	ren 2	2-1	3		0.0	0.0	Cade Haberman	0-2		2		0.0		0.5
Daniel Bolden		1-1	2		0.0	0.0	Christian Fuhrman	1-1		2		0.0		0.0
Martez Poynter		1-1	2		0.0	1.0	Devonte O'Malley	2-0		2		1.0		1.0
Qtr Time Scoring P														V-H





# 2nd Quarter

		2nd Quarter	
4-8	NIU27	(15:00) No Huddle-Shotgun #6 J.Richter pass complete short right to #88 A.Torres caught at NIU23, for 4 yards to the NIU23 (#1 J.Prophete), TURNOVER ON DOWNS.	
NIU	drive sta	6 plays, 16 yards, 02:23 rts at 14:53	
	NIU23	(14:52) Shotgun #1 A.Brown rush middle for 1 yard gain to the NIU24 (#58 A.Dunn Jr).	
2-9	-	(14:11) Shotgun #1 A.Brown rush middle for 1 yard gain to the NIU25 (#31 D.Bolden; #52 C.Butler).	
	NIU25	(13:33) Shotgun #15 J.Holst rush right for 8 yards gain to the NIU33, out of bounds at NIU33, 1ST DOWN.	R6
1-10	NIU33	(12:49) Shotgun #15 J.Holst pass incomplete deep left to #3 T.Rudolph thrown to TOL30 PENALTY TOL Pass Interference (#21 N.Bowers) 15 yards from NIU33 to NIU48, 1ST DOWN. NO PLAY.	X7
1-10	NIU48	(12:43) Shotgun #21 G.Williams rush middle for 2 yards gain to the NIU50 (#5 J.Barrow; #58 A.Dunn Jr).	
2-8	NIU50	(11:57) Shotgun #15 J.Holst pass complete short left to #8 D.Pardridge caught at TOL42, for 7 yards to the TOL43 (#21	
		N.Bowers).	
3-1		(11:14) #49 B.Lampe rush middle for 3 yards gain to the TOL40 (#90 E.Carter), 1ST DOWN.	R8
		(10:31) #15 J.Holst pass incomplete deep right to #19 A.McElroy thrown to TOL15. (10:25) Shotgun #1 A.Brown rush right for 4 yards gain to the TOL36 (#31 D.Bolden).	
3-6	TOL36	(09:40) Shotgun #15 J.Holst rush right for 36 yards gain (5) to the TOL00 TOUCHDOWN nullified by penalty, clock 09:34	
		PENALTY NIU Holding 10 yards from TOL31 to TOL41.	
		(09:34) Timeout by NIU.	
3-11 4-9	TOL41	(09:34) Shotgun #15 J.Holst rush right for 2 yards gain to the TOL39 (#8 L.Dixon), out of bounds. (08:53) Shotgun #15 J.Holst pass incomplete short middle to #8 D.Pardridge thrown to TOL30 broken up by #8 L.Dixon,	
4-9	TOL39	TURNOVER ON DOWNS.	
		11 plays, 38 yards, 06:05	
		starts at 08:48	
2-1		(08:48) No Huddle-Shotgun #20 S.Clark rush middle for 9 yards gain to the TOL48 (#3 J.Finley). (08:15) No Huddle-Shotgun #6 J.Richter pass complete deep right to #1 J.Newton caught at NIU15, for 52 yards to the	P5
2-1	10140	NIU00 TOUCHDOWN, clock 08:08, 1ST DOWN.	15
	NIU03	#45 D.Cunanan kick attempt good (H: #36 E.Duran, LS: #40 J.Roe).	
		Toledo 7, NIU 3.	
		(08:00) Timesut	
		(08:08) Timeout. (08:08) #48 M.Denning kickoff 60 yards to the NIU05 #0 C.Thompson return 33 yards to the NIU38 (#20 S.Clark).	
NIU	drive sta		
	NIU38	(08:01) Shotgun #21 G.Williams rush left for 9 yards gain to the NIU47 (#25 M.Hook).	
2-1		(07:25) Shotgun #1 A.Brown rush left for 18 yards gain to the TOL35, out of bounds at TOL35, 1ST DOWN.	R9
1-10 2-2		(07:09) No Huddle-Shotgun #1 A.Brown rush middle for 8 yards gain to the TOL27 (#46 J.Peters). (06:24) No Huddle-Shotgun #1 A.Brown rush left for 0 yards to the TOL27 (#59 M.Poynter).	
3-2		(05:44) #21 G.Williams rush middle for 1 yard gain to the TOL26 (#37 D.Ollison II).	
4-1	TOL26	(04:58) #81 G.Barnes rush middle for 1 yard loss to the TOL27 fumbled by #81 G.Barnes at TOL27 recovered by NIU #81	
		G.Barnes at TOL27, End Of Play, TURNOVER ON DOWNS.	
Tole	do drive	6 plays, 35 yards, 03:06 starts at 04:55	
		(04:55) No Huddle-Shotgun #6 J.Richter pass complete short left to #24 C.Walendzak caught at TOL25, for 2 yards to the	
		TOL29 (#32 Q.Urwiler).	
2-8	TOL29	(04:12) No Huddle-Shotgun #6 J.Richter pass incomplete short middle to #1 J.Newton thrown to TOL35 broken up by #8	
3-8		D.O'Malley QB hurried by #8 D.O'Malley. (04:05) No Huddle-Shotgun #6 J.Richter sacked for loss of 4 yards to the TOL25 (#0 S.Gill-Howard) PENALTY TOL	
5-0	10129	Intentional Grounding (#6 J.Richter).	
4-12	TOL25	(03:57) #36 E.Duran punt 49 yards to the NIU26 #8 D.Pardridge return 2 yards to the NIU28 (#40 J.Roe; #22	
		N.Thompson).	
NIU	drive sta	<i>3 plays, -2 yards, 01:04</i> rts at 03:51	
	NIU28	(03:51) Shotgun #21 G.Williams rush middle for 14 yards gain to the NIU42 (#25 M.Hook), 1ST DOWN.	R10
1-10	NIU42	(03:11) Shotgun #21 G.Williams rush middle for 14 yards gain to the TOL44 (#7 E.McNeil-Warren), 1ST DOWN.	R11
		(02:47) Shotgun #21 G.Williams rush left for 8 yards gain to the TOL36 (#12 A.Smith), out of bounds.	D40
2-2	TOL36	(02:08) Shotgun #1 A.Brown rush middle for 4 yards gain to the TOL32 (#7 E.McNeil-Warren), 1ST DOWN. (02:00) Timeout.	R12
1-10	TOI 32	(02:00) Finebut. (02:00) Shotgun #15 J.Holst pass incomplete deep middle to #21 G.Williams thrown to TOL00 broken up by #7 E.McNeil-	
		Warren.	
2-10	TOL32	(01:54) Shotgun #1 A.Brown rush middle for 1 yard gain to the TOL31 (#52 C.Butler).	
3-9		(01:44) Timeout by TOL. (01:43) Shotgun #15 J.Holst rush right for 1 yard gain to the TOL30 (#7 E.McNeil-Warren), out of bounds.	
4-8		(01:39) #92 K.Woodill field goal attempt from 47 yards NO GOOD (H: #98 T.Foley, LS: #91 I.Hatfield), clock 01:36, End Of	
-		Play.	
Tala	do drive	8 plays, 42 yards, 02:15 starts at 01:36	
		(01:36) No Huddle-Shotgun #20 S.Clark rush left for 6 yards gain to the TOL36 (#15 S.Banner), out of bounds.	
2-4		(01:30) No Huddle-Shotgun #6 J.Richter pass complete short left to #20 S.Clark caught at TOL35, for 1 yard to the TOL37	
		(#44 C.Fuhrman).	
3-3	TOL37	(01:27) No Huddle-Shotgun #6 J.Richter pass incomplete short middle to #2 J.Vandeross III thrown to NIU48 broken up by	
4-3	TOI 37	#9 N.Valcarcel QB hurried by #15 S.Banner. (01:22) #36 E.Duran punt 43 yards to the NIU20 fair catch by #8 D.Pardridge at NIU20.	
4-0	1010/	3 plays, 7 yards, 00:20	
NIU	drive sta	rts at 01:16	

### NIU drive starts at 01:16

1-10 NIU20 (01:16) Shotgun #15 J.Holst pass complete short right to #3 T.Rudolph caught at NIU20, for 5 yards to the NIU25 (#12

POWERED BY **genius sports** 



		A.Smith).	
2-5	NIU25	(01:12) Shotgun #15 J.Holst pass complete short right to #3 T.Rudolph caught at NIU33, for 13 yards to the NIU38 (#7	PX14
		E.McNeil-Warren), out of bounds, 1ST DOWN, PENALTY TOL Personal Foul 15 yards from NIU38 to TOL47, 1ST DOWN.	
1-10	TOL47	(01:06) No Huddle-Shotgun #15 J.Holst pass complete short right to #0 C.Thompson caught at TOL41, for 6 yards to the	
		TOL41 (#12 A.Smith).	
	TOL41		R15
1-10	TOL35	(00:40) Shotgun #15 J.Holst pass complete short left to #3 T.Rudolph caught at TOL34, for 1 yard to the TOL34 (#7	
		E.McNeil-Warren).	
		(00:36) Timeout by NIU.	
		(00:36) Shotgun #21 G.Williams rush left for 9 yards gain to the TOL25, out of bounds at TOL25, 1ST DOWN.	R16
	TOL25		
2-4	TOL19	(00:13) No Huddle-Shotgun #15 J.Holst rush middle for 1 yard loss to the TOL20 (#52 C.Butler).	
		(00:02) Timeout by NIU.	
3-5	TOL20	(00:01) #92 K.Woodill field goal attempt from 37 yards GOOD (H: #98 T.Foley, LS: #91 I.Hatfield), clock 00:00.	
		Toledo 7, NIU 6.	
		9 plays, 60 yards, 01:16	

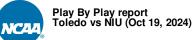
					9 pi	ays, 60 y	aras, ur:re	0			
		Time		1st D	owns		Conve	ersions			
Summary	Score	Poss	R	Р	Х	т	3rd	4td	Rushing	Passing	Penalties
Toledo	7	02:11	0	1	0	1	0-2	0-1	3-11	4-6-0-59	3-30
NIU	3	12:49	8	1	2	11	2-5	0-2	24-123	5-8-0-32	1-10





								TOL				NIU		
Score								7				3		
FIRST DOWNS								1				11		
RUSHES-YARDS (NE	T)							3-11				24-12	3	
PASSING YDS (NET)								59				32		
Passes Cmp-Att-Int							4	4-6-0				5-8-0	)	
TOTAL OFFENSE PL	AYS-YA	RDS						9-70				32-15	5	
Fumble Returns-Yards	;							0-0				0-0		
Punt Returns-Yards								0-0				1-2		
Kickoff Returns-Yards								0-0				1-33		
Interception Returns-Y	ards							0-0				0-0		
Punts (Number-Avg)							2	-46.0				0-0.0	)	
Fumbles-Lost								0-0				1-0		
Penalties-Yards								3-30				1-10		
Possession Time							(	)2:11				12:49	)	
Third-Down Conversion	ns						C	) of 2				2 of 5	5	
Fourth-Down Conversi	ons						(	) of 1				0 of 2	2	
Red-Zone Scores-Cha	nces							0-0				1-1		
		TOLE	EDO						NIL	J				
Rushing	No.	Gain	Loss	Net T	D Lg	Avg	Rushing	No.	Gain	Loss	Net	TD	Lg	Avg
Sevaughn Clark	2	15	0	15 C	) 9	7.5	Gavin Williams	8	63	0	63	0	14	7.9
John Alan Richter	1	0	4	-4 C	0 0	-4.0	Antario Brown	8	37	0	37	0	18	4.6
							Josh Holst	6	22	1	21	0	8	3.5
							Brock Lampe	1	3	0	3	0	3	3.0
Passing	C-A-I	Y	′ds TI	D Lo	ng	Sack	Brock Lampe Passing	1 <b>C-A-</b> I	-	•	3 D	0 Long	-	3.0 Sack
<b>Passing</b> John Alan Richter	<b>C-A-I</b> 4-6-0		<b>/ds TI</b> 59 1	-	<b>ng</b>	Sack		-	I Y	ds T	-		-	
John Alan Richter	-			-	•		Passing	C-A-	I Y	ds T	D	Long	-	Sack 0
	4-6-0		59 1	5	62	1	Passing Josh Holst	<b>C-A-</b> 5-8-0	<b>I Y</b>	<b>ds T</b> 32	<b>D</b>	Long 13	]	
John Alan Richter Receiving	4-6-0 TAR	No.	59 1 <b>Yards</b>	5 YAC	52 TD	1 Long	Passing Josh Holst Receiving	<b>C-A-</b> 5-8-0 <b>TAR</b>	I Y ) 3 No.	ds T 32 Yards	<b>D</b> 0 <b>YA</b>	Long 13 AC	TD	Sack 0 Long
John Alan Richter <b>Receiving</b> Jerjuan Newton	4-6-0 <b>TAR</b> 2	<b>No.</b> 1	59 1 <b>Yards</b> 52	5 <b>YAC</b> 15	52 TD 1	1 <b>Long</b> 52	Passing Josh Holst Receiving Trayvon Rudolph	C-A-I 5-8-0 TAR 3	I Y ) 3 No. 3	<b>ds T</b> 32 <b>Yards</b> 19	р О УА 1(	Long 13 AC	<b>J</b> <b>TD</b> 0	Sack 0 Long 13
John Alan Richter Receiving Jerjuan Newton Anthony Torres	4-6-0 <b>TAR</b> 2 1	<b>No.</b> 1	59 1 Yards 52 4	5 <b>YAC</b> 15 0	52 TD 1 0	1 <b>Long</b> 52 4	Passing Josh Holst Receiving Trayvon Rudolph Dane Pardridge	<b>C-A-</b> 5-8-0 <b>TAR</b> 3 2	I Y No. 3 1	<b>ds T</b> 32 <b>Yards</b> 19 7	<b>D</b> 0 <b>YA</b> 1( -1	Long 13 AC 0	<b>J</b> TD 0 0	<b>Sack</b> 0 <b>Long</b> 13 7
John Alan Richter Receiving Jerjuan Newton Anthony Torres Connor Walendzak Sevaughn Clark	4-6-0 <b>TAR</b> 2 1 1	<b>No.</b> 1 1 1	59 1 Yards 52 4 2	5 <b>YAC</b> 15 0 4	52 TD 1 0 0	1 <b>Long</b> 52 4 2	Passing Josh Holst Receiving Trayvon Rudolph Dane Pardridge Cam Thompson	C-A-I 5-8-0 TAR 3 2 1	I Y ) 3 No. 3 1 1	ids T 32 Yards 19 7 6	<b>D</b> 0 <b>YA</b> 1( -1 0	Long 13 AC 0	<b>TD</b> 0 0 0	Sack 0 Long 13 7 6 0
John Alan Richter Receiving Jerjuan Newton Anthony Torres Connor Walendzak Sevaughn Clark Punting	4-6-0 TAR 2 1 1 1	No. 1 1 1 1 1	59 1 Yards 52 4 2 1	5 YAC 15 0 4 2	52 TD 1 0 0 0	1 <b>Long</b> 52 4 2 1	PassingJosh HolstReceivingTrayvon RudolphDane PardridgeCam ThompsonAndrew McElroy	C-A- 5-8-0 TAR 3 2 1 1	I Y No. 3 1 1 0	<b>ds T</b> 32 <b>Yards</b> 19 7 6 0	0 YA 10 -1 0 0	Long 13 AC 0	<b>TD</b> 0 0 0 0 0	Sack 0 Long 13 7 6 0
John Alan Richter Receiving Jerjuan Newton Anthony Torres Connor Walendzak	4-6-0 TAR 2 1 1 1 1 No.	No. 1 1 1 1 1 Yds	59 1 Yards 52 4 2 1 <b>Avg</b>	5 YAC 15 0 4 2 Long	52 TD 1 0 0 0 In20 0	1 Long 52 4 2 1 TB	PassingJosh HolstReceivingTrayvon RudolphDane PardridgeCam ThompsonAndrew McElroy	C-A- 5-8-0 TAR 3 2 1 1	I Y No. 3 1 1 0 Yds	<b>ds T</b> 32 <b>Yards</b> 19 7 6 0	<b>P</b> 0 <b>YA</b> 10 -1 0 0 <b>Lon</b>	Long 13 AC 0	<b>TD</b> 0 0 0 0 0 <b>In20</b>	Sack 0 Long 13 7 6 0
John Alan Richter Receiving Jerjuan Newton Anthony Torres Connor Walendzak Sevaughn Clark Punting Emilio Duran	4-6-0 <b>TAR</b> 2 1 1 1 <b>No.</b> 2	No. 1 1 1 1 1 Yds	59 1 Yards 52 4 2 1 Avg 46.0	5 YAC 15 0 4 2 Long 49	52 TD 1 0 0 0 In20 0	1 Long 52 4 2 1 TB 0	PassingJosh HolstReceivingTrayvon RudolphDane PardridgeCam ThompsonAndrew McElroyPunting	C-A-I 5-8-0 TAR 3 2 1 1 1 No.	I Y No. 3 1 1 0 Yds	ds T 32 19 7 6 0 <b>Avg</b>	р О ЧА 10 -1 0 0 <b>Lon</b>	Long 13 AC 0 1 1 1 1 1 1 1 1 1 1 1 1 1 1 1 1 1 1	<b>TD</b> 0 0 0 0 0 <b>In20</b>	Sack 0 13 7 6 0 <b>TB</b>
John Alan Richter Receiving Jerjuan Newton Anthony Torres Connor Walendzak Sevaughn Clark Punting Emilio Duran	4-6-0 <b>TAR</b> 2 1 1 1 <b>No.</b> 2	No. 1 1 1 1 1 Yds	59 1 Yards 52 4 2 1 Avg 46.0	5 YAC 15 0 4 2 Long 49	2 7 1 0 0 0 <b>In20</b> 0 1	1 Long 52 4 2 1 TB 0	PassingJosh HolstReceivingTrayvon RudolphDane PardridgeCam ThompsonAndrew McElroyPuntingPunt Returns	C-A-I 5-8-0 TAR 3 2 1 1 1 No. No.	I Y No. 3 1 1 0 Yds	ds         T           32         7           19         7           6         0           Avg           Yards	7 <b>D</b> 0 10 -1 0 0 <b>Lon</b>	Long 13 13 0 0 1 1 0 1 1 0 1 0 1 1 0 1 1 0 1 1 0 1	<b>TD</b> 0 0 0 0 <b>In20</b>	Sack 0 13 7 6 0 TB
John Alan Richter Receiving Jerjuan Newton Anthony Torres Connor Walendzak Sevaughn Clark Punting Emilio Duran Punt Returns	4-6-0 TAR 2 1 1 1 No. 2 No.	No. 1 1 1 1 1 Yds	59 1 Yards 52 4 2 1 <b>Avg</b> 46.0 Yards	5 YAC 15 0 4 2 Long 49 TD	2 7 1 0 0 0 <b>In20</b> 0 1	1 Long 52 4 2 1 TB 0 Long	PassingJosh HolstReceivingTrayvon RudolphDane PardridgeCam ThompsonAndrew McElroyPuntingPunt ReturnsDane PardridgeKick Returns	C-A- 5-8-0 TAR 3 2 1 1 No. No. 1 No.	I Y No. 3 1 1 0 Yds	ds         T           32         7           19         7           6         0           Avg         7           Yards         2           Yards         2           Yards         3	<b>D</b> 0 10 -1 0 0 <b>Lon</b> 1	Long 13 AC 0 19 19 19 19 19 19 19 19 19 19 10 10 10 10 10 10 10 10 10 10 10 10 10	1 0 0 0 0 0 1n20	Sack 0 13 7 6 0 <b>TB</b> 0 <b>TB</b> 0 2 0 0 0
John Alan Richter Receiving Jerjuan Newton Anthony Torres Connor Walendzak Sevaughn Clark Punting Emilio Duran Punt Returns Kick Returns	4-6-0 TAR 2 1 1 1 1 No. 2 No. No.	No. 1 1 1 1 1 Yds	59 1 Yards 52 4 2 1 <b>Avg</b> 46.0 Yards	5 YAC 15 0 4 2 Long 49 TD TD	2 7 1 0 0 0 <b>In20</b> 0 1	1 Long 52 4 2 1 TB 0 Long	PassingJosh HolstReceivingTrayvon RudolphDane PardridgeCam ThompsonAndrew McElroyPuntingPunt ReturnsDane PardridgeKick ReturnsCam Thompson	C-A- 5-8-0 TAR 3 2 1 1 No. No. 1 No. 1 No. 1	I Y No. 3 1 1 0 Yds	ds         T           32         19           19         7           6         0           Avg           Yards           2           Yards           33	<b>P</b> 0 <b>YA</b> 10 -1 0 0 <b>Lon</b> 1	Long 13 AC 0 13 0 0 13 0 0 13 0 0 13 0 0 13 0 0 13 0 0 13 0 0 13 0 0 13 0 0 0 0 0 0 0 0 0 0 0 0 0	1 0 0 0 0 0 1n20	Sack           0           Long           13           7           6           0           TB           2           ong           33
John Alan Richter Receiving Jerjuan Newton Anthony Torres Connor Walendzak Sevaughn Clark Punting Emilio Duran Punt Returns Kick Returns Tackles	4-6-0 TAR 2 1 1 1 1 No. 2 No. No.	No. 1 1 1 1 Yds 92	59 1 Yards 52 4 2 1 <b>Avg</b> 46.0 Yards Yards	5 YAC 15 0 4 2 Long 49 TD TD	2 7D 1 0 0 1n20 0 1n20	1 Long 52 4 2 1 TB 0 Long	PassingJosh HolstReceivingTrayvon RudolphDane PardridgeCam ThompsonAndrew McElroyPuntingPunt ReturnsDane PardridgeKick Returns	C-A- 5-8-0 TAR 3 2 1 1 No. No. 1 No.	Y           0         3           1         1           0         Yds	ds         T           32         7           19         7           6         0           Avg         7           Yards         2           Yards         2           Yards         3	<b>P</b> 0 <b>YA</b> 10 -1 0 0 <b>Lon</b> 1	Long 13 AC 0 1 9 9 9 9 9 9 9 9 9 9 9 9 9 9 9 9 9 9	1 0 0 0 0 0 1n20	Sack 0 13 7 6 0 <b>TB</b> 0 <b>TB</b> 0 2 0 ng
John Alan Richter Receiving Jerjuan Newton Anthony Torres Connor Walendzak Sevaughn Clark Punting Emilio Duran Punt Returns Kick Returns Tackles Emmanuel McNeil-Wa	4-6-0 TAR 2 1 1 1 1 No. 2 No. No.	No. 1 1 1 1 Yds 92	59 1 Yards 52 4 2 1 <b>Avg</b> 46.0 Yards Yards Yards	5 YAC 15 0 4 2 Long 49 TD TD Sa 0	2 7 1 0 0 1 0 0 1 0 0 1 2 0 1 2 0 1 2 0 1 1 0 0 1 1 0 0 1 1 0 0 0 1 1 0 0 0 1 1 0 0 0 0 0 1 1 0	1 Long 52 4 2 1 TB 0 cong TFL 0.0	PassingJosh HolstReceivingTrayvon RudolphDane PardridgeCam ThompsonAndrew McElroyPuntingPunt ReturnsDane PardridgeKick ReturnsCam ThompsonTacklesChristian Fuhrman	C-A-I 5-8-0 TAR 3 2 1 1 No. No. 1 No. 1 No. 1 UA-	Y           0         3           1         1           0         Yds	ds         T           32         7           19         7           6         0           Avg           Yards           2           Yards           33           Total	<b>P</b> 0 <b>YA</b> 10 -1 0 0 <b>Lon</b> 1	Long 13 AC 0 13 AC 0 0 7 0 7 0 0 7 0 0 5 3 3 4 5 5 5 5 5 5 5 5 5 5 5 5 5	1 0 0 0 0 0 1n20	Sack 0 Long 13 7 6 0 TB 7 7 8 0 0 5 0 9 33 TFL 0.0
John Alan Richter Receiving Jerjuan Newton Anthony Torres Connor Walendzak Sevaughn Clark Punting Emilio Duran Punt Returns Kick Returns Tackles Emmanuel McNeil-Wa Avery Smith	4-6-0 TAR 2 1 1 1 No. 2 No. No. L rrren	No. 1 1 1 Yds 92 JA-A 5-0 3-0	59 1 Yards 52 4 2 1 <b>Avg</b> 46.0 Yards Yards Yards 5 3	5 YAC 15 0 4 2 Long 49 TD TD Sa 0 0 0	2 7 1 0 0 1 0 0 1 0 0 1 2 0 1 0 0 1 2 0 0 1 0 0 0 1 0 0 0 0	1 Long 52 4 2 1 TB 0 ong TFL 0.0 0.0	PassingJosh HolstReceivingTrayvon RudolphDane PardridgeCam ThompsonAndrew McElroyPuntingPuntingCam PardridgeKick ReturnsCam ThompsonTacklesChristian FuhrmanJacob Finley	C-A-I 5-8-0 TAR 3 2 1 1 No. 1 No. 1 No. 1 No. 1 UA- 0 1-0 1-0	Y           0         3           1         1           0         Yds	ds         T           32         7           32         7           19         7           6         0           Avg         7           Yards         2           Yards         33           Total         1           1         1	<b>P</b> 0 <b>YA</b> 10 -1 0 0 <b>Lon</b> 1	Long 13 AC 0 13 AC 0 7 7 7 7 7 0 7 7 0 7 7 7 0 7 7 7 7 7 7 7 7 7 7 7 7 7	1 0 0 0 0 0 1n20	Sack 0 Long 13 7 6 0 TB 0 0 0 0 0 0 0 0 0 0 0 0 0
John Alan Richter Receiving Jerjuan Newton Anthony Torres Connor Walendzak Sevaughn Clark Punting Emilio Duran Punt Returns Kick Returns Tackles Emmanuel McNeil-Wa Avery Smith Cavon Butler	4-6-0 TAR 2 1 1 1 No. 2 No. No. L rren	No. 1 1 1 Yds 92 JA-A 5-0 3-0 2-1	59 1 Yards 52 4 2 1 Avg 46.0 Yards Yards Yards Total 5 3 3 3	5 YAC 15 0 4 2 Long 49 TD TD 5 6 0 0 0 0 0 0 0 0 0 0 0 0 0	2 7 1 0 0 0 1 n20 0 1 0 0 1 1 0 0 0 1 0 0 0 0 1 0 0 0 0	1 Long 52 4 2 1 <b>TB</b> 0 .ong .ong TFL 0.0 0.0 1.0	PassingJosh HolstReceivingTrayvon RudolphDane PardridgeCam ThompsonAndrew McElroyPuntingPuntingCam PardridgeKick ReturnsCam ThompsonTacklesChristian FuhrmanJacob FinleyJashon Prophete	C-A-I 5-8-0 TAR 3 2 1 1 No. No. 1 No. 1 No. 1 UA- 1-0 1-0 1-0 1-0	Y           0         3           1         1           0         Yds	ds         T           32         19           19         7           6         0           Avg         1           Yards         33           Total         1           1         1           1         1	<b>P</b> 0 <b>YA</b> 10 -1 0 0 <b>Lon</b> 1	Long 13 AC 0 9 9 9 9 9 9 9 9 9 9 9 9 9	1 0 0 0 0 0 1n20	Sack 0 Long 13 7 6 0 0 TB 2 0 0 0 33 33 TFL 0.0 0.0
John Alan Richter Receiving Jerjuan Newton Anthony Torres Connor Walendzak Sevaughn Clark Punting Emilio Duran Punt Returns Kick Returns Tackles Emmanuel McNeil-Wa Avery Smith	4-6-0 TAR 2 1 1 1 No. 2 No. No. L rrren	No. 1 1 1 Yds 92 JA-A 5-0 3-0	59 1 Yards 52 4 2 1 <b>Avg</b> 46.0 Yards Yards Yards 5 3	5 YAC 15 0 4 2 Long 49 TD TD 5 6 0 0 0 0 0 0 0 0 0 0 0 0 0	2 7 1 0 0 1 0 0 1 0 0 1 2 0 1 0 0 1 2 0 0 1 0 0 0 1 0 0 0 0	1 Long 52 4 2 1 TB 0 ong TFL 0.0 0.0	PassingJosh HolstReceivingTrayvon RudolphDane PardridgeCam ThompsonAndrew McElroyPuntingPuntingCam PardridgeKick ReturnsCam ThompsonTacklesChristian FuhrmanJacob Finley	C-A-I 5-8-0 TAR 3 2 1 1 No. 1 No. 1 No. 1 No. 1 UA- 0 1-0 1-0	Y           0         3           1         1           0         Yds	ds         T           32         7           32         7           19         7           6         0           Avg         7           Yards         2           Yards         33           Total         1           1         1	<b>P</b> 0 <b>YA</b> 10 -1 0 0 <b>Lon</b> 1	Long 13 AC 0 13 AC 0 7 7 7 7 7 0 7 7 0 7 7 7 0 7 7 7 7 7 7 7 7 7 7 7 7 7	1 0 0 0 0 0 1n20	Sack 0 Long 13 7 6 0 TB 0 2 0 0 33 TFL 0.0 0.0





## 3rd Quarter

(15:00) #99 A.Bullock kickoff 55 yards to the TOL10 #8 Z.Lang return 16 yards to the TOL26 (#37 J.Rattin) PENALTY TOL Personal Foul 13 yards from TOL26 to TOL13.

#### Toledo drive starts at 14:56

- 1-10 TOL13 (14:56) No Huddle-Shotgun #20 S.Clark rush middle for 7 yards gain to the TOL20 (#97 R.Williams).
- 2-3 TOL20 (14:27) No Huddle-Shotgun #20 S.Clark rush left for 1 yard loss to the TOL19 (#11 J.Williams).
- 3-4 TOL19 (14:01) No Huddle-Shotgun #6 J.Richter pass incomplete short left to #1 J.Newton thrown to TOL29 broken up by #5 A.Knighten.
- 4-4 TOL19 (13:57) #36 E.Duran punt 44 yards to the NIU37 fair catch by #8 D.Pardridge at NIU37.

3 plays, 6 yards, 01:06

#### NIU drive starts at 13:50

- (13:50) Timeout.
   1-10 NIU37 (13:50) No Huddle-Shotgun #15 J.Holst pass complete short right to #3 T.Rudolph caught at NIU42, for 12 yards to the NIU49, out of bounds at NIU49, 1ST DOWN.
- 1-10 NIU49 (13:20) Shotgun #15 J.Holst rush right for 0 yards to the NIU49 (#7 E.McNeil-Warren; #25 M.Hook).
- 2-10 NIU49 (12:42) Shotgun #15 J.Holst pass complete short right to #84 G.Dimopoulos caught at TOL45, for 6 yards to the TOL45 (#12 A.Smith).
- 3-4 TOL45 (12:03) Shotgun #15 J.Holst pass incomplete short right to #21 G.Williams thrown to TOL40.
- 4-4 TOL45 (12:00) #98 T.Foley punt 30 yards to the TOL15, out of bounds at TOL15.
  - 4 plays, 18 yards, 01:57

#### Toledo drive starts at 11:53

1-10 TOL15 (11:52) No Huddle-Shotgun #24 C.Walendzak rush right for 6 yards gain to the TOL21 (#15 S.Banner) PENALTY NIU X6 Personal Foul 15 yards from TOL21 to TOL36, 1ST DOWN.

- 1-10 TOL36 (11:38) No Huddle-Shotgun #6 J.Richter pass incomplete short left to #1 J.Newton thrown to NIU45.
- 2-10 TOL36 (11:32) No Huddle-Shotgun #24 C. Walendzak rush middle for 4 yards gain to the TOL40 (#44 C. Fuhrman; #1 J. Prophete).
- 3-6 TOL40 (11:06) No Huddle-Shotgun #6 J.Richter pass incomplete short left to #2 J.Vandeross III thrown to NIU42.
- 4-6 TOL40 (10:59) #36 E.Duran punt 45 yards to the NIU15 fair catch by #8 D.Pardridge at NIU15.
  - 4 plays, 25 yards, 00:59

### NIU drive starts at 10:54

(10:54) Timeout.

- 1-10 NIU15 (10:54) Shotgun #21 G.Williams rush middle for 4 yards gain to the NIU19 (#31 D.Bolden; #5 J.Barrow).
- 2-6 NIU19 (10:14) Shotgun #15 J.Holst pass complete short left to #8 D.Pardridge caught at NIU19, for 7 yards to the NIU26 (#7 P18 E.McNeil-Warren), 1ST DOWN.
- 1-10 NIU26 (09:54) No Huddle-Shotgun #21 G.Williams rush middle for 6 yards gain to the NIU32 (#25 M.Hook).
- 2-4 NIU32 (09:14) No Huddle-Shotgun #21 G.Williams rush right for 4 yards loss to the NIU28 (#4 D.Holt).
- 3-8 NIU28 (08:32) No Huddle-Shotgun #15 J.Holst pass complete short middle to #0 C.Thompson caught at NIU40, for 30 yards to the P19 TOL42 (#7 E.McNeil-Warren), 1ST DOWN.
- 1-10 TOL42 (08:02) #1 A.Brown rush middle for 1 yard loss to the TOL43 (#31 D.Bolden).
- 2-11 TOL43 (07:16) Shotgun #15 J.Holst pass incomplete short left to #21 G.Williams thrown to TOL40.
- 3-11 TOL43 (07:13) Shotgun #15 J.Holst pass incomplete short right to #8 D.Pardridge thrown to TOL35.
- 4-11 TOL43 (07:08) #98 T.Foley punt 35 yards to the TOL08 fair catch by #33 B.Hammer at TOL08.
  - 8 plays, 42 yards, 03:53

## Toledo drive starts at 07:01

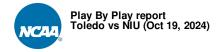
1-10 TOL08 (07:00) No Huddle-Shotgun #24 C.Walendzak rush left for 3 yards gain to the TOL11 (#97 R.Willian	s: #10 D Taylor)
2-7 TOL11 (06:30) No Huddle Shotgun #24 O. Walchdzak Hush left to 9 yards gain to the FOLT (#37 H. Willah	
3-7 TOL11 (06:26) No Huddle Cholgun #6 J.Richter pass complete short right to #2 J.Vandeross III caught at T	
TOL19 (#1 J.Prophete), 1ST DOWN.	
1-10 TOL19 (05:50) No Huddle-Shotgun #24 C.Walendzak rush left for 28 yards gain to the TOL47 (#9 N.Valcar	cel), out of bounds, 1ST R8
DOWN.	
1-10 TOL47 (05:31) No Huddle-Shotgun #6 J.Richter pass incomplete short left to #81 E.Holley thrown to NIU41	OR burried by #5
A.Knighten.	QB humed by #5
2-10 TOL47 (05:27) No Huddle-Shotgun #6 J.Richter pass complete short left to #2 J.Vandeross III caught at NI	144 for 0 yards to the
	J44, IOI 9 yards to the
NIU44 (#1 J.Prophete), out of bounds.	
3-1 NIU44 (05:01) No Huddle-Shotgun #20 S.Clark rush middle for 2 yards gain to the NIU42 (#57 M.Hensley)	
1-10 NIU42 (04:24) No Huddle-Shotgun #20 S.Clark rush middle for 5 yards gain to the NIU37 (#32 Q.Urwiler; #	
2-5 NIU37 (03:55) No Huddle-Shotgun #6 J.Richter pass incomplete short middle to #84 T.Zsiros thrown to NIL	J22 PENALTY NIU X10
Holding (#1 J.Prophete) 10 yards from NIU37 to NIU27, 1ST DOWN. NO PLAY.	
1-10 NIU27 (03:50) No Huddle-Shotgun #6 J.Richter pass incomplete deep left to #9 L.Stephens thrown to NIU0	0 PENALTY NIU Pass X11
Interference (#1 J.Prophete) 15 yards from NIU27 to NIU12, 1ST DOWN. NO PLAY.	
(03:45) Timeout by TOL.	
1-10 NIU12 (03:41) No Huddle-Shotgun #24 C. Walendzak rush middle for 2 yards gain to the NIU10 (#0 S.Gill-F	
2-8 NIU10 (03:10) No Huddle-Shotgun #6 J.Richter pass complete short left to #1 J.Newton caught at NIU08, f	or 6 yards to the NIU04
(#5 A.Knighten).	
3-2 NIU04 (02:27) No Huddle-Shotgun #6 J.Richter pass incomplete short right to #34 C.Jones thrown to NIU0	
4-2 NIU04 (02:25) #45 D.Cunanan field goal attempt from 22 yards GOOD (H: #36 E.Duran, LS: #40 J.Roe), c	ock 02:22.
Toledo 10, NIU 6.	

# 12 plays, 88 yards, 04:39

#### (02:22) #48 M.Denning kickoff 65 yards to the NIU00, Touchback.

#### NIU drive starts at 02:22

- 1-10 NIU25 (02:21) Shotgun #15 J.Holst pass complete short middle to #80 J.Appleget caught at NIU25, for 11 yards to the NIU36 (#46 P20 J.Peters; #12 A.Smith), 1ST DOWN.
- 1-10 NIU36 (01:44) Shotgun #1 A.Brown rush middle for 2 yards gain to the NIU38 (#59 M.Poynter; #25 M.Hook).
- 2-8 NIU38 (01:06) Shotgun #1 A.Brown rush left for 1 yard loss to the NIU37 (#5 J.Barrow).
- 3-9 NIU37 (00:20) Shotgun #15 J.Holst pass incomplete short right to #0 C.Thompson thrown to NIU48 broken up by #6 E.Blake.
- 4-9 NIU37 (00:16) #98 T.Foley punt 28 yards to the TOL35 fair catch by #33 B.Hammer at TOL35.



#### Toledo drive starts at 00:10

# 4 plays, 12 yards, 02:12

1-10 TOL35 (00:09) No Huddle-Shotgun #6 J.Richter pass complete short right to #10 J.Dottin caught at TOL40, for 12 yards to the TOL47 (#2 J.Byrd), 1ST DOWN. (12:11) Timeout.

Time				1st D	owns		Conve	rsions			
Summary	Score	Poss	R	Р	Х	Т	3rd	4td	Rushing	Passing	Penalties
Toledo	3	06:58	2	2	3	7	2-5	0-0	9-56	4-10-0-35	1-13
NIU	0	08:02	0	4	0	4	1-4	0-0	7-6	5-9-0-66	3-40





THIRD QUARTER									TOL				NIU		
Score									3				0		
FIRST DOWNS									7				4		
RUSHES-YARDS (NE	T)								9-56				7-6		
PASSING YDS (NET)									35				66		
Passes Cmp-Att-Int									4-10-0				5-9-0	)	
TOTAL OFFENSE PL	AYS-YA	RDS							19-91				16-7	2	
Fumble Returns-Yards									0-0				0-0		
Punt Returns-Yards									0-0				0-0		
Kickoff Returns-Yards									1-16				0-0		
Interception Returns-Y	ards								0-0				0-0		
Punts (Number-Avg)									2-44.5				3-31.	0	
Fumbles-Lost									0-0				0-0		
Penalties-Yards									1-13				3-40	)	
Possession Time									06:58				08:02	2	
Third-Down Conversion	าร								2 of 5				1 of	4	
Fourth-Down Conversion	ons								0 of 0				0 of	0	
Red-Zone Scores-Char	nces								2-2				0-0		
		TOLI	EDO							NI	U				
Rushing	No.	Gain	Loss	Net	TD	Lg	Avg	Rushing	No.	Gain	Loss	Net	TD	Lg	Avg
Connor Walendzak	5	43	0	43	0	28	8.6	Gavin Williams	3	10	4	6	0	6	2.0
Sevaughn Clark	4	14	1	13	0	7	3.2	Antario Brown	3	2	2	0	0	2	0.0
								Josh Holst	1	0	0	0	0	0	0.0
Passing	C-A	-1	Yds	TD	Long	3	Sack	Passing	C-A-	I Y	′ds 1	D	Long	g	Sack
John Alan Richter	4-10	-0	35	0	12		0	Josh Holst	5-9-0	)	66	0	30		0
Receiving	TAR	No.	Yards	YA	C T	TD	Long	Receiving	TAR	No.	Yards	YA	C	TD	Long
Junior Vandeross III	3	2	17	0		0	9	Cam Thompson	2	1	30	18	8	0	30
Jaden Dottin	1	1	12	7		0	12	Trayvon Rudolph	1	1	12	7	,	0	12
Jerjuan Newton	3	1	6	4		0	6	Jake Appleget	1	1	11	1	1	0	11
Eric Holley	2	0	0	0		0	0	Dane Pardridge	2	1	7	7	7	0	7
Punting	No.	Yds	Avg	Lon	g	In20	тв	Punting	No.	Yds	Avg	Lor	ng	In20	тв
Emilio Duran	2	89	44.5	45	-	1	0	Tom Foley	3	93	31.0	35	;	2	0
Punt Returns	No.		Yards	1	D	L	.ong	Punt Returns	No.		Yards	-	TD	L	.ong
Kick Returns	No.		Yards	٦	D		.ong	Kick Returns	No.		Yards	-	TD		.ong
Zy'marion Lang	1		16		0		16								•
Tackles	l	JA-A	Tota		Sacks	3	TFL	Tackles	UA-	Α	Total	5	Sacks		TFL
Emmanuel McNeil-Wa	rren	2-1	3		0.0		0.0	Jashon Prophete	2-1		3		0.0		0.0
Maxen Hook		1-2	3		0.0		0.0	Amariyun Knighten	1-1		2		0.0		0.0
Avery Smith		1-1	2		0.0		0.0	Roy Williams	1-1		2		0.0		0.0
Daniel Bolden		1-1	2		0.0		1.0	Christian Fuhrman	0-1		1		0.0		0.0
Qtr Time Scoring F															V-H





NC		ay By Play report Date: Oct 19, Site: DeKalb, Il Stadium: Huskie Sta Attendance: 1	linois adium
		4th Quarter	
1-10 2-10	TOL47 TOL47	(15:00) No Huddle-Shotgun #24 C.Walendzak rush middle for 0 yards to the TOL47 (#11 J.Williams). (14:28) No Huddle-Shotgun #6 J.Richter pass complete short left to #2 J.Vandeross III caught at NIU38, for 15 yards to the NIU38 (#3 J.Finley), out of bounds, 1ST DOWN.	P13
-	NIU38 NIU38	(13:53) No Huddle-Shotgun #20 S.Clark rush middle for 0 yards to the NIU38 (#32 Q.Urwiler). (13:16) No Huddle-Shotgun #6 J.Richter pass complete short middle to #2 J.Vandeross III caught at NIU36, for 4 yards to the NIU34, End Of Play.	
3-6 1-10	NIU34 NIU14	(12:45) No Huddle-Shotgun #6 J.Richter pass complete short left to #10 J.Dottin caught at NIU34, for 5 yards to the NIU29 (#3 J.Finley) PENALTY NIU Personal Foul (#3 J.Finley) 15 yards from NIU29 to NIU14, 1ST DOWN. (12:18) No Huddle-Shotgun #6 J.Richter rush left for 2 yards loss to the NIU16, out of bounds at NIU16.	X14
2-12 3-5 4-5	NIU16 NIU09 NIU09	<ul> <li>(12:11) Timeout.</li> <li>(12:03) No Huddle-Shotgun #6 J.Richter rush right for 7 yards gain to the NIU09 (#2 J.Byrd), out of bounds.</li> <li>(11:24) No Huddle-Shotgun #6 J.Richter pass incomplete short left to #9 L.Stephens thrown to NIU00.</li> <li>(11:14) #45 D.Cunanan field goal attempt from 27 yards GOOD (H: #36 E.Duran, LS: #40 J.Roe), clock 11:12.</li> </ul>	
		Toledo 13, NIU 6.	
		10 plays, 56 yards, 03:58	
		(11:12) Timeout. (11:12) #48 M.Denning kickoff 61 yards to the NIU04 #0 C.Thompson return 23 yards to the NIU27 (#15 J.Willoughby; #20 S.Smith Jr.).	
-		rts at 11:07 (41:00) Obstance #01 O Millions much reidells for Example asis to the Mill 00 (#01 D Deldes)	
2-5	NIU32	(11:06) Shotgun #21 G.Williams rush middle for 5 yards gain to the NIU32 (#31 D.Bolden). (10:30) Shotgun #15 J.Holst pass complete short left to #19 A.McElroy caught at NIU38, for 6 yards to the NIU38 (#26 B.Awls), 1ST DOWN.	P21
-	NIU38 NIU50	(10:13) Shotgun #15 J.Holst pass complete short middle to #0 C.Thompson caught at NIU50, for 12 yards to the NIU50 (#12 A.Smith), 1ST DOWN.	P22
2-8 2-13	TOL48 NIU47	<ul> <li>(09:54) Shotgun #21 G.Williams rush left for 2 yards gain to the TOL48 (#9 D.Alexander).</li> <li>PENALTY NIU False Start (#19 A.McElroy) 5 yards from TOL48 to NIU47. NO PLAY.</li> <li>(08:52) Shotgun #15 J.Holst pass incomplete short middle to #8 D.Pardridge thrown to TOL35.</li> </ul>	
	NIU47 NIU47	(08:46) Shotgun #15 J.Holst pass incomplete short right to #21 G.Williams thrown to TOL40. (08:40) #98 T.Foley punt 40 yards to the TOL13 fair catch by #33 B.Hammer at TOL13. 6 plays, 20 yards, 02:33	
		starts at 08:34	
		(08:32) No Huddle-Shotgun #20 S.Clark rush middle for 8 yards gain to the TOL21 (#15 S.Banner). (08:02) No Huddle-Shotgun #20 S.Clark rush middle for 10 yards gain to the TOL31 (#15 S.Banner; #32 Q.Urwiler), 1ST DOWN.	R15
	TOL36	(07:26) No Huddle-Shotgun #24 C.Walendzak rush middle for 5 yards gain to the TOL36 (#32 Q.Urwiler). (06:46) No Huddle-Shotgun #6 J.Richter pass incomplete deep left to #2 J.Vandeross III thrown to NIU27. (06:41) No Huddle-Shotgun #6 J.Richter pass incomplete short left to #2 J.Vandeross III thrown to TOL50 QB hurried by #9 N.Valcarcel.	
4-5	TOL36	(06:35) #36 E.Duran punt 44 yards to the NIU20 fair catch by #8 D.Pardridge at NIU20.	
NILL	drivo eta	5 plays, 23 yards, 02:05 rts at 06:29	
		(06:28) Shotgun #15 J.Holst pass complete short left to #81 G.Barnes caught at NIU24, for 4 yards to the NIU24 (#7 E.McNeil-Warren). The previous play is under automatic review - "Pass completion". PLAY OVERTURNED. (Original Play:	
2-6	NIU24	(06:28) Shotgun #15 J.Holst pass incomplete short left to #81 G.Barnes thrown to NIU24). (06:11) Shotgun #15 J.Holst pass complete short left to #8 D.Pardridge caught at NIU24, for 8 yards to the NIU32 (#31 D.Bolden), 1ST DOWN.	P23
1-10 2-9	NIU32 NIU33	(05:50) Shotgun #21 G.Williams rush left for 1 yard gain to the NIU33 (#31 D.Bolden; #4 D.Holt). (05:12) Shotgun #15 J.Holst pass complete short left to #21 G.Williams caught at NIU38, for 5 yards to the NIU38 (#5 J.Barrow).	
3-4 4-3	NIU38 NIU39	(04:44) No Huddle-Shotgun #15 J.Holst rush middle for 1 yard gain to the NIU39 (#10 D.Ragin). (04:02) Shotgun #15 J.Holst pass complete short middle to #8 D.Pardridge caught at NIU45, for 11 yards to the NIU50 (#25 M.Hook), 1ST DOWN.	P24

- 1-10 TOL50 (03:40) Shotgun #15 J.Holst pass incomplete short middle to #81 G.Barnes thrown to NIU48.
- 2-10 TOL50 (03:36) Shotgun #15 J.Holst pass incomplete short right to #8 D.Pardridge thrown to TOL46.
- (03:31) Shotgun #15 J.Holst rush middle for 9 yards gain to the TOL41 (#8 L.Dixon). The previous play is under automatic review "Short of the line to gain". PLAY OVERTURNED. (Original Play: (03:31) Shotgun #15 J.Holst rush middle for 10 3-10 TOL50 yards gain to the TOL40 (#8 L.Dixon), 1ST DOWN).
- TOL41 (02:56) No Huddle #15 J.Holst rush middle for 0 yards to the TOL41 (#25 M.Hook), TURNOVER ON DOWNS. 4-1
  - 10 plays, 39 yards, 03:35

## Toledo drive starts at 02:54

- 1-10 TOL41 (02:53) No Huddle-Shotgun #24 C.Walendzak rush left for 1 yard gain to the TOL42 (#10 D.Taylor).
- 2-9 TOL42 (02:08) No Huddle-Shotgun #24 C.Walendzak rush middle for 1 yard gain to the TOL43 (#26 J.Dolphin).
- (02:00) Timeout.
- (01:59) No Huddle-Shotgun #6 J.Richter pass incomplete short right to #1 J.Newton thrown to TOL50. 3-8 TOL43

#### TOL43 (01:56) #36 E.Duran punt 34 yards to the NIU23 fair catch by #8 D.Pardridge at NIU23.

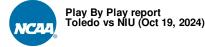
#### 3 plays, 2 yards, 01:04

NIU drive starts at 01:50

4-8

- 1-10 NIU23 (01:48) No Huddle-Shotgun #15 J.Holst sacked for loss of 1 yard to the NIU22 (#10 D.Ragin).
- 2-11 NIU22 (01:37) No Huddle-Shotgun #15 J.Holst pass incomplete short right to #81 G.Barnes thrown to NIU32.
- (01:33) Shotgun #15 J.Holst pass incomplete short left to #0 C.Thompson thrown to NIU35. 3-11 NIU22
- (01:29) Shotgun #15 J.Holst pass complete short middle to #3 T.Rudolph caught at NIU36, for 14 yards to the NIU36 (#5 P25 4-11 NIU22 J.Barrow), 1ST DOWN.
- 1-10 NIU36 (01:21) No Huddle-Shotgun #15 J.Holst pass incomplete deep right to #0 C.Thompson thrown to TOL25.
- 2-10 NIU36 (01:16) No Huddle-Shotgun #15 J.Holst pass incomplete short right to #81 G.Barnes thrown to NIU43.





- 3-10 NIU36 (01:11) No Huddle-Shotgun #15 J.Holst pass incomplete deep middle to #3 T.Rudolph thrown to TOL40 broken up by #25 M.Hook.
- 4-10 NIU36 (01:04) No Huddle-Shotgun #15 J.Holst pass incomplete short left to #3 T.Rudolph thrown to NIU46, TURNOVER ON DOWNS.

#### 8 plays, 13 yards, 00:49

#### Toledo drive starts at 01:01

1-10 NIU36 (01:01) No Huddle-Shotgun #24 C.Walendzak rush left for 1 yard gain to the NIU35 (#0 S.Gill-Howard).

(00:57) Timeout by NIU.
2-9 NIU35 (00:57) No Huddle-Shotgun #24 C.Walendzak rush left for 1 yard gain to the NIU34 (#10 D.Taylor). (00:53) Timeout by NIU.
3-8 NIU34 (00:52) No Huddle-Shotgun #24 C.Walendzak rush right for 0 yards to the NIU34 (#10 D.Taylor). (00:49) Timeout by NIU.
4-8 NIU34 (00:47) #36 E.Duran punt 24 yards to the NIU10.

3 plays, 2 yards, 00:20

#### NIU drive starts at 00:41

- 1-10 NIU10 (00:41) No Huddle-Shotgun #15 J.Holst pass incomplete deep left to #3 T.Rudolph thrown to NIU35.
- 2-10 NIU10 (00:36) Shotgun #15 J.Holst pass incomplete short middle to #8 D.Pardridge thrown to NIU25.
- 3-10 NIU10 (00:29) Shotgun #15 J.Holst pass incomplete deep left to #3 T.Rudolph thrown to NIU40.
- 4-10 NIU10 (00:24) Shotgun #15 J.Holst pass incomplete short right to #8 D.Pardridge thrown to NIU20 broken up by #21 N.Bowers QB hurried by #4 D.Holt, TURNOVER ON DOWNS. 4 plays, 0 yards, 00:24

#### Toledo drive starts at 00:17

1-G NIU10 (00:17) Kneel down by #6 J.Richter at NIU11 for loss of 1 yard.

1 plays, -1 yards, 00:17

		Time		1st Downs			Conve	ersions			
Summary	Score	Poss	R	Р	Х	Т	3rd	4td	Rushing	Passing	Penalties
Toledo	3	07:34	1	1	1	3	0-5	0-0	13-31	3-7-0-24	0-0
NIU	0	07:26	0	5	0	5	0-6	2-5	7-17	7-21-0-60	2-20





FOURTH QUARTER									TOL				NIU	I		
Score									3				0			
FIRST DOWNS									3				5			
RUSHES-YARDS (NE	T)								13-31				7-17	7		
PASSING YDS (NET)								24				60				
Passes Cmp-Att-Int									3-7-0				7-21	-0		
TOTAL OFFENSE PL	AYS-YAI	RDS							20-55				28-7	7		
Fumble Returns-Yards									0-0				0-0			
Punt Returns-Yards		0-0			0-0											
Kickoff Returns-Yards		0-0					1-23									
Interception Returns-Y	ards								0-0			0-0				
Punts (Number-Avg)									3-34.0				1-40	.0		
Fumbles-Lost									0-0				0-0			
Penalties-Yards									0-0				2-20	)		
Possession Time									07:34				07:2	6		
Third-Down Conversion	าร								0 of 5				0 of	6		
Fourth-Down Conversion	ons								0 of 0				2 of	5		
Red-Zone Scores-Chai	nces								0-1				0-0			
		TOLE	DO							N	U					
Rushing	No.	Gain	Loss	Net	TD	Lg	Avg	Rushing	No.	Gain	Loss	Net	TD	Lg	Av	
Sevaughn Clark	3	18	0	18	0	10	6.0	Josh Holst	4	10	1	9	0	9	2.2	
Connor Walendzak	7	9	0	9	0	5	1.3	Gavin Williams	3	8	0	8	0	5	2.7	
John Alan Richter	2	7	2	5	0	7	2.5									
TEAM	1	0	1	-1	0	0	-1.0									
Passing	C-A-I	Y	′ds 1	D	Long		Sack	Passing	C-A-	·I	Yds	TD	Lon	g	Sack	
John Alan Richter	3-7-0 24		24	0 15			0	Josh Holst	7-21-0 6		60	0	) 14		1	
Receiving	TAR	No.	Yards	YA	с т	D	Long	Receiving	TAR	No.	Yards	Y	AC	TD	Long	
Junior Vandeross III	4	2	19	2	2	0	15	Dane Pardridge	6	2	19	1	3	0	11	
Jaden Dottin	1	1	5	5	5	0	5	Trayvon Rudolph	5		14	0		0	14	
Larry Stephens	1	0	0	C	)	0	0	Cam Thompson	3 1		12	0		0	12	
Jerjuan Newton	1	0	0	C	)	0	0	Andrew McElroy	1	1	6	(	C	0	6	
Punting	No.	Yds	Avg	Lor	ng l	n20	тв	Punting	No.	Yds	Avg	Loi	ng	In20	тв	
Emilio Duran	3	102	34.0	44	ŀ	1	0	Tom Foley	1	40	40.0	4(	)	1	0	
Punt Returns	No.		Yards	-	TD	L	.ong	Punt Returns	No.		Yards		TD	I	ong	
Kick Returns	No.		Yards	-	TD	L	.ong	Kick Returns	No.		Yards		TD	I	ong	
								Cam Thompson	1		23		0		23	
Tackles	UA-A		Total Sack		Sacks	s TFL		Tackles	UA-A		Total	al Sacl		ks TFL		
Daniel Bolden	2-1		3		0.0		0.0	Demond Taylor	3-0		3		0.0		0.0	
D'Andre Ragin			2	1.0			1.0	Quinton Urwiler	2-1		3		0.0		0.0	
lackson Barrow 2-0			2	0.0			0.0	Jacob Finley	2-0		2		0.0		0.0	
Maxen Hook 2-0			2	0.0			0.0	Santana Banner	1-1				0.0			
Qtr Time Scoring F															V-H	

4th 11:12 TOL - #45 D.Cunanan 27 yd FG, 10-56, 03:58



