

SCORE BY QUARTERS

Team	1st	2nd	3rd	4th	Total
Northwestern	0	7	0	7	14
Iowa	3	9	28	0	40

SCORING SUMMARY

Qtr	Time	Scoring Play	V-H
1st	06:10	UI - #18 D.Stevens 24 yd FG, 10-62, 04:47	0-3
2nd	09:31	NU - #10 T.Johnson 85 yd interception return (#11 L.Akers kick), 01:38	7-3
2nd	07:07	UI - #48 M.Llewellyn SAFETY, 00:09	7-5
2nd	00:39	UI - #2 K.Johnson 26 yd rush (#18 D.Stevens kick), 5-52, 00:43	7-12
3rd	11:18	UI - #1 B.Sullivan 6 yd rush (#18 D.Stevens kick), 7-78, 03:37	7-19
3rd	08:54	UI - #21 K.Wetjen 85 yd punt return (#18 D.Stevens kick), 02:19	7-26
3rd	04:32	UI - #2 K.Johnson 41 yd rush (#18 D.Stevens kick), 8-64, 03:59	7-33
3rd	00:27	UI - #2 K.Johnson 25 yd rush (#18 D.Stevens kick), 1-25, 00:07	7-40
4th	06:39	NU - #48 D.Wagner 72 yd punt return (#11 L.Akers kick), 02:11	14-40

TIME DETAILS

Kickoff time: 02:40 PM End of Game: 05:54 PM Total elapsed: 03:14

OFFICIALS

Referee: Chris Coyle Umpire: James Shaw III Linesman: Kristopher Loving, Sr. Line judge: Rudy Studd Back judge: Josh Dascher Field judge: Raymond Daniel Side judge: Matt Kukar Center judge: Mike Stumberg Replay Official: Rick Nelson

WEATHER

Weather: Sunny 61 F Wind: East 7 mph





FULL GAME

NORTHWESTERN

RUSHING	No.	Gain	Loss	Net	TD	Lg	Avg
Cam Porter	13	50	0	50	0	10	3.8
Joseph Himon II	5	13	6	7	0	7	1.4
Jake Arthurs	1	1	0	1	0	1	1.0
Jack Lausch	3	14	18	-4	0	14	-1.3
Ryan Hilinski	1	0	4	-4	0	0	-4.0
A.J. Henning	1	0	7	-7	0	0	-7.0
Totals:	24	78	35	43	0	14	1.8

PASSING			C-A	-1	Yds	٦	D	Lo	ong	S	ack
Jack Lausch			10-19	9-2	62		0	1	21		2
Ryan Hilinski			5-8-	-0	58		0	:	21		0
	Tot	als:	15-2	7-2	120		0	1	21		2
RECEIVING			TAR	No.	Yar	ds	YA	AC	TD	L	ong
A.J. Henning			4	2	22	2	2	4	0		21
Frank Covey IV			4	2	16	6	7	7	0		12
Calvin Johnson II			2	2	13	3	0)	0		7
Joseph Himon II			2	2	9		4	1	0		10
Cam Porter			3	2	2		4	1	0		6
Thomas Gordon			1	1	21		1	1	0		21
Donnie Gray			1	1	16	6	e	6	0		16
Hayden Eligon II			1	1	12	2	e	6	0		12
Marshall Lang			4	1	5		3	3	0		5
Jake Arthurs			1	1	4		2	2	0		4
Lawson Albright			1	0	0		()	0		0
	Tot	als:	24	15	12	0	5	7	0		21
PUNTING			No.	Yds	Avg	g	Lor	ng	In2	0	тв
Luke Akers			8	371	46.	4	5	1	1		0
	Tot	als:	8	371	46.	4	5	1	1		0
RETURNS		Pun	t		Kicko	off			Inter	cep	ot
	No	Yds	s Lg	No	Yds	; I	Lg	No	o Yo	ds	Lg
Drew Wagner	2	71	72	0	0		0	0	()	0
Jake Arthurs	0	0	0	1	20	1	20	0	()	0
Theran Johnson	0	0	0	0	0		0	1	8	5	85
Totals:	2	71	72	1	20	1	20	1	8	5	85
FIELD GOALS			Qtr	Ti	me		Dist		Re	sul	t
Luke Akers			1st	10):57		50		MIS	SSE	D
KICKOFFS			No.	Ya	ards		Avg		ТВ	(ОВ
Luke Akers			3	1	91	(63.7	7	1		0
ALL-PURPOSE			Rush	Ro	v K	R	PI	R	IR	Т	otal
Theran Johnson			0	C)	0	0)	85		85
			0	0)	0	7	1	0	· ·	71
Drew Wagner			0			•	'	·	•		
Drew Wagner Cam Porter			50	2	2	0	0		0		52

Northwestern - Ryan Hilinski 1-1

Iowa - None

IOWA

RUSHING		No.	Gain	Loss	Net	TD) Lç	Avg
Kaleb Johnson		14	115	6	109	3	41	7.8
Brendan Sullivan		8	41	0	41	1	9	5.1
Kamari Moulton		6	24	0	24	0	8	4.0
Max White		4	14	0	14	0	5	3.5
Jaziun Patterson		3	11	0	11	0	5	3.7
Terrell Washington Jr.		3	5	0	5	0	3	1.7
Seth Anderson		1	0	1	-1	0	0	-1.0
	Totals:	39	210	7	203	4	41	5.2
PASSING		C	-A-I	Yds	TD	Lo	ong	Sack
Brendan Sullivan		9-	14-0	79	0	4	40	0
Cade McNamara		7-	13-1	73	0	4	12	0
	Totals:	16-	27-1	152	0	4	12	0
RECEIVING		TAF	R No.	Yard	s Y/	AC	TD	Long
Luke Lachey		5	3	17	;	3	0	10
Zach Ortwerth		4	3	14		9	0	6
Jacob Gill		4	3	6	(6	0	6
Seth Anderson		4	2	44	:	2	0	42
Kaleb Johnson		3	2	9		9	0	5
Johnny Pascuzzi		1	1	40	3	37	0	40
Jarriett Buie		1	1	14	:	2	0	14
Dayton Howard		1	1	8		0	0	8
Rusty VanWetzinga		1	0	0		0	0	0
Andrew Lentsch		1	0	0	(0	0	0
	Totals:	25	16	152	6	8	0	42
PUNTING		No.	Yds	s Avg	Lo	ng	In20) TB
Rhys Dakin		8	358		_		4	0
	Totals:	1	358	-			4	0
RETURNS	Pur	nt		Kicko	ff		Inter	rent

Rhys Dakin			8	358	44.8	5	2	4	0
	Tot	als:	8	358	44.8	5	2	4	0
RETURNS		Pun	t	ł	Kickof	f	I	nterc	ept
	No	Yds	5 Lg	No	Yds	Lg	No	Yd	s Lg
Kaden Wetjen	4	111	85	3	65	25	0	0	0
Quinn Schulte	0	0	0	0	0	0	1	8	8
Jay Higgins	0	0	0	0	0	0	1	10) 10
Totals:	4	111	85	3	65	25	2	18	8 10
FIELD GOALS		_	Qtr	T	ime	Di	st	Re	sult
Drew Stevens			1st	00	06:10		4	G	DOD
KICKOFFS			No.	o. Yards		Avg	l '	тв	OB
Drew Stevens			7	4	53	64.7	7	6	0
ALL-PURPOSE			Rush	Rc	v KR	P	R	IR	Total
Kaden Wetjen			0	0	65	11	1	0	176
Kaleb Johnson			109	9	0	()	0	118
Seth Anderson			-1	44	0	()	0	43
Brendan Sullivan			41	0	0	()	0	41





FULL GAME	NU	UI
FIRST DOWNS	11	14
Rushing	3	8
Passing	7	5
Penalty	1	1
NET YARDS RUSHING	43	203
Rushing Attempts	24	39
Average Per Rush	1.8	5.2
Rushing Touchdowns	0	4
Yards Gained Rushing	78	210
Yards Lost Rushing	35	7
NET YARDS PASSING	120	152
Completions-Attempts-Int	15-27-2	16-27-1
Average Per Attempt	4.4	5.6
Average Per Completion	8.0	9.5
Passing Touchdowns	0	0
TOTAL OFFENSE YARDS	163	355
Total offense plays	51	66
Average Gain Per Play	3.2	5.4
Fumbles: Number-Lost	1-1	0-0
Penalties: Number-Yards	5-45	3-45
PUNTS-YARDS	8-371	8-358
Average Yards Per Punt	46.4	44.8
Net Yards Per Punt	32.5	35.9
Inside 20	1	4
50+ Yards	1	2
Touchbacks	0	0
Fair catch	4	3
KICKOFF-YARDS	4-251	7-453
Average Yards Per Kickoff	62.8	64.7
Net Yards Per Kickoff	40.2	40.4
Touchbacks	40.2	6
Fair Catch Yards	0	0
Punt returns: Number-Yards-TD	2-71-1	4-111-1
	35.5	27.8
Average Per Return Kickoff returns: Number-Yds-TD	1-20-0	3-65-0
	20.0	21.7
Average Per Return Interceptions: Number-Yds-TD	1-85-1	21.7 2-18-0
Fumble Returns: Number-Yds-TD	0-0-0	0-0-0
Miscellaneous Yards	0	0-0-0
Possession Time		
	25:36 05:41	34:44
1st Quarter 2nd Quarter		09:19
	06:24	08:36
3rd Quarter	07:12	07:48
4th Quarter	06:19	09:01
Third-Down Conversions	2-12	6-17
Fourth-Down Conversions	0-0	1-1
Red-Zone Scores-Chances	0-1	2-3
Touchdowns	0	2
Field goals	0	1
Sacks By: Number-Yards	0-0	2-18
PAT Kicks	2-2	5-5
2Pts Conversions	0-0	0-0
Field Goals	0-1	1-1
Points off Turnover	7	7





FULL GAME NORTHWESTERN

#	Name		Solo	Ast	Total	Sacks-Yds	TFL-Yds	FF	FR-Yds	Int-Yds	BrUp	Blks	QBH
37	Mac Uihlein		6	4	10	0.0-0	0.5-2	0	0-0	0-0	0	0	0
21	Damon Walters		4	2	6	0.0-0	2.0-5	0	0-0	0-0	0	0	0
5	Kenny Soares Jr.		4	1	5	0.0-0	0.0-0	0	0-0	0-0	0	0	0
8	Devin Turner		3	0	3	0.0-0	0.0-0	0	0-0	0-0	0	0	0
9	Braden Turner		3	0	3	0.0-0	0.0-0	0	0-0	0-0	0	0	0
10	Theran Johnson		2	1	3	0.0-0	0.0-0	0	0-0	1-85	0	0	0
95	Najee Story		2	1	3	0.0-0	1.0-2	0	0-0	0-0	0	0	0
47	Michael Kilbane		2	1	3	0.0-0	0.0-0	0	0-0	0-0	0	0	0
97	Sean McLaughlin		2	1	3	0.0-0	0.0-0	0	0-0	0-0	0	0	0
91	Aidan Hubbard		0	3	3	0.0-0	0.5-1	0	0-0	0-0	0	0	1
0	Coco Azema		2	0	2	0.0-0	0.0-0	0	0-0	0-0	0	0	0
33	Braydon Brus		2	0	2	0.0-0	0.0-0	0	0-0	0-0	0	0	0
6	Robert Fitzgerald		2	0	2	0.0-0	0.0-0	0	0-0	0-0	0	0	0
14	Joe DeHaan		2	0	2	0.0-0	0.0-0	0	0-0	0-0	0	0	0
94	Reginald Pearson		1	1	2	0.0-0	1.0-1	0	0-0	0-0	0	0	0
41	Jaylen Pate		1	1	2	0.0-0	0.0-0	0	0-0	0-0	0	0	0
57	Greyson Metz		1	1	2	0.0-0	0.0-0	0	0-0	0-0	0	0	0
13	Josh Fussell		1	1	2	0.0-0	0.0-0	0	0-0	0-0	0	0	0
88	Marshall Lang		1	0	1	0.0-0	0.0-0	0	0-0	0-0	0	0	0
12	Evan Smith		1	0	1	0.0-0	0.0-0	0	0-0	0-0	0	0	0
38	Noah Taylor		1	0	1	0.0-0	0.0-0	0	0-0	0-0	0	0	0
71	Ben Wrather		1	0	1	0.0-0	0.0-0	0	0-0	0-0	0	0	0
40	Jason Reynolds II		1	0	1	0.0-0	0.0-0	0	0-0	0-0	0	0	0
98	Hank Knez		0	1	1	0.0-0	0.0-0	0	0-0	0-0	0	0	0
18	Garner Wallace		0	1	1	0.0-0	0.0-0	0	0-0	0-0	0	0	0
		Totals	45	20	65	0.0-0	5.0-11	0	0-0	1-85	0	0	1

IOWA

#	Name	Solo	Ast	Total	Sacks-Yds	TFL-Yds	FF	FR-Yds	Int-Yds	BrUp	Blks	QBH
34	Jay Higgins	5	3	8	0.0-0	0.0-0	0	0-0	1-10	0	0	0
10	Nick Jackson	1	5	6	0.5-6	0.5-6	0	0-0	0-0	1	0	1
29	Sebastian Castro	3	1	4	0.0-0	0.0-0	0	0-0	0-0	0	0	0
49	Ethan Hurkett	2	2	4	0.0-0	1.0-7	0	0-0	0-0	0	0	0
8	Deshaun Lee	2	2	4	0.0-0	0.0-0	0	0-0	0-0	0	0	0
30	Quinn Schulte	2	1	3	0.0-0	0.0-0	0	0-0	1-8	1	0	0
94	Yahya Black	1	2	3	0.0-0	1.0-1	0	0-0	0-0	0	0	0
95	Aaron Graves	1	2	3	0.0-0	1.0-4	0	0-0	0-0	0	0	0
45	Deontae Craig	0	3	3	0.0-0	0.0-0	0	0-0	0-0	0	0	0
6	Zach Lutmer	2	0	2	0.0-0	0.0-0	0	0-0	0-0	0	0	0
27	Jermari Harris	2	0	2	0.0-0	1.0-4	0	0-0	0-0	1	0	0
48	Max Llewellyn	1	0	1	1.0-6	1.0-6	0	0-0	0-0	0	0	1
43	Karson Sharar	1	0	1	0.0-0	1.0-2	0	0-0	0-0	0	0	0
2	TJ Hall	1	0	1	0.0-0	0.0-0	0	0-0	0-0	0	0	0
3	Jaylen Watson	1	0	1	0.0-0	0.0-0	0	0-0	0-0	0	0	0
90	Brian Allen	1	0	1	0.0-0	0.0-0	0	0-0	0-0	0	0	0
39	Luke Elkin	1	0	1	0.0-0	0.0-0	0	0-0	0-0	0	0	0
44	Kenneth Merrieweather	0	1	1	0.5-6	0.5-6	0	0-0	0-0	0	0	0
41	Jaden Harrell	0	1	1	0.0-0	0.0-0	0	0-0	0-0	0	0	0
51	Luke Gaffney	0	1	1	0.0-0	0.0-0	0	0-0	0-0	0	0	0
57	Will Hubert	0	0	0	0.0-0	0.0-0	0	1-0	0-0	0	0	0
	Tota	als 27	24	51	2.0-18	7.0-36	0	1-0	2-18	3	0	2





NORTHWESTERN

NORTH	IWESTEF	N	IOWA		
Pos	##	OFFENSE	Pos	##	OFFENSE
RB	1	Porter, Cam	QB	12	McNamara, Cade
QB	12	Lausch, Jack	WR	15	Vander Zee, Reece
WR	17	Kirtz, Bryce	RB	2	Johnson, Kaleb
OL	64	Birsa, Anthony	TE	48	Ortwerth, Zach
OL	65	Carsello, Jackson	WR	5	Gill, Jacob
WR	7	Johnson II, Calvin	OL	65	Jones, Logan
OL	70	Lovelace, Cooper	OL	67	Dunker, Gennings
OL	71	Wrather, Ben	OL	76	Elsbury, Tyler
OL	72	Tiernan, Caleb	OL	77	Colby, Connor
WR	8	Henning, A.J.	OL	78	Richman, Mason
TE	87	Gordon, Thomas	TE	85	Lachey, Luke
Pos	##	DEFENSE	Pos	##	DEFENSE
DB	10	Johnson, Theran	DB	1	Nwankpa, Xavier
DB	13	Fussell, Josh	LB	10	Jackson, Nick
DB	21	Walters, Damon	DB	27	Harris, Jermari
LB	37	Uihlein, Mac	DB	29	Castro, Sebastian
DE	41	Pate, Jaylen	DB	30	Schulte, Quinn
LB	5	Soares Jr., Kenny	LB	34	Higgins, Jay
LB	57	Metz, Greyson	DL	45	Craig, Deontae
DB	8	Turner, Devin	DL	49	Hurkett, Ethan
DL	90	Bastone, Carmine	DB	8	Lee, Deshaun
DL	91	Hubbard, Aidan	DL	94	Black, Yahya
DL	94	Pearson, Reginald	DL	95	Graves, Aaron

Northwestern

0-Azema, Coco, 11-Gray, Donnie, 11-Akers, Luke, 12-Smith, Evan, 14-DeHaan, Joe, 16-Covey IV, Frank, 18-Wallace, Garner, 2-Olges, Duke, 29-Anderson, Grissim, 3-Hilinski, Ryan, 31-Arthurs, Jake, 33-Brus, Braydon, 36-Roth, Payton, 38-Taylor, Noah, 39-Florentine, Jack, 4-Saka, Anto, 40-Reynolds II, Jason, 43-Halkyard, Will, 47-Kilbane, Michael, 48-Wagner, Drew, 53-Cameron, Jaiden, 54-Gant, Tyler, 6-Himon II, Joseph, 6-Fitzgerald, Robert, 73-McGuire, Deuce, 80-Eligon II, Hayden, 84-Welcing, Hunter, 86-Albright, Lawson, 88-Lang, Marshall, 9-Turner, Braden, 95-Story, Najee, 97-McLaughlin, Sean, 98-Knez, Hank, 99-Renner, Hunter

lowa

0-Buie, Jarriett, 1-Sullivan, Brendan, 12-Rexroth, Jaxon, 16-Heinz, Jamison, 17-Eichmann, Alex, 18-Stevens, Drew, 2-Hall, TJ, 21-Wetjen, Kaden, 22-White, Max, 23-Van Kekerix, Landyn, 26-Kolarik, Kael, 28-Moulton, Kamari, 29-Mallette, Judah, 3-Watson, Jaylen, 31-Miller, Eli, 31-DeLong, Nolan, 36-Montgomery, Jayden, 39-Elkin, Luke, 4-Entringer, Koen, 41-VanWetzinga, Rusty, 41-Harrell, Jaden, 42-Twedt, Zach, 43-Sharar, Karson, 44-Merrieweather, Kenneth, 44-Leeper, Grant, 48-Llewellyn, Max, 49-Lentsch, Andrew, 51-Gaffney, Luke, 53-Myslinski, Michael, 55-Pittman, Jeremiah, 56-DeJong, Nick, 57-Hubert, Will, 58-Pieper, Kade, 59-Lauck, Trevor, 6-Lutmer, Zach, 6-Anderson, Seth, 64-Jones, Leighton, 66-Chaplin, Jeremy, 7-Howard, Dayton, 71-Dotzler, Jack, 8-Washington Jr., Terrell, 81-Vonnahme, DJ, 82-Pascuzzi, Johnny, 86-Bowie, Jeff, 88-Large, Hayden, 9-Patterson, Jaziun, 9-Dakin, Rhys, 90-Allen, Brian, 99-Nissen, Ty





NORTHWESTERN

			Drive Sta	rted			Drive	Ended		Consu	med
Team	Qtr	Spot	Time	Obtained	l ,	Spot	Time		How lost	PI - Yds	TOP
NU	1st	NU 25	15:00	Kickoff		UI 32	10:57	Ν	lissed FG	7 - 43	04:03
NU		NU 25	06:10	Kickoff		NU 28	04:32		Punt	3 - 3	01:38
NU	2nd	NU 06	14:06	Punt		NU 24	11:09	Ir	nterception	5 - 18	02:57
NU		NU 06	07:16	Punt		NU 00	07:07		SAFETY	16	00:09
NU		NU 06	04:24	Punt		NU 13	02:09		Punt	3 - 7	02:15
NU		NU 05	01:46	Punt		NU 12	01:22		Punt	3 - 7	00:24
NU		NU 25	00:39	Kickoff		NU 35	00:00	E	nd of half	1 - 10	00:39
NU	3rd	NU 37	11:13	Kickoff		NU 39	08:54		Punt	3 - 2	02:19
NU		NU 25	08:54	Kickoff		NU 25	08:31		Punt	3 - 0	00:23
NU		NU 25	04:32	Kickoff		NU 44	00:34	Ir	nterception	7 - 19	03:58
NU		NU 25	00:27	Kickoff		NU 27	13:25		Punt	5 - 2	02:02
NU	4th	NU 25	11:13	Punt		UI 22	08:50		Fumble	5 - 53	02:23
NU		NU 31	05:39	Punt		NU 37	04:09		Punt	3 - 6	01:30
NU		NU 21	01:49	Punt		NU 25	00:58		Punt	3 - 4	00:51
Northwest	ern			Q1	Q2	Q3		Q4	H1	H2	Total
Time of po	ssession			05:41	06:24	07:12		06:19	12:05	13:31	25:36
3rd down c	onversions			0-2	1-3	1-5		0-2	1-5	1-7	2-12
Average fie	eld position			NU 25	NU 10	NU 28		NU 26	NU 14	NU 27	NU 21
4th down c	onversions			0-0	0-0	0-0		0-0	0-0	0-0	0-0

IOWA

			Drive	Started		Drive	Consumed		
Team	Qtr	Spot	Time	Obtained	Spot	Time	How lost	PI - Yds	TOP
UI	1st	UI 32	10:57	FieldGoalMissed	NU 06	06:10	*FIELD GOAL	10 - 62	04:47
UI		UI 33	04:32	Punt	NU 40	14:06	Punt	10 - 27	05:26
UI	2nd	NU 26	11:09	Interception	NU 20	09:31	Interception	3 - 6	01:38
UI		UI 45	09:25	Kickoff	NU 47	07:16	Punt	3 - 8	02:09
UI		UI 37	06:39	Kickoff	UI 45	04:24	Punt	3 - 8	02:15
UI		UI 45	02:09	Punt	NU 48	01:46	Punt	3 - 7	00:23
UI		UI 48	01:22	Punt	NU 00	00:39	*TOUCHDOWN	5 - 52	00:43
UI	3rd	UI 22	14:55	Kickoff	NU 00	11:18	*TOUCHDOWN	7 - 78	03:37
UI		UI 36	08:31	Punt	NU 00	04:32	*TOUCHDOWN	8 - 64	03:59
UI		NU 25	00:34	Interception	NU 00	00:27	*TOUCHDOWN	1 - 25	00:07
UI	4th	UI 24	13:25	Punt	UI 24	11:13	Punt	3 - 0	02:12
UI		UI 22	08:50	Fumble	UI 27	06:39	Punt	3 - 5	02:11
UI		UI 25	06:39	Kickoff	UI 26	05:39	Punt	3 - 1	01:00
UI		UI 17	04:09	Punt	UI 26	01:49	Punt	3 - 9	02:20
UI		UI 31	00:58	Punt	UI 39	00:00	End of half	2 - 8	00:58

Iowa	Q1	Q2	Q3	Q4	H1	H2	Total
Time of possession	09:19	08:36	07:48	09:01	17:55	16:49	34:44
3rd down conversions	3-5	1-5	2-3	0-4	4-10	2-7	6-17
Average field position	UI 33	UI 50	UI 44	UI 24	UI 45	UI 32	UI 38
4th down conversions	0-0	0-0	1-1	0-0	0-0	1-1	1-1





			Drive	Started		Drive	Ended	Consu	med
Team	Qtr	Spot	Time	Obtained	Spot	Time	How lost	PI - Yds	TOP
NU	1st	NU 25	15:00	Kickoff	UI 32	10:57	Missed FG	7 - 43	04:03
UI		UI 32	10:57	FieldGoalMissed	NU 06	06:10	*FIELD GOAL	10 - 62	04:47
NU		NU 25	06:10	Kickoff	NU 28	04:32	Punt	3 - 3	01:38
UI		UI 33	04:32	Punt	NU 40	14:06	Punt	10 - 27	05:26
NU	2nd	NU 06	14:06	Punt	NU 24	11:09	Interception	5 - 18	02:57
UI		NU 26	11:09	Interception	NU 20	09:31	Interception	3 - 6	01:38
UI		UI 45	09:25	Kickoff	NU 47	07:16	Punt	3 - 8	02:09
NU		NU 06	07:16	Punt	NU 00	07:07	*SAFETY	16	00:09
UI		UI 37	06:39	Kickoff	UI 45	04:24	Punt	3 - 8	02:15
NU		NU 06	04:24	Punt	NU 13	02:09	Punt	3 - 7	02:15
UI		UI 45	02:09	Punt	NU 48	01:46	Punt	3 - 7	00:23
NU		NU 05	01:46	Punt	NU 12	01:22	Punt	3 - 7	00:24
UI		UI 48	01:22	Punt	NU 00	00:39	*TOUCHDOWN	5 - 52	00:43
NU		NU 25	00:39	Kickoff	NU 35	00:00	End of half	1 - 10	00:39
UI	3rd	UI 22	14:55	Kickoff	NU 00	11:18	*TOUCHDOWN	7 - 78	03:37
NU		NU 37	11:13	Kickoff	NU 39	08:54	Punt	3 - 2	02:19
NU		NU 25	08:54	Kickoff	NU 25	08:31	Punt	3 - 0	00:23
UI		UI 36	08:31	Punt	NU 00	04:32	*TOUCHDOWN	8 - 64	03:59
NU		NU 25	04:32	Kickoff	NU 44	00:34	Interception	7 - 19	03:58
UI		NU 25	00:34	Interception	NU 00	00:27	*TOUCHDOWN	1 - 25	00:07
NU		NU 25	00:27	Kickoff	NU 27	13:25	Punt	5 - 2	02:02
UI	4th	UI 24	13:25	Punt	UI 24	11:13	Punt	3 - 0	02:12
NU		NU 25	11:13	Punt	UI 22	08:50	Fumble	5 - 53	02:23
UI		UI 22	08:50	Fumble	UI 27	06:39	Punt	3 - 5	02:11
UI		UI 25	06:39	Kickoff	UI 26	05:39	Punt	3 - 1	01:00
NU		NU 31	05:39	Punt	NU 37	04:09	Punt	3 - 6	01:30
UI		UI 17	04:09	Punt	UI 26	01:49	Punt	3 - 9	02:20
NU		NU 21	01:49	Punt	NU 25	00:58	Punt	3 - 4	00:51
UI		UI 31	00:58	Punt	UI 39	00:00	End of half	2 - 8	00:58



P1

R5

1st Quarter

Iowa wins toss and defers; NU will receive; UI will defend North end-zone.

(15:00) #18 D.Stevens kickoff 65 yards to the NU 00, Touchback. Northwestern drive starts at 15:00

Northwestern anve starts at 15		
1-10 NU 25 (15:00) Shotaun #1	C.Porter rush middle for 2 yards gain	n to the NU 27 (#94 Y.Black: #10

- 0 N.Jackson). 2-8 NU 27 (14:23) Shotgun #12 J.Lausch pass complete short left to #16 F.Covey IV caught at NU 33, for 12 yards to the NU 39 (#34 P1 J.Higgins), 1ST DOWN.
- 1-10 NU 39 (13:47) Shotgun #12 J.Lausch pass complete short right to #8 A.Henning caught at NU 40, for 21 yards to the UI 40 (#30 P2 Q.Schulte), 1ST DOWN. 1-10 UI 40 (13:08) Shotgun #8 A.Henning rush left for 7 yards loss to the UI 47 (#49 E.Hurkett). (12:25) Shotgun #12 J.Lausch rush left for 14 yards gain to the UI 33 (#8 D.Lee; #30 Q.Schulte). 2-17 UI 47 UI 33 (11:38) Shotgun #1 C.Porter rush right for 1 yard gain to the UI 32 (#45 D.Craig; #95 A.Graves) 3-3
- UI 32 (10:57) #11 L.Akers field goal attempt from 50 yards NO GOOD (H: #99 H.Renner, LS: #43 W.Halkyard), clock 10:57, End Of 4-2 Play.

lowa drive starts at 10:57

7 plays, 43 yards, 04:03

- 1-10 UI 32 (10:57) Shotgun #12 C.McNamara pass complete short left to #85 L.Lachey caught at UI 34, for 3 yards to the UI 35 (#10 T.Johnson), out of bounds. 2-7 UI 35 (10:19) Shotgun #2 K.Johnson rush right for 3 yards loss to the UI 32 (#37 M.Uihlein; #91 A.Hubbard) PENALTY UI Holding declined. 3-10 UI 32 PENALTY NU Offside (#4 A.Saka) 5 yards from UI 32 to UI 37. NO PLAY. (09:36) Shotgun #12 C.McNamara pass complete deep middle to #6 S.Anderson caught at NU 21, for 42 yards to the NU 21, 3-5 UI 37 End Of Play, 1ST DOWN.
- 1-10 NU 21 (08:52) Shotgun #2 K.Johnson rush middle for 5 yards gain to the NU 16 (#94 R.Pearson; #21 D.Walters).
- 2-5 NU 16 (08:08) Shotgun #12 C.McNamara pass incomplete short right to #6 S.Anderson thrown to NU 00.
- 3-5 NU 16 (08:01) Shotgun #12 C.McNamara pass complete short left to #5 J.Gill caught at NU 16, for 6 yards to the NU 10, out of P2 bounds at NU 10, 1ST DOWN.
- 1-G (07:31) #2 K.Johnson rush right for 0 yards to the NU 10 (#95 N.Story) NU 10
- NU 10 (06:55) Shotgun #12 C.McNamara pass complete short right to #48 Z.Ortwerth caught at NU 10, for 4 yards to the NU 06 (#8 2-G D.Turner).
- 3-G NU 06 (06:15) Shotgun #12 C.McNamara pass incomplete short right to #85 L.Lachey thrown to NU 00.
- (06:11) #18 D.Stevens field goal attempt from 24 yards GOOD (H: #99 T.Nissen, LS: #39 L.Elkin), clock 06:10. 4-G NU 06

Northwestern 0, Iowa 3. 10 plays, 62 yards, 04:47 (06:10) #18 D.Stevens kickoff 65 yards to the NU 00, Touchback. Northwestern drive starts at 06:10 1-10 NU 25 (06:09) Shotgun #12 J.Lausch pass complete short left to #8 A.Henning caught at NU 22, for 1 yard to the NU 26 (#29 S.Castro) (05:33) Shotgun #6 J.Himon II rush right for 2 yards gain to the NU 28 (#34 J.Higgins), out of bounds. 2-9 NU 26 3-7 NU 28 (04:48) Shotgun #12 J.Lausch pass incomplete short left to #8 A.Henning thrown to NU 41 broken up by #27 J.Harris. 4-7 NU 28 (04:41) #11 L.Akers punt 51 yards to the UI 21 #21 K.Wetjen return 12 yards to the UI 33 (#0 C.Azema), out of bounds. 3 plays, 3 yards, 01:38 lowa drive starts at 04:32 1-10 UI 33 (04:31) #12 C.McNamara pass complete short right to #2 K.Johnson caught at UI 30, for 4 yards to the UI 37 (#37 M.Uihlein; #41 J.Pate) 2-6 UI 37 (03:50) #6 S.Anderson rush left for 1 yard loss to the UI 36 (#21 D.Walters). UI 36 (03:07) Shotgun #12 C.McNamara pass complete short middle to #85 L.Lachey caught at UI 45, for 10 yards to the UI 46 P3 3-7 (#57 G.Metz), 1ST DOWN.

- 1-10 UI 46 (02:33) Shotgun #28 K.Moulton rush middle for 5 yards gain to the NU 49 (#9 B.Turner).
- (01:59) Shotgun #12 C.McNamara pass complete short left to #2 K.Johnson caught at NU 45, for 9 yards to the NU 40 (#8 2-5 NU 49
- D.Turner) PENALTY UI Holding declined UI Tripping (#67 G.Dunker) 15 yards from NU 49 to UI 36. NO PLAY.
- 2-20 UI 36 (01:21) Shotgun #12 C.McNamara pass incomplete short right to #2 K.Johnson thrown to UI 31.
- 3-20 UI 36 (01:21) Shotgun #12 C.McNamara pass intercepted by #13 J.Fussell at NU 37 #13 J.Fussell return 0 yards to the (#2 X4 K.Johnson) PENALTY NU Roughing The Passer (#4 A.Saka) 15 yards from UI 36 to NU 49, 1ST DOWN. NO PLAY.

1-10 NU 49 (00:44) Shotgun #28 K.Moulton rush middle for 3 yards gain to the NU 46 (#47 M.Kilbane; #95 N.Story).

2-7 NU 46 (00:17) Shotgun #28 K.Moulton rush middle for 8 yards gain to the NU 38 (#8 D.Turner), 1ST DOWN.

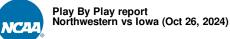
		Time		1st D	owns		Conve	ersions			
Summary	Score	Poss	R	Р	Х	Т	3rd	4td	Rushing	Passing	Penalties
Northwestern	0	05:41	0	2	0	2	0-2	0-0	5-12	3-4-0-34	2-20
Iowa	3	09:19	1	3	1	5	3-4	0-0	7-17	6-9-0-69	1-15





FIRST QUARTER								NU				UI		
Score								0				3		
FIRST DOWNS								2				5		
RUSHES-YARDS (NE	ET)							5-12				7-17	7	
PASSING YDS (NET)							34				69		
Passes Cmp-Att-Int								3-4-0				6-9-0	D	
TOTAL OFFENSE P	LAYS-YAF	DS						9-46				16-8	6	
Fumble Returns-Yard	S							0-0				0-0		
Punt Returns-Yards								0-0				1-12	2	
Kickoff Returns-Yards	6							0-0				0-0		
Interception Returns-	rards							0-0				0-0		
Punts (Number-Avg)								1-51.0				0-0.0)	
Fumbles-Lost								0-0				0-0		
Penalties-Yards								2-20				1-15	5	
Possession Time								05:41				09:1	9	
Third-Down Conversion	ons							0 of 2				3 of	4	
Fourth-Down Convers	ions							0 of 0				0 of	0	
Red-Zone Scores-Cha	ances							0-0				1-1		
	NOR	THW	ESTERM	1					IOW	Α				
Rushing	No.	Gain	Loss	Net	TD Lo	g Avg	Rushing	No.	Gain	Loss	Net	TD	Lg	Avg
Jack Lausch	1	14	0	14	0 14	4 14.0	Kamari Moulton	3	16	0	16	0	8	5.3
Cam Porter	2	3	0	3	0 2	1.5	Kaleb Johnson	3	5	3	2	0	5	0.7
Joseph Himon II	1	2	0	2	0 2	2.0	Seth Anderson	1	0	1	-1	0	0	-1.0
A.J. Henning	1	0	7	-7	0 0	-7.0								
Passing	C-A-I	۱	(ds 1	D	Long	Sack	Passing	C-A-I	Y	ds T	D	Long	g	Sack
Jack Lausch	3-4-0		34	0	21	0	Cade McNamara	6-9-0	(69 ()	42		0
Receiving	TAR	No.	Yards	YAC	С ТО	Long	Receiving	TAR	No.	Yards	YA	C	TD	Long
A.J. Henning	3	2	22	24	0	21	Luke Lachey	3	2	13	2	2	0	10
Frank Covey IV	1	1	12	6	0	12	Seth Anderson	2	1	42	C)	0	42
							Jacob Gill	1	1	6	e	6	0	6
							Zach Ortwerth	1	1	4	4	Ļ	0	4
Punting	No.	Yds	Avg	Long	g In20) ТВ	Punting	No.	Yds	Avg	Lor	ng	In20	тв
Luke Akers	1	51	51.0	51	0	0								
Punt Returns	No.		Yards	Т	D	Long	Punt Returns	No.		Yards	-	TD	L	ong
						_	Kaden Wetjen	1		12		0		12
Kick Returns	No.		Yards	Т	D	Long	Kick Returns	No.		Yards	-	TD	L	ong
Tackles	UA-A	1	Total	S	acks	TFL	Tackles	UA-A	1	Total	;	Sacks		TFL
Damon Walters	1-1		2		0.0	1.0	Jay Higgins	2-0		2		0.0		0.0
Devin Turner	2-0		2		0.0	0.0	Quinn Schulte	1-1		2		0.0		0.0
Mac Uihlein	0-2		2		0.0	0.5	Aaron Graves	0-1		1		0.0		0.0
Najee Story	1-1		2		0.0	0.0	Deontae Craig	0-1		1		0.0		0.0
, ,														-





2nd Quarter

		2nd Quarter	
1-10	NU 38	(14:59) #2 K.Johnson rush middle for 2 yards loss to the NU 40 (#95 N.Story).	
		(14:22) Shotgun #12 C.McNamara pass incomplete short middle to #85 L.Lachey thrown to NU 34.	
		(14:16) Shotgun #12 C.McNamara pass incomplete short left to #48 Z.Ortwerth thrown to NU 32.	
4-12	NU 40	(14:10) #9 R.Dakin punt 34 yards to the NU 06 fair catch by #48 D.Wagner at NU 06. 10 plays, 27 yards, 05:26	
North	nwester	n drive starts at 14:06	
1-10	NU 06	(14:03) Shotgun #1 C.Porter rush middle for 2 yards gain to the NU 08 (#34 J.Higgins; #45 D.Craig).	
2-8	NU 08	(13:23) Shotgun #12 J.Lausch pass complete short middle to #7 C.Johnson II caught at NU 15, for 7 yards to the NU 15 (#34	
. .			Be
		(12:44) Shotgun #1 C.Porter rush middle for 3 yards gain to the NU 18 (#10 N.Jackson; #8 D.Lee), 1ST DOWN. (11:59) Shotgun #12 J.Lausch pass complete short right to #1 C.Porter caught at NU 21, for 6 yards to the NU 24 (#29	R3
1-10	110 10	S.Castro).	
2-4	NU 24	(11:14) Shotgun #12 J.Lausch pass intercepted by #30 Q.Schulte at NU 34 #30 Q.Schulte return 8 yards to the NU 26 (#88	
		M.Lang).	
lawa	م مانیان	5 plays, 18 yards, 02:57	
		t arts at 11:09 (11:09) Shotgun #2 K.Johnson rush left for 2 yards gain to the NU 24 (#37 M.Uihlein).	
		(10:27) Shotgun #12 C.McNamara pass complete short right to #85 L.Lachey caught at NU 21, for 4 yards to the NU 20 (#5	
		K.Soares Jr.).	
3-4	NU 20	(09:43) Shotgun #12 C.McNamara pass intercepted by #10 T.Johnson at NU 15 #10 T.Johnson return 85 yards to the UI 00	
	UI 03	TOUCHDOWN, clock 09:31. #11 L.Akers kick attempt good (H: #99 H.Renner, LS: #43 W.Halkyard).	
	0103	Northwestern 7, Iowa 3.	
L		3 plays, 6 yards, 01:38	1
		#11 L.Akers kickoff 0 yards to the NU 35 PENALTY NU UNS: Unsportsmanlike Conduct (#10 T.Johnson) 15 yards from NU	
		35 to NU 20. NO PLAY.	
lowa	drivo e	(09:31) kickoff 60 yards to the UI 20 #21 K.Wetjen return 25 yards to the UI 45 (#12 E.Smith). tarts at 09:25	
	UI 45	(09:25) Shotgun #2 K.Johnson rush right for 3 yards gain to the UI 48 (#5 K.Soares Jr.).	
	UI 48	(08:48) Shotgun #1 B.Sullivan rush right for 3 yards gain to the NU 49, out of bounds at NU 49.	
3-4	NU 49	(08:08) Shotgun #1 B.Sullivan pass complete short left to #6 S.Anderson caught at NU 49, for 2 yards to the NU 47 (#9	
		B.Turner).	
4-2	NI 1 4 7	(07:54) Timeout by NU . (07:21) #9 R.Dakin punt 41 yards to the NU 06, out of bounds at NU 06.	
72	110 47	3 plays, 8 yards, 02:09	
		n drive starts at 07:16	
1-10	NU 06	(07:16) Shotgun #12 J.Lausch sacked for loss of 6 yards to the NU 00 (#48 M.Llewellyn). #48 M.Llewellyn SAFETY, clock	
		07:07. The previous play is under automatic review - "Runner was down by contact". PLAY OVERTURNED. (Original Play: (07:16) Shotgun #12 J.Lausch sacked for loss of 5 yards to the NU 01 (#48 M.Llewellyn)).	
		Northwestern 7, Iowa 5.	
		1 plays, -6 yards, 00:09	I
		(06:44) #11 L.Akers kickoff 61 yards to the UI 19 #21 K.Wetjen return 18 yards to the UI 37 (#33 B.Brus).	
		tarts at 06:39	
	UI 37 UI 36	(06:37) #2 K.Johnson rush middle for 1 yard loss to the UI 36 (#94 R.Pearson). (06:01) Shotgun #1 B.Sullivan pass complete short middle to #48 Z.Ortwerth caught at UI 37, for 4 yards to the UI 40 (#97	
2 11	0100	S.McLaughlin; #37 M.Uihlein).	
3-7	UI 40	(05:16) Shotgun #1 B.Sullivan rush right for 5 yards gain to the UI 45 (#0 C.Azema).	
4-2	UI 45	(04:30) #9 R.Dakin punt 49 yards to the NU 06 fair catch by #48 D.Wagner at NU 06.	
North	nweeter	3 plays, 8 yards, 02:15 n drive starts at 04:24	
		(04:24) Shotgun #6 J.Himon II rush middle for 4 yards loss to the NU 02 (#95 A.Graves).	
		(03:43) Shotgun #6 J.Himon II rush middle for 4 yards gain to the NU 06 (#34 J.Higgins).	
3-10	NU 06	(03:06) Shotgun #6 J.Himon II rush right for 7 yards gain to the NU 13 (#49 E.Hurkett).	
4.0	NIL 10	(02:58) Timeout by NU .	
4-3	NU 13	(02:17) #11 L.Akers punt 48 yards to the UI 39 #21 K.Wetjen return 6 yards to the UI 45 (#9 B.Turner), out of bounds. 3 plays, 7 yards, 02:15	
lowa	drive s	tarts at 02:09	
	UI 45	(02:06) Shotgun #1 B.Sullivan pass incomplete short right to #6 S.Anderson thrown to UI 45.	
2-10	UI 45	(02:05) Shotgun #1 B.Sullivan rush middle for 7 yards gain to the NU 48 (#47 M.Kilbane).	
3-3	NI I 48	(02:00) Timeout. (01:59) Shotgun #1 B.Sullivan pass incomplete short middle to #5 J.Gill thrown to NU 40.	
4-3	NU 48	(01:55) #9 R.Dakin punt 43 yards to the NU 05.	
		3 plays, 7 yards, 00:23	
		n drive starts at 01:46	
1-10	NU 05	(01:46) Shotgun #1 C.Porter rush middle for 2 yards gain to the NU 07 (#95 A.Graves; #10 N.Jackson). (01:42) Timeout by UI.	
2-8	NU 07	(01:42) Timeout by 01. (01:40) Shotgun #1 C.Porter rush right for 1 yard gain to the NU 08 (#34 J.Higgins; #45 D.Craig).	
		(01:38) Timeout by UI.	
3-7	NU 08	(01:36) Shotgun #1 C.Porter rush left for 4 yards gain to the NU 12 (#49 E.Hurkett; #10 N.Jackson).	
1 2	NIL 10	(01:33) Timeout by UI.	
4-3	INU 12	(01:33) #11 L.Akers punt 48 yards to the UI 40 #21 K.Wetjen return 8 yards to the UI 48 (#33 B.Brus). 3 plays, 7 yards, 00:24	
lowa	drive s	tarts at 01:22	
1-10	UI 48	(01:21) Shotgun #1 B.Sullivan pass complete short right to #7 D.Howard caught at NU 44, for 8 yards to the NU 44 (#10	

POWERED BY **Senius sports**



R4

		T.Johnson), out of bounds.	
2-2	NU 44	(01:17) Shotgun #1 B.Sullivan rush left for 9 yards gain to the NU 35 (#37 M.Uihlein), out of bounds, 1ST DOWN.	R6
1-10	NU 35	(01:10) Shotgun #1 B.Sullivan pass complete short middle to #48 Z.Ortwerth caught at NU 31, for 6 yards to the NU 29 (#37	
		M.Uihlein).	
2-4	NU 29	(00:52) Shotgun #1 B.Sullivan rush right for 3 yards gain to the NU 26, out of bounds at NU 26.	
3-1	NU 26	(00:39) Shotgun #2 K.Johnson rush middle for 26 yards gain to the NU 00 TOUCHDOWN, clock 00:39, 1ST DOWN.	R7
	NU 03	#18 D.Stevens kick attempt good (H: #99 T.Nissen, LS: #39 L.Elkin).	
		Northwestern 7, Iowa 12.	
		5 plays, 52 yards, 00:43	
		(00:39) #18 D Stevens kickoff 65 yards to the NU 00, Touchback.	

Northwestern drive starts at 00:39

1-10 NU 25 (00:39) Shotgun #1 C.Porter rush middle for 10 yards gain to the NU 35 (#10 N.Jackson), 1ST DOWN. 1 plays, 10 yards, 00:39

		Time		1st D	owns		Conve	ersions			
Summary	Score	Poss	R	Р	Х	Т	3rd	4td	Rushing	Passing	Penalties
Northwestern	7	06:24	2	0	0	2	1-3	0-0	10-23	2-3-1-13	1-15
Iowa	9	08:36	2	0	0	2	1-6	0-0	10-55	5-10-1-24	0-0



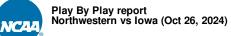


7-9

In 0.23PASSING YDS (NET)10.23PASSING YDS (NET)13Passes Cmp-Ait-Int2.3-1TOTAL OFFENSE PLAYS-YARDS2.3-1TOTAL OFFENSE PLAYS-YARDS2.3-1TOTAL OFFENSE PLAYS-YARDS0.00Punte (Numer-Yards0.00Punts (Numer-Avg)2.48.0Punts (Numer-Avg)2.48.0Punts (Numer-Avg)2.48.0Punts (Numer-Avg)2.48.0Punts (Numer-Avg)2.48.0Punts (Numer-Avg)2.48.0Punts (Numer-Avg)2.48.0Possession Time1.15Possession Time1.15Possession Time1.15Possession Time1.63NO.KosNO.KosNO.1.63Jack Lausch111Ale is a in a colspan="4">1.15Section Colspan="4">Colspan="4">1.64Auge is a colspan="4">1.63PuntingNo.YokYokYokPuntingNo. <th></th> <th>IOW</th> <th></th> <th></th> <th>9 2 10-55 24 5-10-1 20-79 0-0 2-14 2-43 1-8 4-41.8 0-0 0-0</th> <th></th> <th></th>		IOW			9 2 10-55 24 5-10-1 20-79 0-0 2-14 2-43 1-8 4-41.8 0-0 0-0		
In 0.23PASSING YDS (NET)10.23PASSING YDS (NET)13Passes Cmp-Ait-Int2.3-1TOTAL OFFENSE PLAYS-YARDS2.3-1TOTAL OFFENSE PLAYS-YARDS2.3-1TOTAL OFFENSE PLAYS-YARDS0.00Punte (Numer-Yards0.00Punts (Numer-Avg)2.48.0Punts (Numer-Avg)2.48.0Punts (Numer-Avg)2.48.0Punts (Numer-Avg)2.48.0Punts (Numer-Avg)2.48.0Punts (Numer-Avg)2.48.0Punts (Numer-Avg)2.48.0Possession Time1.15Possession Time1.15Possession Time1.15Possession Time1.63NO.KosNO.KosNO.1.63Jack Lausch111Ale is a in a colspan="4">1.15Section Colspan="4">Colspan="4">1.64Auge is a colspan="4">1.63PuntingNo.YokYokYokPuntingNo. <td></td> <td>IOW</td> <td></td> <td></td> <td>10-55 24 5-10-1 20-79 0-0 2-14 2-43 1-8 4-41.8 0-0 0-0</td> <td></td> <td></td>		IOW			10-55 24 5-10-1 20-79 0-0 2-14 2-43 1-8 4-41.8 0-0 0-0		
PASSING YDS (NET) 13 Passes Cmp-Att-Int 2:3-1 TOTAL OFFENSE PLAYS-YARDS 13:36 Fumble Returns-Yards 0-0 Fumble Returns-Yards 0-0 Interception Returns-Yards 0-0 Interception Returns-Yards 0-0 Fumble Number-Avg) 2:48.0 Fumbles-Lost 0-0 Penatlies-Yards 1:65 Ponts Returns-Yards 0-0 Fumbles-Lost 2:48.0 Pontsession Time 0-0 Ponthe-Avg) 2:48.0 Pontsession Time 0-0 Red-Topex Conversions 1:0 Fourth-Down Conversions 1:0 Reshing No. Gain Loss No. Gain Loss Net TD Lg Avg Jack Lausch 1 0 6 -6 0 0 6 -6 0 0 6 -6 0 0 6 -6 0 0 6 -6 0 0 7 1 1 5 Brendan Sullivan 5		IOW			24 5-10-1 20-79 0-0 2-14 2-43 1-8 4-41.8 0-0 0-0		
Passes Cmp.AltI-Int 2.3-1 TOTAL OFFENSE PLAYS-YARDS 13-36 Fumble Retums-Yards 00 Punt Retums-Yards 00 Punt Retums-Yards 00 Punt Retums-Yards 00 Punt Retums-Yards 2.48.0 Punts (Number-Avg) 2.48.0 Fumbles-Lost 00 Possession Time 00 Possession Time 00 Post Conversions 1.15 Fourth-Down Conversions 00 Reshing No. Gain Loss No. Rushing No. Gain Loss No. Ack Lausch 1 0 6 0 0 6.0 Jack Lausch 1 0 6 -6 0 0 6.0 Passing C-A Yds TD Long Berendan Sullivan 5 Jack Lausch 1 1 7 0 7 1 Calvin Johnson II 1 7 0 7 1 Cach Ortwerth 3 Cauro Porter		IOW			5-10-1 20-79 0-0 2-14 2-43 1-8 4-41.8 0-0 0-0)	
TOTAL OFFENSE PLAYS-YARDS 13.36 Fumble Returns-Yards 0-0 Punt Returns-Yards 0-0 Kickoff Returns-Yards 0-0 Interception Returns-Yards 248.0 Punts (Number-Avg) 248.0 Fumbles-Lost 0-0 Penalties-Yards 0-0 Fumbles-Lost 0-0 Penalties-Yards 0-0 Penalties-Yards 0-0 Fumbles-Lost 0-0 Possession Time 0-0 Possession Time 0-0 South-Down Conversions 0-0 Red-Zone Scores-Chances 0-0 Fourh-Down Conversions 0 Reshing No. Gai Cas No Agack Lausch 1 0 6 0 0 6.0 Jack Lausch 1 0 6 3 0 6.0 8 8 8 8 8 8 8 10 1 14 7 0 0 7 3 3 3 14 6 3 0 6 8		IOW			20-79 0-0 2-14 2-43 1-8 4-41.8 0-0 0-0)	
Fumble Returns-Yards 0-0 Punt Returns-Yards 0-0 Kickoff Returns-Yards 0-0 Interception Returns-Yards 2-48.0 Punts (Number-Avg) 2-48.0 Fumbles-Lost 0-0 Possession Time 0-0 Prossession Time 0-0 Possession Time 0-0 Possession Time 0-0 Red-Zone Scores-Chances 0-0 Red-Zone Scores-Chances 0-0 Rushing No. Gain Loss Net TD Lg Avg Rushing No. Gain Loss Net TD Lg Avg Ack Lausch 1 0 6 0 0 6.0 0 6.0 0 6.0 0 6.0 0 6.0 0 6.0 0 7 1.0 0.0 7 1.0 0.0 7 0.0 7 1.0 0.0 7 1.0 0.0 0.0 7 0.0 0.0 7 1.0 0.0 0.0 7 0.0 0.0 0.0		IOW			0-0 2-14 2-43 1-8 4-41.8 0-0 0-0		
Punt Returns-Yards 0-0 Kickoff Returns-Yards 0-0 Interception Returns-Yards 1-85 Punts (Number-Avg) 2-48.0 Fumbles-Lost 0-0 Penatlies-Yards 1-15 Possession Time 0-0 Possession Time 0-0 Possession Time 0-0 Fourth-Down Conversions 0-0 Red-Zone Scores-Chances 0-0 Rushing No. Gain Loss Net Rushing No. Gain Loss Net TD Lg Avg Gam Porter 6 22 0 10 3.7 Jack Lausch 1 4 7 0 7 2.3 Jack Lausch 1 0 6 6 0 6.6 0 0 7 Receiving TAR No. Yards TD Long Masch Receiving TA Gain Johnson II 1 1 7 0 0 7 2 Set Anderson 2 2 2 No. 2		IOW			2-14 2-43 1-8 4-41.8 0-0 0-0	3	
Kickoff Returns-Yards 0-0 Interception Returns-Yards 1-85 Punts (Number-Avg) 2-48.0 Fumbles-Lost 0-0 Penalties-Yards 0-0 Possession Time 06:24 Third-Down Conversions 1 of 3 Fourth-Oown Conversions 0-0 Red-Zone Scores-Chances 0-0 NO. Gain Loss Net TD Log Avg Rushing No. Gain Loss Net TD Log Avg Cam Porter 6 22 0 10 3.7 Jack Lausch 1 0 6 -6 0 0 6.0 Passing C-A-I Yds TD Long Sack Brendan Sullivan 4. Galvin Johnson II 1 1 7 0 7 1. Eceiving TA Quint Johnson II 1 1 6 3 0 6 2. 1. 2. 1. 2. 1. 2. 1. 2. 2. 1. 2.		IOW			2-43 1-8 4-41.8 0-0 0-0	3	
Interception Returns-Yards 1-85 Punts (Number-Avg) 2-48.0 Fumbles-Lost 0-0 Penalties-Yards 1-15 Possession Time 06:24 Third-Down Conversions 1 of 3 Fourth-Down Conversions 0 of 0 Red-Zone Scores-Charles NO Rushing No. No. Gain Loss Net TD Lg Avg Cam Porter 6 22 0 10 3.7 Jack Lausch 1 0 6 6 0 0 6.0 Passing C-A-I Yds TD Long Sack Brendan Sullivan 4 Receiving TAR No. Yards YAC TD Long Receiving TAR No. Yards YAC TD Long Punting No. Yds Avg Long Receiving TA Receiving TA 0 7 Sach Ortwerth 3 Dayton Howard 1 Luke Akers 2 96 48		IOW			1-8 4-41.8 0-0 0-0	3	
Punts (Number-Avg) 2-48.0 Fumbles-Lost 0-0 Penalties-Yards 1-15 Possession Time 06.24 Third-Down Conversions 1 of 3 Fourth-Down Conversions 0 of 0 Red-Zore Scores-Charles 0 No. Gain Loss Net TD Lg Avg Rushing No. Gain Loss Net TD Lg Avg Cam Porter 6 22 0 10 3.7 Jaseh Himon II 3 11 4 7 0 7 2.3 Jack Lausch 1 0 6 -6 0 0 -6 Brendan Sullivan 4 Calvin Johnson II 1 1 7 0 7 1 Brendan Sullivan 4 Calvin Johnson III 1 1 7 0 7 1 2ach Ortwerth 3 Luke Akers 2 96 48.0 48 0 0 1 1 1 6 3 0		IOW			4-41.8 0-0 0-0	3	
Fumbles-Lost 0-0 Penalties-Yards 1-15 Possession Time 06:24 Third-Down Conversions 1 of 3 Fourth-Down Conversions 0 of 0 Red-Zone Scores-Chances 0 of 0 NORTHWESTERN 0 of 0 Rushing No. Gain Loss Net TD Lg Avg Rushing No. Gain Loss Net TD Lg Avg Cam Porter 6 22 0 22 0 10 3.7 Jack Lausch 1 0 6 -6 0 0 -6.0 Passing C-A-I Yds TD Long Sack Brendan Sullivan 5 Jack Lausch 2-3-1 13 0 7 1 Receiving TA Calvin Johnson II 1 1 7 0 0 7 2 Quint Johnson II 1 1 6 3 0 6 6 Luke Akers 2 96 48.0 48 0 <td></td> <td>IOW</td> <td></td> <td></td> <td>0-0 0-0</td> <td>3</td> <td></td>		IOW			0-0 0-0	3	
Penalties-Yards 1-15 Possession Time 06:24 Third-Down Conversions 1 of 3 Fourth-Down Conversions 0 of 0 Red-Zone Scores-Chances 0 of 0 No. Gain Loss Net TD Lg Avg Rushing No. Gain Loss Net TD Lg Avg Cam Porter 6 22 0 10 3.7 State Kaleb Johnson 5 Jack Lausch 1 0 6 6 0 0 6.0		IOW			0-0		
Possession Time 06:24 Third-Down Conversions 1 of 3 Fourth-Down Conversions 0-0 Red-Zone Scores-Chances 0-0 NORTHWESTERN Rushing No. Gain Loss Net TD Log Avg Rushing NO. Rushing No. Gain Loss Net TD Long Rushing C-A-I Yds TD Long Passing C-A-I Yds TD Long Galvin Johnson II 1 1 Receiving TAR No. Yards YAC TD Long Calvin Johnson II 1 1		IOW					
Third-Down Conversions 1 of 3 Fourth-Down Conversions 0 of 0 Red-Zone Scores-Chances 0-0 NO. Rushing No. Gain Loss Net TD Lg Avg Cam Porter 6 22 0 22 0 10 3.7 Joseph Himon II 3 11 4 7 0 7 2.3 Jack Lausch 1 0 6 -6 0 0 -6.0 Passing C-A-I Yds TD Long Sack Brendan Sullivan 4 Calvin Johnson II 1 7 0 7 1 Brendan Sullivan 1 Cam Porter 1 1 7 0 0 7 2 2 Calvin Johnson II 1 1 7 0 7 1 2 2 2 1 1 2 2 6 1 1 1 1 1 1 1 1 1 1 1 1		IOW					
O of 0 Red-Zone Scores-Chances 0-0 NORTHWESTERN Rushing No. Gain Loss Net TD Lg Avg Rushing No. Gain Loss Net TD Lg Rushing No. Rushing No. Gain Loss Net TD Rushing No. Gain Loss Net TD Rushing No. Jack Lausch 1 13 O O Passing C-A-I Yds YD Long Receiving TAR No. Yards YAC TD Long Passing C-A-I Yards		IOW			08:36	;	
NO NO Rushing No. Gain Loss Net TD Lg Avg Rushing No. Gain Loss Net TD Lg Avg Avg Rushing No. Gain Loss Net TD Lg Avg Rushing No. Rushing No. Gain 14 TD Lg Avg Rushing No. Rushing No. State Jack Lausch 1 0 6 .6 0 0 6.6.0 Passing Faceixing Passing C- Avg Av		IOW			1 of 6	6	
NO. Gain Loss Net TD Lg Avg Rushing No. Gain Loss Net TD Lg Avg Cam Porter 6 22 0 22 0 10 3.7 Joseph Himon II 3 11 4 7 0 7 2.3 Jack Lausch 1 0 6 -60 0 0 -60 Brendan Sullivan 5 Passing C-AI Yds TD Long Sack Brendan Sullivan 4 Jack Lausch 2-3-1 13 0 7 1 Brendan Sullivan 4 Receiving TAR No. Yards YAC TD Long Dayton Howard 1 Calvin Johnson II 1 7 0 0 7 Luke Lachey 2 Punting No. Yds Long In20 TB Rhys Dakin 4 Punt Returns		IOW			0 of 0)	
RushingNo.GainLossNetTDLgAvgCam Porter6220220103.7Joseph Himon II31147072.3Jack Lausch106-600-6.0PassingC-A-IYdsTDLongSackJack Lausch2-3-113071Brendan Sullivan2-3-113071ReceivingTARNo.YardsYACTDLongCalvin Johnson II117007Cam Porter116306PuntingNo.YdsAvgLongDayton Howard1Luke Akers29648.04800Punt ReturnsNo.YardsTDLongRhys Dakin4Kick ReturnsNo.YardsTDLongKaden WetjenKick ReturnsNo.YardsTDLongKaden Wetjen5		IOW			0-1		
Cam Porter6220220103.7Joseph Himon II31147072.3Jack Lausch106-600-6.0PassingC-A-IYdsTDLongSackJack Lausch2-3-113071ReceivingTARNo.YardsYACTDLongGalvin Johnson II117007Cam Porter116306PuntingNo.YdsAvgLongTBLuke Akers29648.04800Punt ReturnsNo.YardsTDLongKick ReturnsNo.Yards<	G		A				
Cam Porter6220220103.7Joseph Himon II31147072.3Jack Lausch106-600-6.0PassingC-A-IYdsTDLongSackJack Lausch2-3-113071Brendan Sullivan4-Calvin Johnson II117007Calvin Johnson II116306PuntingNo.YdsAvgLongTBLuke Akers29648.04800Punt ReturnsNo.YardsTDLongKick ReturnsNo.YardsTDLongKick ReturnsNo.YardsTDLongKick ReturnsNo.YardsTDLongKick ReturnsNo.YardsTDLong	-	iain	Loss	Net	TD	Lg	Ave
Jack Lausch106-600-6.0PassingC-A-IYdsTDLongSackJack Lausch2-3-113071ReceivingTARNo.YardsYACTDLongReceivingTARNo.YardsYACTDLongCalvin Johnson II117007Cam Porter116306PuntingNo.YdsAvgLongTBLuke Akers29648.04800Punt ReturnsNo.YardsTDLongKaden WetjenKick ReturnsNo.YardsTDLongKick ReturnsNo.YardsTDLongKaden Wetjen3TDLongKaden Wetjen	3	31	3	28	1	26	5.6
PassingC-A-IYdsTDLongSackJack Lausch2-3-113071ReceivingTARNo.YardsYACTDLongReceivingTARNo.YardsYACTDLongCalvin Johnson II117007Cam Porter116306PuntingNo.YdsAvgLongTBLuke Akers29648.04800Punt ReturnsNo.YardsTDLongKick ReturnsNo.YardsTDLongKick ReturnsNo.YardsTDLongKaden Wetjen51Long	2	27	0	27	0	9	5.4
Jack Lausch2-3-113071ReceivingTARNo.YardsYACTDLongCalvin Johnson II117007Cam Porter116306PuntingNo.YdsAvgLongIn20TBLuke Akers29648.04800Punt ReturnsNo.YardsTDLongKick ReturnsNo.YardsTDLongKick ReturnsNo.YardsTDLongKick ReturnsNo.YardsTDLongKaden Wetjen3CongKick ReturnsNo							
ReceivingTARNo.YardsYACTDLongCalvin Johnson II117007Cam Porter116306PuntingNo.YdsAvgLongIn20TBLuke Akers29648.04800Punt ReturnsNo.YardsTDLongKick ReturnsNo.Kick ReturnsNo.YardsTDLongKick ReturnsNo.Kick ReturnsNo.YardsTDLongKick ReturnsNo.Kaden Wetjen3Cade McNamara1Cade McNamara1Cade McNamara117007Cam Porter116306PuntingNo.YdsAvgLongTBKick ReturnsNo.YardsTDLongKaden WetjenKaden Wetjen3Cade McNamara1Kaden Wetjen3	A-I	Y	ds T	D	Long		Sack
ReceivingTARNo.YardsYACTDLongCalvin Johnson II117007Cam Porter116306PuntingNo.YdsAvgLongIn20TBLuke Akers29648.04800Punt ReturnsNo.YardsTDLongKaden WetjenKick ReturnsNo.YardsTDLongKick ReturnsNo.YardsTDLongKaden Wetjen3AvgCongKaden Wetjen	6-0	2	20	0	8		0
Calvin Johnson II117007Cam Porter116306Cam Porter116306PuntingNo.YdsAvgLongIn20TBLuke Akers29648.04800Punt ReturnsNo.YardsTDLongHongNaKick ReturnsNo.YardsTDLongKaden Wetjen2Kaden Wetjen3Kaden Wetjen3Kaden Wetjen3	4-1	4	4	0	4		0
Cam Porter116306Dayton Howard1Luke Lachey2PuntingNo.YdsAvgLongIn20TBLuke Akers29648.04800Punt ReturnsNo.YardsTDLongKaden Wetjen3Kick ReturnsNo.YardsTDLongKaden Wetjen3	R I	No.	Yards	YA	ст	TD	Long
PuntingNo.YdsAvgLongIn20TBLuke Lachey2Luke Akers29648.04800Rhys Dakin4Punt ReturnsNo.YardsTDLongKaden WetjenXaden WetjenKick ReturnsNo.YardsTDLongKick ReturnsNo.Kick ReturnsNo.YardsTDLongKick ReturnsNo.		2	10	5		0	6
PuntingNo.YdsAvgLongIn20TBSeth Anderson2Luke Akers29648.04800Rhys Dakin4Punt ReturnsNo.YardsTDLongKaden WetjenXKick ReturnsNo.YardsTDLongKick ReturnsNo.Kick ReturnsNo.YardsTDLongKick ReturnsNo.		1	8	0		0	8
PuntingNo.YdsAvgLongIn20TBLuke Akers29648.04800Punt ReturnsNo.YardsTDLongKick ReturnsNo.YardsTDLongKick ReturnsNo.YardsTDLongKick ReturnsNo.YardsTDLongKick ReturnsNo.YardsTDLongKick ReturnsNo.YardsTDLongKick ReturnsNo.YardsTDKick ReturnsKick ReturnsNo.YardsYardsKaden WetjenXaten WetjenXaten Wetjen		1	4	1		0	4
Luke Akers 2 96 48.0 48 0 0 Rhys Dakin 4 Punt Returns No. Yards TD Long Punt Returns N Kick Returns No. Yards TD Long Kick Returns N Kick Returns No. Yards TD Long Kick Returns N Kaden Wetjen X Kaden Wetjen X Kaden Wetjen X		1	2	2		0	2
Punt Returns No. Yards TD Long Punt Returns N Kick Returns No. Yards TD Long Kick Returns N Kick Returns No. Yards TD Long Kick Returns N Kaden Wetjen X Kaden Wetjen X N Kaden Wetjen X	. \	Yds	Avg	Long	g	In20	ТВ
Kick Returns No. Yards TD Long Kaden Wetjen X Kick Returns N Kaden Wetjen X	-	167	41.8	49		4	0
Kick Returns No. Yards TD Long Kick Returns N Kaden Wetjen X <td>о.</td> <td></td> <td>Yards</td> <td>Т</td> <td>D</td> <td>Lo</td> <td>ong</td>	о.		Yards	Т	D	Lo	ong
Kaden Wetjen	2		14	(0		8
	о.		Yards	Т	D	Lo	ong
	2		43	(0	:	25
Tackles UA-A Total Sacks TFL Tackles U	A-A		Total	S	acks		TFL
			4		0.0		0.0
	2-2		4		0.0		0.0
	2-2 1-3		2		0.0		1.0
			2		0.0		0.0
Qtr Time Scoring Play	1-3 1-1						V-H
2nd 09:31 NU - #10 T.Johnson 85 yd interception return (#11 L.Akers kick), 01:38	1-3						7-0

2nd 00:39 UI - #2 K.Johnson 26 yd rush (#18 D.Stevens kick), 5-52, 00:43



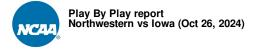


3rd Quarter

		3rd Quarter	
lowo	drive e	(15:00) #11 L.Akers kickoff 65 yards to the UI 00 #21 K.Wetjen return 22 yards to the UI 22 (#6 R.Fitzgerald).	
	UI 22 UI 24	tarts at 14:55 (14:54) Shotgun #2 K.Johnson rush middle for 2 yards gain to the UI 24 (#37 M.Uihlein). (14:21) Shotgun #1 B.Sullivan pass complete short left to #2 K.Johnson caught at UI 27, for 5 yards to the UI 29 (#37	
3-3	UI 29	M.Uihlein), out of bounds. (13:58) Shotgun #1 B.Sullivan rush right for 5 yards gain to the UI 34 (#5 K.Soares Jr.), out of bounds, 1ST DOWN.	R8
1-10	UI 34 UI 40	 (13:12) Shotgun #28 K.Moulton rush middle for 6 yards gain to the UI 40 (#5 K.Soares Jr.). (12:36) Shotgun #1 B.Sullivan pass complete short middle to #0 J.Buie caught at NU 48, for 14 yards to the NU 46 (#21 	P9
		D.Walters), 1ST DOWN. (12:04) #1 B.Sullivan pass complete short right to #82 J.Pascuzzi caught at NU 43, for 40 yards to the NU 06 (#8 D.Turner),	P10
		1ST DOWN. (11:22) Shotgun #1 B.Sullivan rush right for 6 yards gain to the NU 00 TOUCHDOWN, clock 11:18.	
	NU 03	#18 D.Stevens kick attempt good (H: #99 T.Nissen, LS: #39 L.Elkin).	
		Northwestern 7, Iowa 19.	
North	huraata	7 plays, 78 yards, 03:37 (11:18) #18 D.Stevens kickoff 63 yards to the NU 02 #31 J.Arthurs return 20 yards to the NU 22 (#6 Z.Lutmer) PENALTY UI UNS: Unsportsmanlike Conduct (#26 K.Kolarik) 15 yards from NU 22 to NU 37.	
		n drive starts at 11:13 (11:08) Shotgun #1 C.Porter rush left for 3 yards gain to the NU 40 (#94 Y.Black; #49 E.Hurkett).	
2-7 3-4	NU 40	(10:29) Shotgun #1 C.Porter rush middle for 3 yards gain to the NU 43 (#34 J.Higgins; #29 S.Castro). (09:46) Shotgun #12 J.Lausch pass complete short to #1 C.Porter caught at NU 38, for 4 yards loss to the NU 39 (#27 J.Harris).	
4-8		(09:11) [#] 11 L.Akers punt 46 yards to the UI 15 #21 K.Wetjen return 85 yards to the NU 00 TOUCHDOWN, clock 08:54. The previous play is under automatic review - "". PLAY CONFIRMED.	
<u> </u>	NU 03	#18 D.Stevens kick attempt good (H: #99 T.Nissen, LS: #39 L.Elkin). Northwestern 7, Iowa 26.	
		3 plays, 2 yards, 02:19	I
		(08:54) #18 D Stevens kickoff 65 yards to the NU 00, Touchback.	
		n drive starts at 08:54	
		(08:54) Shotgun #12 J.Lausch pass incomplete short right to #16 F.Covey IV thrown to NU 35. (08:47) Shotgun #12 J.Lausch pass incomplete deep right to #16 F.Covey IV thrown to NU 50.	
		(08:43) Shotgun #12 J.Lausch pass incomplete short left to #8 A.Henning thrown to NU 38.	
4-10	NU 25	(08:39) #11 L.Akers punt 39 yards to the UI 36 fair catch by #21 K.Wetjen at UI 36. 3 plays, 0 yards, 00:23	
		tarts at 08:31	
	UI 36 UI 36	(08:31) Shotgun #1 B.Sullivan pass incomplete short left thrown to UI 40 QB hurried by #91 A.Hubbard. (08:18) Shotgun #2 K.Johnson rush middle for 6 yards gain to the UI 42 (#38 N.Taylor). The previous play is under automatic review - "Fumble". PLAY OVERTURNED. (Original Play: (08:18) Shotgun #2 K.Johnson rush middle for 5 yards gain to the UI 41 fumbled by #2 K.Johnson at UI 41 recovered by NU #21 D.Walters at UI 41, End Of Play).	
	UI 42		R11
1-10 2-6	UI 47	(07:24) #2 K.Johnson rush right for 4 yards gain to the NU 49 (#21 D.Walters). (06:42) Shotgun #2 K.Johnson rush middle for 1 yard gain to the NU 48 (#91 A.Hubbard; #5 K.Soares Jr.).	
2-0 3-5	NU 49 NU 48	(06:00) Shotgun #1 B.Sullivan pass complete short left to #5 J.Gill caught at NU 44, for 4 yards to the NU 44 (#13 J.Fussell). (05:52) Timeout by UI.	
4-1 1-10	NU 41	(05:12) Shotgun #1 B.Sullivan rush middle for 3 yards gain to the NU 41 (#13 J.Fussell; #21 D.Walters), 1ST DOWN. (04:37) #2 K.Johnson rush middle for 41 yards gain to the NU 00 TOUCHDOWN, clock 04:32, 1ST DOWN. #18 D.Stevens kick attempt good (H: #99 T.Nissen, LS: #39 L.Elkin).	R12 R13
	110 00	Northwestern 7, Iowa 33.	
		<i>8 plays, 64 yards, 03:59</i> (04:32) #18 D.Stevens kickoff 65 yards to the NU 00, Touchback.	
		n drive starts at 04:32	
1-10 2-5		(04:32) Shotgun #1 C.Porter rush middle for 5 yards gain to the NU 30 (#34 J.Higgins). (03:54) Shotgun #12 J.Lausch pass complete short left to #16 F.Covey IV caught at NU 33, for 4 yards to the NU 34 (#8 D.Lee).	
3-1 3-6	NU 34 NU 29	(03:13) PENALTY NU Illegal Snap (#65 J.Carsello) 5 yards from NU 34 to NU 29. NO PLAY. (02:48) Shotgun #12 J.Lausch pass complete short right to #7 C.Johnson II caught at NU 35, for 6 yards to the NU 35 (#29	P5
1-10	NU 35	S.Castro), 1ST DOWN. (02:09) Shotgun #12 J Lausch pass complete short middle to #6 J.Himon II caught at NU 40, for 10 yards to the NU 45 (#30	P6
1-10	NU 45	Q.Schulte), 1ST DOWN. (01:28) Shotgun #12 J.Lausch pass complete short right to #6 J.Himon II caught at NU 45, for 1 yard loss to the NU 44 (#94	
2-11	NU 44	Y.Black). (00:46) Shotgun #12 J.Lausch pass incomplete short right to #88 M.Lang thrown to UI 45 QB hurried by #48 M.Llewellyn.	
		(00:41) Shotgun #12 J.Lausch pass intercepted by #34 J.Higgins at NU 35 broken up by #10 N.Jackson #34 J.Higgins return 10 yards to the NU 25 (#71 B.Wrather).	
lowe	drivo o	7 plays, 19 yards, 03:58	
		tarts at 00:34 (00:27) #2 K.Johnson rush left for 25 yards gain to the NU 00 TOUCHDOWN, clock 00:27, 1ST DOWN. The previous play is	R14
. 10		under automatic review - "". PLAY STANDS.	1117
	NU 03	#18 D.Stevens kick attempt good (H: #99 T.Nissen, LS: #39 L.Elkin).	——————————————————————————————————————
L		Northwestern 7, Iowa 40. 1 plays, 25 yards, 00:07	
North	hwester	(00:27) #18 D.Stevens kickoff 65 yards to the NU 00, Touchback. n drive starts at 00:27	

Northwestern drive starts at 00:27





1-10 NU 25 (00:26) Shotgun #1 C.Porter rush middle for 7 yards gain to the NU 32 (#27 J.Harris).

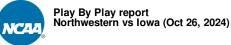
		Time		1st D	owns		Conve	ersions			
Summary	Score	Poss	R	Р	Х	Т	3rd	4td	Rushing	Passing	Penalties
Northwestern	0	07:12	0	2	0	2	1-4	0-0	4-18	5-10-1-15	1-5
lowa	28	07:48	5	2	0	7	2-3	1-1	11-104	4-5-0-63	1-15





THIRD QUARTER								NU				UI		
Score								0				28		
FIRST DOWNS								2				7		
RUSHES-YARDS (NE	ET)							4-18				11-10	4	
PASSING YDS (NET))							15				63		
Passes Cmp-Att-Int								5-10-1				4-5-0)	
TOTAL OFFENSE PL	_AYS-YAI	RDS						14-33				16-16	7	
Fumble Returns-Yards	3							0-0				0-0		
Punt Returns-Yards								0-0				1-85		
Kickoff Returns-Yards	;							1-20				1-22		
nterception Returns-	/ards							0-0				1-10		
Punts (Number-Avg)								2-42.5				0-0.0)	
Fumbles-Lost								0-0				0-0		
Penalties-Yards								1-5				1-15		
Possession Time								07:12				07:48		
Third-Down Conversio	-							1 of 4				2 of 3	-	
Fourth-Down Convers								0 of 0				1 of 1	1	
Red-Zone Scores-Cha								0-0				1-1		
	NOF	RTHW	ESTERN	1					IOV	A				
Rushing	No.	Gain	Loss	Net	TD	_g Avg	Rushing	No.	Gain	Loss	Net	TD	Lg	Av
Cam Porter	4	18	0	18	0	7 4.5	Kaleb Johnson	6	79	0	79	2	41	13.
							Brendan Sullivan	3	14	0	14	1	6	4.7
							Kamari Moulton	1	6	0	6	0	6	6.0
							Kamari Moulton Jaziun Patterson	1 1	6 5	0	6 5	0	6 5	
Passing	C-A-	I	Yds	TD	Long	Sack			5	0		-	5	5.0
•	C-A- 5-10-		Yds ¹	TD 0	Long 10	Sack 0	Jaziun Patterson	1	5 I Y	0 /ds T	5	0	5	5.0
Jack Lausch					10	0	Jaziun Patterson Passing	1 C-A- I	5 I Y	0 /ds T	5 D	0 Long 40	5	5.0 Sack 0
Jack Lausch Receiving	5-10-	1	15	0	10	0	Jaziun Patterson Passing Brendan Sullivan	1 C-A- 4-5-0	5 I Y	0 /ds T 63 0	5 D	0 Long 40	5 3	5.0 Sack 0
Jack Lausch Receiving Joseph Himon II	5-10- TAR	1 No.	15 Yards	0 YAC	10 TD	0 Long	Jaziun Patterson Passing Brendan Sullivan Receiving	1 C-A- 4-5-0 TAR	5 I Y No.	0 /ds T 63 (Yards	5 D YA 3	0 Long 40	5 3 TD	5.0 Sack 0 Long
Jack Lausch Receiving Joseph Himon II Calvin Johnson II	5-10- TAR 2	1 No. 2	15 Yards 9	0 YAC 4	10 TD	0 Long 10	Jaziun Patterson Passing Brendan Sullivan Receiving Johnny Pascuzzi	1 C-A- 4-5-0 TAR 1	5 I Y No.	0 /ds T 63 0 Yards 40	5 D YA 3	0 Long 40 AC 7	5 9 TD 0	5.0 Sack 0 Long 40
Jack Lausch Receiving Joseph Himon II Calvin Johnson II Frank Covey IV	5-10- TAR 2 1	1 No. 2 1	15 Yards 9 6	0 YAC 4 0	10 TD 0 0	0 Long 10 6	Jaziun Patterson Passing Brendan Sullivan Receiving Johnny Pascuzzi Jarriett Buie	1 C-A- I 4-5-0 TAR 1 1	5 I Y No. 1 1	0 /ds T 63 0 Yards 40 14	5 D YA 3 2	0 Long 40 AC 7 2	5 3 TD 0 0	5.0 Sack 0 Long 40 14
Jack Lausch Receiving Joseph Himon II Calvin Johnson II Frank Covey IV Cam Porter	5-10- TAR 2 1 3	1 No. 2 1 1	15 Yards 9 6 4	0 YAC 4 0 1	10 TD 0 0 0 0	0 Long 10 6 4 0	Jaziun Patterson Passing Brendan Sullivan Receiving Johnny Pascuzzi Jarriett Buie Kaleb Johnson	1 C-A- 4-5-0 TAR 1 1 1	5 No. 1 1 1	0 /ds T 63 0 Yards 40 14 5	5 D YA 3 2 2	0 Long 40 AC 2 2 0	5 7 7 0 0 0 0	5.0 Sack 0 Long 40 14 5 4
Jack Lausch Receiving Joseph Himon II Calvin Johnson II Frank Covey IV Cam Porter Punting	5-10- TAR 2 1 3 1	1 No. 2 1 1 1 1	15 Yards 9 6 4 -4	0 YAC 4 0 1 1 1	10 TD 0 0 0 0	0 Long 10 6 4 0 20 TB	Jaziun Patterson Passing Brendan Sullivan Receiving Johnny Pascuzzi Jarriett Buie Kaleb Johnson Jacob Gill	1 C-A- 4-5-0 TAR 1 1 1 1 1 1	5 No. 1 1 1 1 1 1	0 Yards 40 14 5 4	5 D Y/ 3 2 2 (0 Long 40 AC 2 2 0	5 9 7 0 0 0 0 0 0	5.0 Sack 0 Long 40 14 5 4
Jack Lausch Receiving Joseph Himon II Calvin Johnson II Frank Covey IV Cam Porter Punting Luke Akers	5-10- TAR 2 1 3 1 No.	1 No. 2 1 1 1 1 Yds	15 Yards 9 6 4 -4 Avg	0 YAC 4 0 1 1 Long	10 C TD 0 0 0 0 1 10 0 0 0 0 0 0 0 0 0 0 0 0 0	0 Long 10 6 4 0 20 TB	Jaziun Patterson Passing Brendan Sullivan Receiving Johnny Pascuzzi Jarriett Buie Kaleb Johnson Jacob Gill	1 C-A- 4-5-0 TAR 1 1 1 1 1 1	5 No. 1 1 1 1 1 1	0 Yards 40 14 5 4	5 D Y/ 3 2 2 (Lor	0 Long 40 AC 2 2 0	5 7 7 0 0 0 0 0 0 0 0 1 n20	5.0 Sack 0 Long 40 14 5 4
Jack Lausch Receiving Joseph Himon II Calvin Johnson II Frank Covey IV Cam Porter Punting Luke Akers	5-10- TAR 2 1 3 1 No. 2	1 No. 2 1 1 1 1 Yds	15 Yards 9 6 4 -4 Avg 42.5	0 YAC 4 0 1 1 1 Long 46	10 C TD 0 0 0 0 1 10 0 0 0 0 0 0 0 0 0 0 0 0 0	0 Long 10 6 4 0 20 TB 0 0	Jaziun Patterson Passing Brendan Sullivan Receiving Johnny Pascuzzi Jarriett Buie Kaleb Johnson Jacob Gill Punting	1 C-A- 4-5-0 TAR 1 1 1 1 No.	5 No. 1 1 1 1 1 1	0 (ds T 63 0 40 14 5 4 Avg	5 D Y/ 3 2 2 (Lor	0 Long 40 AC 7 2 2 2 3 1 9 1 9 1 9 1 1 1 1 1 1 1 1 1 1 1 1 1	5 3 TD 0 0 0 0 In20	5.0 Sack 0 Long 40 14 5 4 TE
Jack Lausch Receiving Joseph Himon II Calvin Johnson II Frank Covey IV Cam Porter Punting Luke Akers Punt Returns	5-10- TAR 2 1 3 1 No. 2	1 No. 2 1 1 1 1 Yds	15 Yards 9 6 4 -4 Avg 42.5	0 YAC 4 0 1 1 1 Long 46	10 5 TD 0 0 0 0 1 10 0 0 0 1 10 0 0 0 0 0 0 0 0 0 0 0 0 0	0 Long 10 6 4 0 20 TB 0 0	Jaziun Patterson Passing Brendan Sullivan Receiving Johnny Pascuzzi Jarriett Buie Kaleb Johnson Jacob Gill Punting Punt Returns	1 C-A-l 4-5-0 TAR 1 1 1 1 1 No. No.	5 No. 1 1 1 1 1 1	0 7ds T 63 0 40 14 5 4 Avg Yards	5 D Y/ 3 2 2 (Lor	0 Long 40 AC 7 2 2 3 ng TD	5 3 7 0 0 0 0 0 1 n20 L	5.0 Sack 0 Long 40 14 5 4 TE
Jack Lausch Receiving Joseph Himon II Calvin Johnson II Frank Covey IV Cam Porter Punting Luke Akers Punt Returns Kick Returns	5-10- TAR 2 1 3 1 No. 2 No.	1 No. 2 1 1 1 1 Yds	15 Yards 9 6 4 -4 Avg 42.5 Yards	0 YAC 4 0 1 Long 46 TE	10 5 TD 0 0 0 0 0 0 0 1 10 0 0 0 0 0 0 0 0 0 0 0 0 0	0 Long 10 6 4 0 20 TB 0 1 Long	Jaziun Patterson Passing Brendan Sullivan Receiving Johnny Pascuzzi Jarriett Buie Kaleb Johnson Jacob Gill Punting Punt Returns Kaden Wetjen	1 C-A- 4-5-0 TAR 1 1 1 No. No. 1	5 No. 1 1 1 1 1 1	0 /ds T 63 0 Yards 40 14 5 4 Avg Yards 85	5 D Y/ 3 2 2 (Lor	0 40 40 7 2 2 2 9 9 9 9 9 9 9 9 9 9 9 9 9 9 9 9	5 3 7 0 0 0 0 0 1 n20 L	5.0 Sack 0 Long 40 14 5 4 TE
Jack Lausch Receiving Joseph Himon II Calvin Johnson II Frank Covey IV Cam Porter Punting Luke Akers Punt Returns Kick Returns Jake Arthurs	5-10- TAR 2 1 3 1 No. 2 No. No. 1	1 2 1 1 Yds 85	15 Yards 9 6 4 -4 Avg 42.5 Yards Yards 20	0 YAC 4 0 1 Long 46 TI TI 0	10 5 7 0 0 0 0 0 0 0 1 10 0 0 0 0 0 0 0 0 0 0 0 0 0	0 Long 10 6 4 0 20 TB 0 0 Long 20	Jaziun Patterson Passing Brendan Sullivan Receiving Johnny Pascuzzi Jarriett Buie Kaleb Johnson Jacob Gill Punting Punt Returns Kaden Wetjen Kick Returns	1 C-A- 4-5-0 TAR 1 1 1 1 No. No. 1 No. 1 No. 1	5 No. 1 1 1 1 Yds	0 (ds T 63 0 40 14 5 4 40 14 5 4 Xards 85 Yards 22	5 D Y 3 2 2 (Lor -	0 Long 40 AC 7 2 2 3 9 1 TD 1 TD 0	5 3 7 0 0 0 0 0 1 n20	5.0 Sack 0 Long 40 14 5 4 TE .0ng 85 .0ng 22
Jack Lausch Receiving Joseph Himon II Calvin Johnson II Frank Covey IV Cam Porter Punting Luke Akers Punt Returns Kick Returns Jake Arthurs Tackles	5-10- TAR 2 1 3 1 No. 2 No. 1 UA-	1 No. 2 1 1 1 Yds 85	15 Yards 9 6 4 4 42.5 Yards Yards 20 Total	0 YAC 4 0 1 1 Long 46 TI 0 0 Sa	10 10 0 0 0 0 1 10 0 0 10 0 0 10 0 0 0 0 0 0 0 0 0 0 0 0 0	0 Long 10 6 4 0 20 TB 0 Long 20 Long 20 TFL	Jaziun Patterson Passing Brendan Sullivan Receiving Johnny Pascuzzi Jarriett Buie Kaleb Johnson Jacob Gill Punting Punt Returns Kaden Wetjen Kick Returns Kaden Wetjen Tackles	1 C-A-l 4-5-0 TAR 1 1 1 1 No. No. 1 No. 1 No. 1 UA-	5 No. 1 1 1 1 Yds	0 (ds T 63 0 40 14 5 4 Avg Yards 85 Yards 22 Total	5 D Y 3 2 2 (Lor -	0 Long 40 AC 7 2 2 0 ng TD 1 TD 0 Sacks	5 3 7 0 0 0 0 0 1 n20	5.0 Sack 0 40 14 5 4 TE 85 85 00ng 22 TFL
Jack Lausch Receiving Joseph Himon II Calvin Johnson II Frank Covey IV Cam Porter Punting Luke Akers Punt Returns Vick Returns Jake Arthurs Tackles Damon Walters	5-10- TAR 2 1 3 1 No. 2 No. 1 UA- 2-1	1 No. 2 1 1 1 Yds 85	15 Yards 9 6 4 4 42.5 Yards Yards 20 Total 3	0 YAC 4 0 1 1 Long 46 TI 0 Sa	10 10 0 0 0 0 0 1 10 0 0 0 0 0 0 0 0 0 0 0 0 0	0 Long 10 6 4 0 20 TB 0 Long 20 TFL 0.0	Jaziun Patterson Passing Brendan Sullivan Receiving Johnny Pascuzzi Jarriett Buie Kaleb Johnson Jacob Gill Punting Punt Returns Kaden Wetjen Kick Returns Kaden Wetjen Tackles Jay Higgins	1 C-A-l 4-5-0 TAR 1 1 1 1 No. No. 1 No. 1 No. 1 UA- 1-1	5 No. 1 1 1 1 Yds	0 (ds T 63 0 40 14 5 4 Avg Yards 85 Yards 22 Total 2	5 D Y 3 2 2 (Lor -	0 Long 40 AC 7 2 2 0 ng TD 1 TD 0 Sacks 0.0	5 3 7 0 0 0 0 0 1 n20	5.0 Sack 0 40 14 5 4 TE 85 000 22 TFL 0.0
Jack Lausch Receiving Joseph Himon II Calvin Johnson II Calvin Johnson II Frank Covey IV Cam Porter Punting Luke Akers Punt Returns Vake Arthurs Jake Arthurs Tackles Damon Walters Kenny Soares Jr.	5-10- TAR 2 1 3 1 No. 2 No. 1 UA- 2-1 2-1	1 No. 2 1 1 1 Yds 85 A	15 Yards 9 6 4 4 -4 Avg 42.5 Yards Yards 20 Yards 20 Total 3 3	0 YAC 4 0 1 1 Long 46 TI 0 56 ((10 10 0 0 0 0 0 1 10 0 0 0 0 0 0 0 0 0 0 0 0 0	0 Long 10 6 4 0 20 TB 0 Long 20 TFL 0.0 0.0	Jaziun Patterson Passing Brendan Sullivan Receiving Johnny Pascuzzi Jarriett Buie Kaleb Johnson Jacob Gill Punting Punt Returns Kaden Wetjen Kick Returns Kaden Wetjen Tackles Jay Higgins Jermari Harris	1 C-A-1 4-5-0 TAR 1 1 1 No. No. 1 No. 1 No. 1 UA- 1-1 2-0	5 No. 1 1 1 1 1 Yds	0 (ds T 63 0 40 14 5 4 Avg Yards 85 Yards 22 Total 2 2	5 D Y 3 2 2 (Lor -	0 Long 40 AC 7 2 2 0 ng TD 1 TD 0 Sacks 0.0 0.0	5 3 7 0 0 0 0 0 1 n20	5.0 Sack 0 40 14 5 4 TE 85 00g 22 TFL 0.0 1.0
Jack Lausch Receiving Joseph Himon II Calvin Johnson II Frank Covey IV Cam Porter Punting Luke Akers Punt Returns Kick Returns Jake Arthurs Fackles Damon Walters Kenny Soares Jr. Josh Fussell	5-10- TAR 2 1 3 1 No. 2 No. 1 UA-J 2-1 2-1 1-1	1 No. 2 1 1 Yds 85 A	15 Yards 9 6 4 4 -4 Avg 42.5 Yards Yards 20 Yards 20 Total 3 3 3 2	0 YAC 4 0 1 1 Long 46 TI 0 5 6 (((((((((((((10 10 0 0 0 0 0 1 10 0 0 0 0 0 0 0 0 0 0 0 0 0	0 Long 10 6 4 0 20 TB 0 Long 20 Long 20 TFL 0.0 0.0 0.0	Jaziun Patterson Passing Brendan Sullivan Receiving Johnny Pascuzzi Jarriett Buie Kaleb Johnson Jacob Gill Punting Punt Returns Kaden Wetjen Kick Returns Kaden Wetjen Tackles Jay Higgins Jermari Harris Sebastian Castro	1 C-A-I 4-5-0 TAR 1 1 1 No. No. 1 No. 1 No. 1 No. 1 No. 1 1 No. 1 No. 1 No. 1 1 No. 1 1 1 1 1 1 1 1 1 1 1 1 1	5 No. 1 1 1 1 Yds	0 (ds T 63 0 Yards 40 14 5 4 Avg Yards 85 Yards 22 Total 2 2 2 2 2	5 D Y 3 2 2 (Lor -	0 Long 40 AC 7 2 2 9 9 9 1 1 TD 1 TD 0 Sacks 0.0 0.0 0.0 0.0	5 3 7 0 0 0 0 0 1 n20	5.0 Sack 0 40 14 5 4 TE 85 0.0g 22 TFL 0.0 1.0 0.0
Jack Lausch Receiving Joseph Himon II Calvin Johnson II Frank Covey IV Cam Porter Punting Luke Akers Punt Returns Kick Returns Jake Arthurs Fackles Damon Walters Kenny Soares Jr. Josh Fussell Mac Uihlein	5-10- TAR 2 1 3 1 No. 2 No. 1 UA- 2-1 2-1 1-1 2-0	1 No. 2 1 1 Yds 85 A	15 Yards 9 6 4 4 -4 Avg 42.5 Yards Yards 20 Yards 20 Total 3 3	0 YAC 4 0 1 1 Long 46 TI 0 5 6 (((((((((((((10 10 0 0 0 0 0 1 10 0 0 0 0 0 0 0 0 0 0 0 0 0	0 Long 10 6 4 0 20 TB 0 Long 20 TFL 0.0 0.0	Jaziun Patterson Passing Brendan Sullivan Receiving Johnny Pascuzzi Jarriett Buie Kaleb Johnson Jacob Gill Punting Punt Returns Kaden Wetjen Kick Returns Kaden Wetjen Tackles Jay Higgins Jermari Harris	1 C-A-1 4-5-0 TAR 1 1 1 No. No. 1 No. 1 No. 1 UA- 1-1 2-0	5 No. 1 1 1 1 Yds	0 (ds T 63 0 40 14 5 4 Avg Yards 85 Yards 22 Total 2 2	5 D Y 3 2 2 (Lor -	0 Long 40 AC 7 2 2 0 ng TD 1 TD 0 Sacks 0.0 0.0	5 3 7 0 0 0 0 0 1 n20	5.0 Sack 0 Long 40 14 5 4 TE 000 22 TFL 0.0 1.0 0.0 1.0
Jack Lausch Receiving Joseph Himon II Calvin Johnson II Frank Covey IV Cam Porter Punting Luke Akers Punt Returns Kick Returns Jake Arthurs Tackles Damon Walters Kenny Soares Jr. Josh Fussell Mac Uihlein Qtr Time Scoring	5-10- TAR 2 1 3 1 No. 2 No. 1 UA-J 2-1 2-1 1-1 2-0 Play	1 No. 2 1 1 Yds 85 A	15 Yards 9 6 4 -4 42.5 Yards 20 Yards 20 Total 3 3 2 2 3 2 2 2	0 YAC 4 0 1 1 Long 46 TI 0 Sa (((((((((((()))))))))))))	10 10 0 0 0 0 10 0 0 0 0 0 0 0 0 0 0 0 0 0	0 Long 0 20 TB 0 Long 20 TFL 0.0 0.0 0.0 0.0 0.0	Jaziun Patterson Passing Brendan Sullivan Receiving Johnny Pascuzzi Jarriett Buie Kaleb Johnson Jacob Gill Punting Punt Returns Kaden Wetjen Kick Returns Kaden Wetjen Tackles Jay Higgins Jermari Harris Sebastian Castro	1 C-A-I 4-5-0 TAR 1 1 1 No. No. 1 No. 1 No. 1 No. 1 No. 1 1 No. 1 No. 1 No. 1 1 No. 1 1 1 1 1 1 1 1 1 1 1 1 1	5 No. 1 1 1 1 Yds	0 (ds T 63 0 Yards 40 14 5 4 Avg Yards 85 Yards 22 Total 2 2 2 2 2	5 D Y 3 2 2 (Lor -	0 Long 40 AC 7 2 2 9 9 9 1 1 TD 1 TD 0 Sacks 0.0 0.0 0.0 0.0	5 3 7 0 0 0 0 0 1 n20	5.0 Sack 0 40 14 5 4 TE 85 000 85 000 22 TFL 0.0 1.0 0.0 1.0 V-H
Jack Lausch Receiving Joseph Himon II Calvin Johnson II Frank Covey IV Cam Porter Punting Luke Akers Punt Returns Kick Returns Jake Arthurs Tackles Damon Walters Kenny Soares Jr. Josh Fussell Mac Uihlein Otr Time Scoring 3rd 11:18 UI - #1 B.	5-10- TAR 2 1 3 1 No. 2 No. 2 No. 1 UA- 2-1 2-1 2-1 1-1 2-0 Play .Sullivan 6	1 No. 2 1 1 Yds 85 A	15 Yards 9 6 4 4 -4 42.5 Yards 20 Total 3 20 Total 3 3 2 2 2 (1) 10 10 10 10 10 10 10 10 10 10 10 10 10	0 YAC 4 0 1 1 Long 46 TI 0 Stevens	10 10 0 0 0 1 10 0 0 0 0 0 0 0 0 0 0 0 0 0	0 Long 10 6 4 0 20 TB 0 Long 20 TFL 0.0 0.0 0.0 0.0 0.0	Jaziun Patterson Passing Brendan Sullivan Receiving Johnny Pascuzzi Jarriett Buie Kaleb Johnson Jacob Gill Punting Punt Returns Kaden Wetjen Kick Returns Kaden Wetjen Tackles Jay Higgins Jermari Harris Sebastian Castro	1 C-A-I 4-5-0 TAR 1 1 1 No. No. 1 No. 1 No. 1 No. 1 No. 1 1 No. 1 No. 1 No. 1 1 No. 1 1 1 1 1 1 1 1 1 1 1 1 1	5 No. 1 1 1 1 Yds	0 (ds T 63 0 Yards 40 14 5 4 Avg Yards 85 Yards 22 Total 2 2 2 2 2	5 D Y 3 2 2 (Lor -	0 Long 40 AC 7 2 2 9 9 9 1 1 TD 1 TD 0 Sacks 0.0 0.0 0.0 0.0	5 3 7 0 0 0 0 0 1 n20	5.0 Sack 0 40 14 5 4 TE 85 009 22 TFL 0.0 1.0 0.0 1.0 V-H 0-7
Jack Lausch Receiving Joseph Himon II Calvin Johnson II Frank Covey IV Cam Porter Punting Luke Akers Punt Returns	5-10- TAR 2 1 3 1 No. 2 No. 2 No. 1 UA- 2-1 2-1 2-1 1-1 2-0 Play .Sullivan 6 X.Wetjen 8	1 No. 2 1 1 Yds 85 A A	15 Yards 9 6 4 -4 Avg 42.5 Yards Yards 20 Total 3 2 20 Total 3 2 2 xotal 3 3 2 2 xotal 3 3 2 2 xotal xota	0 YAC 4 0 1 Long 46 TI 0 5 2 (((((((((((((10 10 0 0 0 10 0 0 0 0 0 0 0 0 0 0 0 0 0	0 Long 10 6 4 0 20 TB 0 Long 20 TFL 0.0 0.0 0.0 0.0 0.0 0.0 0.0 0.	Jaziun Patterson Passing Brendan Sullivan Receiving Johnny Pascuzzi Jarriett Buie Kaleb Johnson Jacob Gill Punting Punt Returns Kaden Wetjen Kick Returns Kaden Wetjen Tackles Jay Higgins Jermari Harris Sebastian Castro	1 C-A-I 4-5-0 TAR 1 1 1 No. No. 1 No. 1 No. 1 No. 1 No. 1 1 No. 1 No. 1 No. 1 1 No. 1 1 1 1 1 1 1 1 1 1 1 1 1	5 No. 1 1 1 1 Yds	0 (ds T 63 0 Yards 40 14 5 4 Avg Yards 85 Yards 22 Total 2 2 2 2 2	5 D Y 3 2 2 (Lor -	0 Long 40 AC 7 2 2 9 9 9 1 1 TD 1 TD 0 Sacks 0.0 0.0 0.0 0.0	5 3 7 0 0 0 0 0 1 n20	Long 40 14 5 4 TB 00 85 00 85 22 TFL 0.0 1.0 0.0





4th Quarter

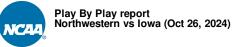
2-3		4th Quarter	
1-10 2-10 3-10	NU 39 NU 39 NU 39	 (14:57) Shotgun #1 C.Porter rush for 7 yards gain to the NU 39 (#8 D.Lee), 1ST DOWN. (14:18) Shotgun #12 J.Lausch pass incomplete short to #1 C.Porter thrown to NU 44 broken up by #30 Q.Schulte. (14:14) Shotgun #12 J.Lausch pass incomplete deep left to #88 M.Lang thrown to UI 32 QB hurried by #10 N.Jackson. (14:07) Shotgun #12 J.Lausch sacked for loss of 12 yards to the NU 27 (#44 K.Merrieweather, #10 N.Jackson). (13:30) #11 L.Akers punt 49 yards to the UI 24 fair catch by #21 K.Wetjen at UI 24. 5 plays, 2 yards, 02:02 	R7
		tarts at 13:25 (13:24) Shotgun #1 B.Sullivan pass complete short right to #5 J.Gill caught at UI 20, for 4 yards loss to the UI 20 (#21 D.Walters).	
3-11	UI 20 UI 23 UI 24	 (12:49) Shotgun #9 J.Patterson rush middle for 3 yards gain to the UI 23 (#91 A.Hubbard; #37 M.Uihlein). (12:04) Shotgun #28 K.Moulton rush middle for 1 yard gain to the UI 24 (#37 M.Uihlein). (11:24) #9 R.Dakin punt 51 yards to the NU 25. 	
Nor	hwester	3 plays, 0 yards, 02:12 n drive starts at 11:13	
1-10 2-12	NU 25 NU 23	 (11:09) Shotgun #6 J.Himon II rush right for 2 yards loss to the NU 23 (#43 K.Sharar). (10:39) Shotgun #3 R.Hilinski pass incomplete deep right to #80 H.Eligon II thrown to NU 45 PENALTY UI Pass Interference (#3 J.Watson) 15 yards from NU 23 to NU 38, 1ST DOWN. NO PLAY. (10:36) Timeout by NU . 	X8
		(10:34) Shotgun #3 R.Hilinski pass complete short left to #80 H.Eligon II caught at NU 44, for 12 yards to the NU 50 (#2 T.Hall), out of bounds, 1ST DOWN.	P9
		PENALTY NU False Start (#72 C.Tiernan) 5 yards from UI 50 to NU 45. NO PLAY. (09:39) Shotgun #3 R.Hilinski pass complete deep middle to #87 T.Gordon caught at UI 35, for 21 yards to the UI 34, End Of Play, 1ST DOWN.	P10
1-10	UI 34	(09:15) Shotgun #3 R.Hilinski pass complete short right to #11 D.Gray caught at UI 24, for 16 yards to the UI 18 (#3 J.Watson), 1ST DOWN.	P11
1-10	UI 18	(08:50) Shotgun #3 R.Hilinski rush middle for 4 yards loss to the UI 22 fumbled by #3 R.Hilinski at UI 22 recovered by UI #57 W.Hubert at UI 22, End Of Play.	
		5 plays, 53 yards, 02:23	
	UI 22	t arts at 08:50 (08:48) Shotgun #8 T.Washington Jr. rush middle for 1 yard gain to the UI 23 (#41 J.Pate).	
	UI 23	(08:13) Shotgun #8 T.Washington Jr. rush left for 1 yard gain to the UI 24 (#97 S.McLaughlin).	
	UI 24	(07:34) Shotgun #9 J.Patterson rush right for 3 yards gain to the UI 27 (#10 T.Johnson; #57 G.Metz).	
4-5	UI 27 UI 03	(06:53) #9 R.Dakin punt 45 yards to the NU 28 #48 D.Wagner return 72 yards to the UI 00 TOUCHDOWN, clock 06:39. #11 L.Akers kick attempt good (H: #99 H.Renner, LS: #43 W.Halkyard).	
	0103	Northwestern 14, Iowa 40.	
		3 plays, 5 yards, 02:11	<u>I</u>
low	drivo o	(06:39) #11 L.Akers kickoff 65 vards to the UI 00. Touchback.	
1-10	a drive s UI 25 UI 26	(06:39) #11 L.Akers kickoff 65 yards to the UI 00, Touchback. tarts at 06:39 (06:39) Shotgun #28 K.Moulton rush middle for 1 yard gain to the UI 26 (#47 M.Kilbane). (05:54) Shotgun #1 B.Sullivan pass incomplete short right to #41 R.VanWetzinga thrown to UI 28 PENALTY UI Ineligible	
1-10	UI 25	(06:39) #11 L.Akers kickoff 65 yards to the UI 00, Touchback. tarts at 06:39 (06:39) Shotgun #28 K.Moulton rush middle for 1 yard gain to the UI 26 (#47 M.Kilbane). (05:54) Shotgun #1 B.Sullivan pass incomplete short right to #41 R.VanWetzinga thrown to UI 28 PENALTY UI Ineligible Downfield on Pass declined. (05:49) Shotgun #1 B.Sullivan pass incomplete short right to #49 A.Lentsch thrown to UI 35. The previous play is under	
1-10 2-9	UI 25 UI 26	 (06:39) #11 L.Akers kickoff 65 yards to the UI 00, Touchback. (06:39) Shotgun #28 K.Moulton rush middle for 1 yard gain to the UI 26 (#47 M.Kilbane). (05:54) Shotgun #1 B.Sullivan pass incomplete short right to #41 R.VanWetzinga thrown to UI 28 PENALTY UI Ineligible Downfield on Pass declined. (05:49) Shotgun #1 B.Sullivan pass incomplete short right to #49 A.Lentsch thrown to UI 35. The previous play is under automatic review - "Incomplete pass". PLAY OVERTURNED. (Original Play: (05:49) Shotgun #1 B.Sullivan pass complete short right to #49 A.Lentsch thrown, 1 B.Sullivan pass complete short right to #49 PLAY (05:49) Shotgun #1 B.Sullivan pass complete short right to #49 A.Lentsch thrown to UI 35. The previous play is under automatic review - "Incomplete pass". PLAY OVERTURNED. (Original Play: (05:49) Shotgun #1 B.Sullivan pass complete short right to #49 A.Lentsch thrown to UI 35 (#8 D.Turner), 1ST DOWN). (05:42) #9 R.Dakin punt 43 yards to the NU 31 fair catch by #48 D.Wagner at NU 31. 	
1-10 2-9 3-9 4-9	UI 25 UI 26 UI 26 UI 26	 (06:39) #11 L.Akers kickoff 65 yards to the UI 00, Touchback. (06:39) Shotgun #28 K.Moulton rush middle for 1 yard gain to the UI 26 (#47 M.Kilbane). (05:54) Shotgun #1 B.Sullivan pass incomplete short right to #41 R.VanWetzinga thrown to UI 28 PENALTY UI Ineligible Downfield on Pass declined. (05:49) Shotgun #1 B.Sullivan pass incomplete short right to #49 A.Lentsch thrown to UI 35. The previous play is under automatic review - "Incomplete pass". PLAY OVERTURNED. (Original Play: (05:49) Shotgun #1 B.Sullivan pass complete short right to #49 A.Lentsch thrown to UI 35. The previous play is under automatic review - "Incomplete pass". PLAY OVERTURNED. (Original Play: (05:49) Shotgun #1 B.Sullivan pass complete short right to #49 A.Lentsch thrown.) 	
1-10 2-9 3-9 4-9 Nor	UI 25 UI 26 UI 26 UI 26 UI 26 hwester	 (06:39) #11 L.Akers kickoff 65 yards to the UI 00, Touchback. (06:39) Shotgun #28 K.Moulton rush middle for 1 yard gain to the UI 26 (#47 M.Kilbane). (05:54) Shotgun #1 B.Sullivan pass incomplete short right to #41 R.VanWetzinga thrown to UI 28 PENALTY UI Ineligible Downfield on Pass declined. (05:49) Shotgun #1 B.Sullivan pass incomplete short right to #49 A.Lentsch thrown to UI 35. The previous play is under automatic review - "Incomplete pass". PLAY OVERTURNED. (Original Play: (05:49) Shotgun #1 B.Sullivan pass complete short right to #49 A.Lentsch thrown to UI 35. The previous play is under automatic review - "Incomplete pass". PLAY OVERTURNED. (Original Play: (05:49) Shotgun #1 B.Sullivan pass complete short right to #49 A.Lentsch caught at UI 35, for 9 yards to the UI 35 (#8 D.Turner), 1ST DOWN). (05:42) #9 R.Dakin punt 43 yards to the NU 31 fair catch by #48 D.Wagner at NU 31. <i>3 plays, 1 yards, 01:20</i> n drive starts at 05:39 (05:39) Shotgun #3 R.Hilinski pass complete short left to #88 M.Lang caught at NU 33, for 5 yards to the NU 36 (#6 	
1-10 2-9 3-9 4-9 Nori 1-10 2-5	UI 25 UI 26 UI 26 UI 26 hwester NU 31 NU 36	 (06:39) #11 L.Akers kickoff 65 yards to the UI 00, Touchback. (atrs at 06:39) (06:39) Shotgun #28 K.Moulton rush middle for 1 yard gain to the UI 26 (#47 M.Kilbane). (05:54) Shotgun #1 B.Sullivan pass incomplete short right to #41 R.VanWetzinga thrown to UI 28 PENALTY UI Ineligible Downfield on Pass declined. (05:49) Shotgun #1 B.Sullivan pass incomplete short right to #49 A.Lentsch thrown to UI 35. The previous play is under automatic review - "Incomplete pass". PLAY OVERTURNED. (Original Play: (05:49) Shotgun #1 B.Sullivan pass complete short right to #49 A.Lentsch caught at UI 35, for 9 yards to the UI 35 (#8 D.Turner), 1ST DOWN). (05:42) #9 R.Dakin punt 43 yards to the NU 31 fair catch by #48 D.Wagner at NU 31. 3 plays, 1 yards, 01:20 n drive starts at 05:39 (05:39) Shotgun #3 R.Hilinski pass complete short left to #88 M.Lang caught at NU 33, for 5 yards to the NU 36 (#6 Z.Lutmer), out of bounds. (04:55) Shotgun #31 J.Arthurs rush right for 1 yard gain to the NU 37 (#90 B.Allen). 	
1-10 2-9 3-9 4-9 Nor 1-10	UI 25 UI 26 UI 26 UI 26 hwester NU 31 NU 36 NU 37	 (06:39) #11 L.Akers kickoff 65 yards to the UI 00, Touchback. (06:39) Shotgun #28 K.Moulton rush middle for 1 yard gain to the UI 26 (#47 M.Kilbane). (05:54) Shotgun #1 B.Sullivan pass incomplete short right to #41 R.VanWetzinga thrown to UI 28 PENALTY UI Ineligible Downfield on Pass declined. (05:49) Shotgun #1 B.Sullivan pass incomplete short right to #49 A.Lentsch thrown to UI 35. The previous play is under automatic review - "Incomplete pass". PLAY OVERTURNED. (Original Play: (05:49) Shotgun #1 B.Sullivan pass complete short right to #49 A.Lentsch thrown to UI 35. The previous play is under short right to #49 A.Lentsch caught at UI 35, for 9 yards to the UI 35 (#8 D.Turner), 1ST DOWN). (05:42) #9 R.Dakin punt 43 yards to the NU 31 fair catch by #48 D.Wagner at NU 31. <i>3 plays, 1 yards, 01:20</i> n drive starts at 05:39 (05:39) Shotgun #3 R.Hilinski pass complete short left to #88 M.Lang caught at NU 33, for 5 yards to the NU 36 (#6 Z.Lutmer), out of bounds. (04:55) Shotgun #3 R.Hilinski pass incomplete deep middle to #88 M.Lang thrown to UI 40. (04:14) #11 L.Akers punt 46 yards to the UI 17 fair catch by #21 K.Wetjen at UI 17. 	
1-10 2-9 3-9 4-9 Nor 1-10 2-5 3-4 4-4	UI 25 UI 26 UI 26 UI 26 hwester NU 31 NU 36 NU 37 NU 37	(06:39) #11 L.Akers kickoff 65 yards to the UI 00, Touchback. tarts at 06:39 (06:39) Shotgun #28 K.Moulton rush middle for 1 yard gain to the UI 26 (#47 M.Kilbane). (05:54) Shotgun #1 B.Sullivan pass incomplete short right to #41 R.VanWetzinga thrown to UI 28 PENALTY UI Ineligible Downfield on Pass declined. (05:49) Shotgun #1 B.Sullivan pass incomplete short right to #49 A.Lentsch thrown to UI 35. The previous play is under automatic review - "Incomplete pass". PLAY OVERTURNED. (Original Play: (05:49) Shotgun #1 B.Sullivan pass complete short right to #49 A.Lentsch caught at UI 35, for 9 yards to the UI 35 (#8 D.Turner), 1ST DOWN). (05:42) #9 R.Dakin punt 43 yards to the NU 31 fair catch by #48 D.Wagner at NU 31. <i>3 plays, 1 yards, 01:20</i> n drive starts at 05:39 (05:39) Shotgun #3 R.Hilinski pass complete short left to #88 M.Lang caught at NU 33, for 5 yards to the NU 36 (#6 Z.Lutmer), out of bounds. (04:55) Shotgun #3 I.Arthurs rush right for 1 yard gain to the NU 37 (#90 B.Allen). (04:19) Shotgun #3 R.Hilinski pass incomplete deep middle to #88 M.Lang thrown to UI 40. (04:14) #11 L.Akers punt 46 yards to the UI 17 fair catch by #21 K.Wetjen at UI 17. <i>3 plays, 6 yards, 01:30</i> tarts at 04:09	
1-10 2-9 3-9 4-9 Nort 1-10 2-5 3-4 4-4 Iowa 1-10	UI 25 UI 26 UI 26 UI 26 hwester NU 31 NU 36 NU 37 NU 37 a drive s UI 17	 (06:39) #11 L.Akers kickoff 65 yards to the UI 00, Touchback. (06:39) Shotgun #28 K.Moulton rush middle for 1 yard gain to the UI 26 (#47 M.Kilbane). (05:39) Shotgun #1 B.Sullivan pass incomplete short right to #41 R.VanWetzinga thrown to UI 28 PENALTY UI Ineligible Downfield on Pass declined. (05:49) Shotgun #1 B.Sullivan pass incomplete short right to #49 A.Lentsch thrown to UI 35. The previous play is under automatic review - "Incomplete pass". PLAY OVERTURNED. (Original Play: (05:49) Shotgun #1 B.Sullivan pass complete short right to #49 A.Lentsch caught at UI 35, for 9 yards to the UI 35 (#8 D.Turner), 1ST DOWN). (05:42) #9 R.Dakin punt 43 yards to the NU 31 fair catch by #48 D.Wagner at NU 31. 3 plays, 1 yards, 01:20 n drive starts at 05:39 (05:39) Shotgun #3 R.Hilinski pass complete short left to #88 M.Lang caught at NU 33, for 5 yards to the NU 36 (#6 Z.Lutmer), out of bounds. (04:55) Shotgun #31 J.Arthurs rush right for 1 yard gain to the NU 37 (#90 B.Allen). (04:19) Shotgun #3 R.Hilinski pass incomplete deep middle to #88 M.Lang thrown to UI 40. (04:14) #11 L.Akers punt 46 yards to the UI 17 fair catch by #21 K.Wetjen at UI 17. 3 plays, 6 yards, 01:30 (04:08) Shotgun #22 M.White rush left for 3 yards gain to the UI 20 (#14 J.DeHaan). 	
1-10 2-9 3-9 4-9 Nort 1-10 2-5 3-4 4-4 Iowa 1-10	UI 25 UI 26 UI 26 UI 26 hwester NU 31 NU 36 NU 37 NU 37 a drive s	(06:39) #11 L.Akers kickoff 65 yards to the UI 00, Touchback. tarts at 06:39 (06:39) Shotgun #28 K.Moulton rush middle for 1 yard gain to the UI 26 (#47 M.Kilbane). (05:54) Shotgun #1 B.Sullivan pass incomplete short right to #41 R.VanWetzinga thrown to UI 28 PENALTY UI Ineligible Downfield on Pass declined. (05:49) Shotgun #1 B.Sullivan pass incomplete short right to #49 A.Lentsch thrown to UI 35. The previous play is under automatic review - "Incomplete pass". PLAY OVERTURNED. (Original Play: (05:49) Shotgun #1 B.Sullivan pass complete short right to #49 A.Lentsch caught at UI 35, for 9 yards to the UI 35 (#8 D.Turner), 1ST DOWN). (05:42) #9 R.Dakin punt 43 yards to the NU 31 fair catch by #48 D.Wagner at NU 31. <i>3 plays, 1 yards, 01:20</i> n drive starts at 05:39 (05:39) Shotgun #3 R.Hilinski pass complete short left to #88 M.Lang caught at NU 33, for 5 yards to the NU 36 (#6 Z.Lutmer), out of bounds. (04:55) Shotgun #3 I.Arthurs rush right for 1 yard gain to the NU 37 (#90 B.Allen). (04:19) Shotgun #3 R.Hilinski pass incomplete deep middle to #88 M.Lang thrown to UI 40. (04:14) #11 L.Akers punt 46 yards to the UI 17 fair catch by #21 K.Wetjen at UI 17. <i>3 plays, 6 yards, 01:30</i> tarts at 04:09	
1-10 2-9 3-9 4-9 Nori 1-10 2-5 3-4 4-4 1-10 2-7 3-4 4-1	UI 25 UI 26 UI 26 hwester NU 31 NU 36 NU 37 NU 37 a drive s UI 17 UI 20 UI 23 UI 26	 (06:39) #11 L.Akers kickoff 65 yards to the UI 00, Touchback. (06:39) Shotgun #28 K.Moulton rush middle for 1 yard gain to the UI 26 (#47 M.Kilbane). (05:43) Shotgun #1 B.Sullivan pass incomplete short right to #41 R.VanWetzinga thrown to UI 28 PENALTY UI Ineligible Downfield on Pass declined. (05:49) Shotgun #1 B.Sullivan pass incomplete short right to #49 A.Lentsch thrown to UI 35. The previous play is under automatic review - "Incomplete pass". PLAY OVERTURNED. (Original Play: (05:49) Shotgun #1 B.Sullivan pass complete short right to #49 A.Lentsch thrown to UI 35. The previous play is under automatic review - "Incomplete pass". PLAY OVERTURNED. (Original Play: (05:49) Shotgun #1 B.Sullivan pass complete short right to #49 A.Lentsch caught at UI 35, for 9 yards to the UI 35 (#8 D.Turner), 1ST DOWN). (05:42) #9 R.Dakin punt 43 yards to the NU 31 fair catch by #48 D.Wagner at NU 31. 3 plays, 1 yards, 01:20 n drive starts at 05:39 (05:39) Shotgun #3 R.Hilinski pass complete short left to #88 M.Lang caught at NU 33, for 5 yards to the NU 36 (#6 Z.Lutmer), out of bounds. (04:19) Shotgun #3 R.Hilinski pass incomplete deep middle to #88 M.Lang thrown to UI 40. (04:14) #11 L.Akers punt 46 yards to the UI 17 fair catch by #21 K.Wetjen at UI 17. 3 plays, 6 yards, 01:30 (04:09) (04:08) Shotgun #2 M.White rush left for 3 yards gain to the UI 20 (#14 J.DeHaan). (03:30) Shotgun #8 T.Washington Jr. rush left for 3 yards gain to the UI 23 (#14 J.DeHaan). (02:47) Shotgun #22 M.White rush middle for 3 yards gain to the UI 26 (#6 R.Fitzgerald). (02:00) Timeout. (01:56) #9 R.Dakin punt 52 yards to the NU 22 #48 D.Wagner return for loss of 1 yard to the NU 21 (#39 L.Elkin). 3 plays, 9 yards, 02:20 	
1-10 2-9 3-9 4-9 Nort 1-10 2-5 3-4 4-4 iowa 1-10 2-7 3-4 4-1 Nort	UI 25 UI 26 UI 26 hwester NU 31 NU 36 NU 37 NU 37 a drive s UI 17 UI 20 UI 23 UI 26 hwester	 (06:39) #11 L.Akers kickoff 65 yards to the UI 00, Touchback. (06:39) #11 L.Akers kickoff 65 yards to the UI 00, Touchback. (106:39) Shotgun #28 K.Moulton rush middle for 1 yard gain to the UI 26 (#47 M.Kilbane). (05:54) Shotgun #1 B.Sullivan pass incomplete short right to #41 R.VanWetzinga thrown to UI 28 PENALTY UI Ineligible Downfield on Pass declined. (05:49) Shotgun #1 B.Sullivan pass incomplete short right to #49 A.Lentsch thrown to UI 35. The previous play is under automatic review - "Incomplete pass". PLAY OVERTURNED. (Original Play: (05:49) Shotgun #1 B.Sullivan pass complete short right to #49 A.Lentsch target automatic review - "Incomplete pass". PLAY OVERTURNED. (Original Play: (05:49) Shotgun #1 B.Sullivan pass complete short right to #49 A.Lentsch caught at UI 35, for 9 yards to the UI 35 (#8 D.Turner), 1ST DOWN). (05:42) #9 R.Dakin punt 43 yards to the NU 31 fair catch by #48 D.Wagner at NU 31. 3 plays, 1 yards, 01:20 n drive starts at 05:39 (05:39) Shotgun #3 R.Hilinski pass complete short left to #88 M.Lang caught at NU 33, for 5 yards to the NU 36 (#6 Z.Lutner), out of bounds. (04:55) Shotgun #31 J.Arthurs rush right for 1 yard gain to the NU 37 (#90 B.Allen). (04:19) Shotgun #3 R.Hilinski pass incomplete deep middle to #88 M.Lang thrown to UI 40. (04:14) #11 L.Akers punt 46 yards to the UI 17 fair catch by #21 K.Wetjen at UI 17. 3 plays, 6 yards, 01:30 tarts at 04:09 (04:08) Shotgun #22 M.White rush left for 3 yards gain to the UI 20 (#14 J.DeHaan). (02:47) Shotgun #22 M.White rush middle for 3 yards gain to the UI 26 (#6 R.Fitzgerald). (02:00) Timeout. (01:56) #9 R.Dakin punt 52 yards to the NU 22 #48 D.Wagner return for loss of 1 yard to the NU 21 (#39 L.Elkin). 3 plays, 9 yards, 02:20 n drive starts at 01:49 	
1-10 2-9 3-9 4-9 Nort 1-10 2-5 3-4 4-4 1-10 2-7 3-4 4-1 4-1 Nort 1-10 2-10	UI 25 UI 26 UI 26 hwester NU 31 NU 36 NU 37 NU 37 a drive s UI 17 UI 20 UI 23 UI 26 hwester NU 21 NU 21	 (06:39) #11 L.Akers kickoff 65 yards to the UI 00, Touchback. tarts at 06:39 (06:39) Shotgun #28 K.Moulton rush middle for 1 yard gain to the UI 26 (#47 M.Kilbane). (05:54) Shotgun #1 B.Sullivan pass incomplete short right to #41 R.VanWetzinga thrown to UI 28 PENALTY UI Ineligible Downfield on Pass declined. (05:49) Shotgun #1 B.Sullivan pass incomplete short right to #49 A.Lentsch thrown to UI 35. The previous play is under automatic review - "Incomplete pass". PLAY OVERTURNED. (Original Play: (05:49) Shotgun #1 B.Sullivan pass complete short right to #49 A.Lentsch travent, 1ST DOWN). (05:49) B.Dakin punt 43 yards to the NU 35, for 9 yards to the UI 35 (#8 D.Turner), 1ST DOWN). (05:42) #9 R.Dakin punt 43 yards to the NU 31 fair catch by #48 D.Wagner at NU 31. 3 plays, 1 yards, 01:20 n drive starts at 05:39 (05:39) Shotgun #3 R.Hilinski pass complete short left to #88 M.Lang caught at NU 33, for 5 yards to the NU 36 (#6 Z.Lutner), out of bounds. (04:19) Shotgun #3 R.Hilinski pass incomplete deep middle to #88 M.Lang thrown to UI 40. (04:14) #11 L.Akers punt 46 yards to the UI 17 fair catch by #21 K.Wetjen at UI 17. 3 plays, 6 yards, 01:30 (04:08) Shotgun #22 M.White rush left for 3 yards gain to the UI 20 (#14 J.DeHaan). (02:47) Shotgun #22 M.White rush middle for 3 yards gain to the UI 23 (#14 J.DeHaan). (02:47) Shotgun #22 M.White rush middle for 3 yards gain to the UI 23 (#14 J.DeHaan). (02:47) Shotgun #22 M.White rush middle for 3 yards gain to the UI 26 (#6 R.Fitzgerald). (02:47) Shotgun #3 R.Hilinski pass incomplete short right thrown to NU 35. (01:40) Shotgun #3 R.Hilinski pass incomplete short right thrown to NU 35. (01:44) Shotgun #3 R.Hilinski pass incomplete short middle to #31 J.Arthurs caught at NU 23, for 4 yards to the NU 25 (#41 	
1-10 2-9 3-9 4-9 Nort 1-10 2-5 3-4 4-4 1-10 2-7 3-4 4-1 4-1 Nort 1-10 2-10	UI 25 UI 26 UI 26 UI 26 hwester NU 31 NU 36 NU 37 NU 37 drive s UI 17 UI 20 UI 23 UI 26 hwester NU 21 NU 21 NU 21	 (06:39) #11 L.Akers kickoff 65 yards to the UI 00, Touchback. (atrs at 06:39) (06:39) Shotgun #28 K.Moulton rush middle for 1 yard gain to the UI 26 (#47 M.Kilbane). (06:39) Shotgun #1 B.Sullivan pass incomplete short right to #41 R.VanWetzinga thrown to UI 28 PENALTY UI Ineligible Downfield on Pass declined. (05:49) Shotgun #1 B.Sullivan pass incomplete short right to #49 A.Lentsch thrown to UI 35. The previous play is under automatic review - "Incomplete pass". PLAY OVERTURNED. (Original Play: (05:49) Shotgun #1 B.Sullivan pass complete short right to #49 A.Lentsch caught at UI 35, for 9 yards to the UI 35 (#8 D.Turner), 1ST DOWN). (05:42) #9 R.Dakin punt 43 yards to the NU 31 fair catch by #48 D.Wagner at NU 31. 3 plays, 1 yards, 01:20 n drive starts at 05:39 (05:39) Shotgun #3 R.Hilinski pass complete short left to #88 M.Lang caught at NU 33, for 5 yards to the NU 36 (#6 Z.Lutner), out of bounds. (04:19) Shotgun #3 R.Hilinski pass incomplete deep middle to #88 M.Lang thrown to UI 40. (04:14) #11 L.Akers punt 46 yards to the UI 17 fair catch by #21 K.Wetjen at UI 17. 3 plays, 6 yards, 01:30 (04:09) Shotgun #22 M.White rush left for 3 yards gain to the UI 20 (#14 J.DeHaan). (03:30) Shotgun #22 M.White rush left for 3 yards gain to the UI 26 (#6 R.Fitzgerald). (02:47) Shotgun #3 R.Hilinski pass incomplete short right thrown to NU 35. (01:49) Shotgun #3 R.Hilinski pass incomplete short right thrown to NU 35. (01:49) Shotgun #3 R.Hilinski pass incomplete for 3 yards gain to the UI 26 (#6 R.Fitzgerald). (02:47) Shotgun #3 R.Hilinski pass incomplete short right thrown to NU 38. (01:49) Shotgun #3 R.Hilinski pass incomplete short right thrown to NU 38. (01:49) Shotgun #3 R.Hilinski pass incomplete short right thrown to NU 38. (01:49) Shotgun #3 R.Hilinski pass complete short middle to #6 L.Albright thrown to NU 38. (01:49) Shotgun #3 R.Hi	
1-10 2-9 3-9 4-9 Nori 1-10 2-5 3-4 4-4 1-10 2-7 3-4 4-1 Nori 1-10 2-10 3-10 4-6	UI 25 UI 26 UI 26 NU 26 hwester NU 31 NU 36 NU 37 NU 37 drive s UI 17 UI 20 UI 23 UI 26 hwester NU 21 NU 21 NU 25	 (06:39) #11 L.Akers kickoff 65 yards to the UI 00, Touchback. (atrs at 06:39) (60:39) Shotgun #28 K.Moulton rush middle for 1 yard gain to the UI 26 (#47 M.Kilbane). (05:54) Shotgun #1 B.Sullivan pass incomplete short right to #41 R.VanWetzinga thrown to UI 28 PENALTY UI Ineligible Downfield on Pass declined. (05:49) Shotgun #1 B.Sullivan pass incomplete short right to #49 A.Lentsch thrown to UI 35. The previous play is under automatic review - "Incomplete pass". PLAY OVERTURNED. (Original Play: (05:49) Shotgun #1 B.Sullivan pass complete short right to #49 A.Lentsch caught at UI 35, for 9 yards to the UI 35 (#8 D.Turner), 1ST DOWN). (05:42) #9 R.Dakin punt 43 yards to the NU 31 fair catch by #48 D.Wagner at NU 31. 3 plays, 1 yards, 01:20 n drive starts at 05:39 (05:39) Shotgun #3 R.Hilinski pass complete short left to #88 M.Lang caught at NU 33, for 5 yards to the NU 36 (#6 Z.Lutner), out of bounds. (04:55) Shotgun #31 J.Arthurs rush right for 1 yard gain to the NU 37 (#90 B.Allen). (04:19) Shotgun #3 R.Hilinski pass incomplete deep middle to #88 M.Lang thrown to UI 40. (04:14) #11 L.Akers punt 46 yards to the UI 7 fair catch by #21 K.Wetjen at UI 17. 3 plays, 6 yards, 01:30 tarts at 04:09 (04:08) Shotgun #22 M.White rush left for 3 yards gain to the UI 20 (#14 J.DeHaan). (02:00) Timeout. (01:69) #9 R.Dakin punt 52 yards to the NU 22 #48 D.Wagner return for loss of 1 yard to the NU 21 (#39 L.Elkin). 3 plays, 9 yards, 02:20 n drive starts at 01:49 (01:49) Shotgun #3 R.Hilinski pass incomplete short right thrown to NU 35. (01:40) Shotgun #3 R.Hilinski pass incomplete short middle to #36 L.Albright thrown to NU 38. (01:40) Shotgun #3 R.Hilinski pass incomplete short middle to #31 J.Arthurs caught at NU 23, for 4 yards to the NU 25 (#41 J.Harrel!! #51 L.Gatfiney). 	

2 plays, 8 yards, 00:58

POWERED BY genius sports

Time

Conversions



Summary	Score	Poss	R	Ρ	Х	т	3rd	4td	Rushing	Passing	Penalties
Northwestern	7	06:19	1	3	1	5	0-3	0-0	510	5-10-0-58	1-5
lowa	0	09:01	0	0	0	0	0-4	0-0	11-27	1-3-04	1-15





FOURTH QUARTER	NU	UI				
Score	7	0				
FIRST DOWNS	5	0				
RUSHES-YARDS (NET)	510	11-27				
PASSING YDS (NET)	58	-4				
Passes Cmp-Att-Int	5-10-0	1-3-0				
TOTAL OFFENSE PLAYS-YARDS	15-48	14-23				
Fumble Returns-Yards	0-0	0-0				
Punt Returns-Yards	2-71	0-0				
Kickoff Returns-Yards	0-0	0-0				
Interception Returns-Yards	0-0	0-0				
Punts (Number-Avg)	3-46.3	4-47.8				
Fumbles-Lost	1-1	0-0				
Penalties-Yards	1-5	1-15				
Possession Time	06:19	09:01				
Third-Down Conversions	0 of 3	0 of 4				
Fourth-Down Conversions	0 of 0	0 of 0				
Red-Zone Scores-Chances	0-1	0-0				
NORTHWESTERN	IOWA					
Rushing No. Gain Loss Net TD Lg Avg	Rushing No. Gain Loss	Net TD Lg Avg				

Rushing	No.	Gain	Loss	Net	TD	Lg	Avg	Rushing	No.	Gain	Loss	Net	TD	Lg	Avg
Cam Porter	er 1 7 0 7 0 7		7	7.0	Max White	4	14	0	14	0	5	3.5			
Jake Arthurs	1 1 0 1 0 1		1.0	Jaziun Patterson	2	6	0	6	0	3	3.0				
Joseph Himon II 1 0		2	-2	0	0	-2.0	Terrell Washington Jr.	3	5	0	5	0	3	1.7	
Ryan Hilinski	1	0	4	-4	0	0	-4.0	Kamari Moulton	2	2	0	2	0	1	1.0
Passing	C-A-I	١	íds T	D	Long		Sack	Passing	C-A-I	Y	ds	TD	Long		Sack
Ryan Hilinski	5-8-0		58	0	21		0	Brendan Sullivan	1-3-0	-	-4	0	0		0
Jack Lausch	0-2-0		0 0		0		1								
Receiving	TAR	No.	Yards	YA	C J	D	Long	Receiving	TAR	No.	Yards	s YA		ГD	Long
Thomas Gordon	1 1 21 1			0	21	Jacob Gill	1	1	-4	()	0	0		
Donnie Gray	nie Gray 1 1 16		6	;	0	16	Rusty VanWetzinga	1	0	0	()	0	0	
Hayden Eligon II 1 1		1	12	6 0		0	12 Andrew Lentsch		1	0 0		(0		0
Marshall Lang	3	1	5	3	}	0	5								
Punting	No.	Yds	Avg	Lor	ig I	ln20	тв	Punting	No.	Yds	Avg	Lor	ng	In20	тв
Luke Akers	3	139	46.3	49)	1	0	Rhys Dakin	4	191	47.8	52	2	0	0
Punt Returns	No.		Yards		TD	L	.ong	Punt Returns	No.		Yards	•	TD	L	ong
Drew Wagner	2		71		1		72								
Kick Returns	No.		Yards	•	ΓD	L	.ong	Kick Returns	No.		Yards	•	TD	L	ong
Tackles	UA-	A	Total	;	Sacks		TFL	Tackles	UA-A	4	Total	;	Sacks		TFL
Joe DeHaan	2-0		2		0.0		0.0	Brian Allen	1-0		1		0.0		0.0
Mac Uihlein	1-1		2		0.0		0.0	Deshaun Lee	1-0		1		0.0		0.0
Aidan Hubbard 0-1			1	0.0			0.0	Jaden Harrell	0-1		1		0.0		0.0
Damon Walters	1-0		1		0.0		1.0	Jaylen Watson	1-0		1		0.0		0.0
Qtr Time Scoring	Play														V-H
4th 06:39 NU - #48	D.Wagner	r 72 yd	punt retu	'n (#11	L.Aker	s kic	k) 02·11								7-0

