

#### SCORE BY QUARTERS

Team	1st	2nd	3rd	4th	Total
Pittsburgh	0	0	7	2	9
Louisville	10	17	10	0	37

#### SCORING SUMMARY

Qtr	Time	Scoring Play	V-H
1st	06:35	LOU - #38 B.Travelstead 41 yd FG, 10-57, 05:19	0-3
1st	01:54	LOU - #25 I.Brown 1 yd rush (#38 B.Travelstead kick), 5-82, 02:18	0-10
2nd	12:33	LOU - #1 J.Brooks 15 yd pass from #9 T.Shough (#38 B.Travelstead kick), 6-50, 02:22	0-17
2nd	03:58	LOU - #25 I.Brown 15 yd rush (#38 B.Travelstead kick), 1-15, 00:08	0-24
2nd	00:05	LOU - #38 B.Travelstead 36 yd FG, 10-42, 02:03	0-27
3rd	13:58	LOU - #0 C.Bell 68 yd pass from #9 T.Shough (#38 B.Travelstead kick), 3-75, 01:02	0-34
3rd	03:58	PIT - #9 K.Mumpfield 8 yd pass from #19 N.Yarnell (#90 B.Sauls kick), 8-75, 02:37	7-34
3rd	00:24	LOU - #38 B.Travelstead 40 yd FG, 8-37, 03:34	7-37
4th	12:32	PIT - SAFETY, 00:54	9-37

#### TIME DETAILS

Kickoff time: 04:05 PM End of Game: 07:25 PM Total elapsed: 03:20

#### OFFICIALS

Referee: Gary Patterson Umpire: Michael Wooten Linesman: John Hoffman Line judge: Alex Amaya Back judge: Scott Prewitt Field judge: Michael Wooten Side judge: Jerry Walter Center judge: Tee Jones Replay Official: Bill Stimmel

#### WEATHER

Weather: Cloudy 43 F Wind: South West 7 mph





### FULL GAME

#### PITTSBURGH

RUSHING	No.	Gain	Loss	Net	TD	Lg	Avg
Desmond Reid	19	74	15	59	0	18	3.1
Nate Yarnell	3	12	0	12	0	11	4.0
Eli Holstein	2	9	4	5	0	9	2.5
Derrick Davis Jr.	1	0	0	0	0	0	0.0
David Lynch	2	2	3	-1	0	2	-0.5
Totals:	27	97	22	75	0	18	2.8

PASSING		C-A	<b>-</b> I	Yds	TD	L	ong	Sack
Nate Yarnell		11-2	3-1	96	1		22	0
David Lynch		5-7	-1	43	0		17	1
Eli Holstein		3-5	-1	51	0		26	1
	Totals:	19-3	5-3	190	1		26	2
RECEIVING		TAR	No.	Yard	s Y	AC	TD	Long
Konata Mumpfield		6	4	51	1	2	1	26
Desmond Reid		5	4	28	3	32	0	21
Gavin Bartholomew		4	3	28		9	0	11
Daejon Reynolds		3	2	36		5	0	22
Kenny Johnson		6	2	25	1	4	0	17
Jake Overman		2	2	10		6	0	6
Juelz Goff		1	1	7		5	0	7
Allen Bryant		2	1	5		0	0	5
Derrick Davis Jr.		1	0	0		0	0	0
Zion Fowler-El		1	0	0		0	0	0
Raphael Williams Jr.		4	0	0		0	0	0
	Totals:	35	19	190	8	3	1	26
PUNTING		No.	Yds	Avg	Lo	ng	In20	) TB
Caleb Junko		5	249	49.8	6	7	2	1
	Totals:	5	249	49.8	6	7	2	1
				-				

RETURNS		Punt		ł	Kickof	f	Intercept			
	No	Yds	Lg	No	Yds	Lg	No	Yds	Lg	
Desmond Reid	1	3	3	0	0	0	0	0	0	
Kenny Johnson	0	0	0	2	46	26	0	0	0	
Josh McCarty	0	0	0	1	20	20	0	0	0	
Totals:	1	3	3	3	66	26	0	0	0	
FIELD GOALS	_	-	Qtr	Ti	ime	Dis	st	Res	ult	

KICKOFFS	No.	Yard	s	Avg	ΤВ	OB
Ben Sauls	2	130		65.0	2	0
ALL-PURPOSE	Rush	Rcv	KR	PR	IR	Total
Desmond Reid	59	28	0	3	0	90
Kenny Johnson	0	25	46	0	0	71
Konata Mumpfield	0	51	0	0	0	51
Daejon Reynolds	0	36	0	0	0	36
FUMBLES Pittsburgh - None						

Louisville - None

#### LOUISVILLE

RUSHING		No.	Gain	Loss	Net	TD	Lg	Avg
Isaac Brown		13	100	7	93	2	47	7.2
Duke Watson		11	69	0	69	0	22	6.3
Keyjuan Brown		6	35	0	35	0	10	5.8
Maurice Turner		6	22	0	22	0	9	3.7
Donald Chaney, Jr.		3	3	2	1	0	2	0.3
Duane Martin		1	0	0	0	0	0	0.0
TEAM		2	0	2	-2	0	0	-1.0
Tyler Shough		3	9	15	-6	0	9	-2.0
	Totals:	45	238	26	212	2	47	4.7
PASSING		C	-A-I	Yds	TD	Lon	g	Sack
Tyler Shough		17	-28-0	293	2	68	;	2
	Totals:	17	-28-0	293	2	68	;	2

RECEIVING	TAR	No.	Yards	YAC	TD	Long
Cataurus Hicks	6	6	63	41	0	20
Ja'Corey Brooks	11	4	68	7	1	31
Chris Bell	3	2	101	65	1	68
Nate Kurisky	4	2	33	16	0	23
Duke Watson	2	1	16	20	0	16
Isaac Brown	2	1	9	5	0	9
Kris Hughes	1	1	3	1	0	3
Totals:	29	17	293	155	2	68

PUNTING			No.	Yds	Avg	Lo	ng	In20	ТВ
Brady Hodges			1	38	38.0	3	8	1	0
Carter Schwartz			1	34	34.0	3	4	0	0
	Tot	als:	2	72	36.0	3	8	1	0
RETURNS		Pun	t	I	<b>Kicko</b>	ff		nter	cept
	No	Yds	: Lg	No	Yds	Lg	No	Yd	s Lg
Ja'Corey Brooks	3	37	22	0	0	0	0	0	0
Stanquan Clark	0	0	0	0	0	0	2	0	0
Corey Thornton	0	0	0	0	0	0	1	0	0
Totals:	3	37	22	0	0	0	3	0	0
FIELD GOALS	_		Qtr	т	ime	Di	st	Re	esult
Brock Travelstead			1st	0	6:35	4	1	G	OOD
Brock Travelstead			2nd 00:05		0:05	3	6	G	OOD
Brock Travelstead			3rd	0	00:24		0	G	OOD
KICKOFFS		-	No.	Ya	rds	Avç	1	ΤВ	OB
Brock Travelstead			6	3	67	61.2	2	1	0
Nick Keller			3	18	82	60.7	7	0	0
ALL-PURPOSE		-	Rush	Rc	v Ki	R P	R	IR	Total
Ja'Corey Brooks			0	68	3 0	3	7	0	105
Isaac Brown			93	9	0	(	)	0	102
Chris Bell			0	10	1 0	(	)	0	101
Duke Watson			69	16	6 0	(	)	0	85





FULL GAME	PIT	LOU
FIRST DOWNS	18	26
Rushing	6	12
Passing	8	13
Penalty	4	1
NET YARDS RUSHING	75	212
Rushing Attempts	27	45
Average Per Rush	2.8	4.7
Rushing Touchdowns	0	2
Yards Gained Rushing	97	238
Yards Lost Rushing	22	26
NET YARDS PASSING	190	293
Completions-Attempts-Int	19-35-3	17-28-0
Average Per Attempt	5.4	10.5
Average Per Completion	10.0	17.2
Passing Touchdowns	1	2
TOTAL OFFENSE YARDS	265	505
Total offense plays	62	73
Average Gain Per Play	4.3	6.9
Fumbles: Number-Lost	0-0	0-0
Penalties: Number-Yards	4-45	7-65
PUNTS-YARDS	5-249	2-72
Average Yards Per Punt	49.8	36.0
Net Yards Per Punt	38.4	34.5
Inside 20	2	1
50+ Yards	2	0
Touchbacks	1	0
Fair catch	0	0
KICKOFF-YARDS	2-130	9-549
Average Yards Per Kickoff	65.0	61.0
Net Yards Per Kickoff	40	40.6
Touchbacks	2	1
Fair Catch Yards	0	93
Punt returns: Number-Yards-TD	1-3-0	3-37-0
Average Per Return	3.0	12.3
Kickoff returns: Number-Yds-TD	3-66-0	0-0-0
Average Per Return	22.0	0.0
Interceptions: Number-Yds-TD	0-0-0	3-0-0
Fumble Returns: Number-Yds-TD	0-0-0	0-0-0
Miscellaneous Yards	0	0
Possession Time	25:34	34:26
1st Quarter	07:23	07:37
2nd Quarter	06:33	08:27
3rd Quarter	06:59	08:01
4th Quarter	04:39	10:21
Third-Down Conversions	4-12	7-12
Fourth-Down Conversions	1-3	0-1
Red-Zone Scores-Chances	1-2	4-6
Touchdowns	1	3
Field goals	0	1
Sacks By: Number-Yards	2-15	2-7
PAT Kicks	1-1	4-4
2Pts Conversions	0-0	0-0
Field Goals	0-0	3-3
Points off Turnover	0	10





#### FULL GAME PITTSBURGH

#	Name		Solo	Ast	Total	Sacks-Yds	TFL-Yds	FF	FR-Yds	Int-Yds	BrUp	Blks	QBH
3	Donovan McMillon		5	8	13	0.0-0	0.0-0	0	0-0	0-0	0	0	0
9	Kyle Louis		4	6	10	0.0-0	1.0-6	0	0-0	0-0	0	0	0
55	Sean FitzSimmons		6	3	9	1.0-13	1.0-13	0	0-0	0-0	0	0	0
31	Rasheem Biles		3	3	6	0.0-0	0.0-0	0	0-0	0-0	0	0	0
10	Ryland Gandy		3	2	5	0.0-0	0.0-0	0	0-0	0-0	0	0	0
15	Rashad Battle		2	3	5	0.0-0	0.0-0	0	0-0	0-0	1	0	0
7	Javon McIntyre		1	3	4	0.0-0	0.0-0	0	0-0	0-0	0	0	0
16	Jesse Anderson		1	3	4	0.0-0	0.0-0	0	0-0	0-0	0	0	0
38	Keye Thompson		0	3	3	0.0-0	0.0-0	0	0-0	0-0	0	0	0
0	Braylan Lovelace		0	3	3	0.0-0	0.5-1	0	0-0	0-0	0	0	0
5	Phillip O'Brien Jr.		2	0	2	0.0-0	0.0-0	0	0-0	0-0	0	0	0
25	Jahsear Whittington		2	0	2	0.0-0	0.0-0	0	0-0	0-0	0	0	0
28	Noah Biglow		2	0	2	0.0-0	0.0-0	0	0-0	0-0	0	0	0
21	Shadarian Harrison		1	1	2	0.0-0	0.5-1	0	0-0	0-0	0	0	0
30	Brandon George		1	1	2	0.0-0	0.0-0	0	0-0	0-0	0	0	0
12	Cruce Brookins		1	1	2	0.0-0	0.0-0	0	0-0	0-0	0	0	0
11	Nick James		0	2	2	0.0-0	0.0-0	0	0-0	0-0	0	0	0
14	Chief Borders		0	2	2	0.0-0	0.0-0	0	0-0	0-0	0	0	0
44	Jimmy Scott		1	0	1	0.0-0	1.0-1	0	0-0	0-0	0	0	1
95	Francis Brewu		1	0	1	1.0-2	1.0-2	0	0-0	0-0	0	0	0
		Totals	36	44	80	2.0-15	5.0-24	0	0-0	0-0	1	0	1

### LOUISVILLE

# Name		Solo	Ast	Total	Sacks-Yds	TFL-Yds	FF	FR-Yds	Int-Yds	BrUp	Blks	QBH
34 T.J. Quinn		3	6	9	0.0-0	0.0-0	0	0-0	0-0	0	0	0
6 Stanquan Clark		3	4	7	0.0-0	0.0-0	0	0-0	2-0	0	0	0
35 Antonio Watts		4	1	5	0.0-0	1.0-6	0	0-0	0-0	0	0	0
3 Quincy Riley		3	2	5	0.0-0	0.0-0	0	0-0	0-0	1	0	0
26 M.J. Griffin		2	3	5	0.0-0	0.0-0	0	0-0	0-0	1	0	0
12 Tamarion McDonal	d	2	2	4	0.0-0	0.5-2	0	0-0	0-0	0	0	0
9 Ashton Gillotte		3	0	3	2.0-7	3.0-13	0	0-0	0-0	0	0	1
99 Dezmond Tell		2	1	3	0.0-0	1.0-2	0	0-0	0-0	0	0	0
14 Corey Thornton		2	1	3	0.0-0	0.0-0	0	0-0	1-0	0	0	0
21 D'Angelo Hutchinso	n	1	2	3	0.0-0	0.5-1	0	0-0	0-0	0	0	0
10 Ben Perry		1	2	3	0.0-0	0.0-0	0	0-0	0-0	1	0	0
15 Dan Foster, Jr.		1	2	3	0.0-0	0.0-0	0	0-0	0-0	1	0	0
23 Tahveon Nicholson		2	0	2	0.0-0	1.0-1	0	0-0	0-0	0	0	0
90 Rene Konga		1	1	2	0.0-0	0.0-0	0	0-0	0-0	0	0	0
49 Kris Hughes		1	0	1	0.0-0	0.0-0	0	0-0	0-0	0	0	0
33 Myles Jernigan		1	0	1	0.0-0	0.0-0	0	0-0	0-0	0	0	0
28 Daeh McCullough		1	0	1	0.0-0	0.0-0	0	0-0	0-0	0	0	0
41 Ramon Puryear		0	1	1	0.0-0	0.0-0	0	0-0	0-0	0	0	3
50 Thor Griffith		0	1	1	0.0-0	0.0-0	0	0-0	0-0	0	0	0
18 T.J. Capers		0	1	1	0.0-0	0.0-0	0	0-0	0-0	0	0	0
	Totals	33	30	63	2.0-7	7.0-25	0	0-0	3-0	4	0	4





#### PITTSBURGH

	_
LOUISVILLI	=

Pos	##	OFFENSE	Pos	##	OFFENSE
RB	0	Reid, Desmond	WR	0	Bell, Chris
QB	10	Holstein, Eli	WR	1	Brooks, Ja'Corey
WR	2	Johnson, Kenny	RB	25	Brown, Isaac
WR	5	Williams Jr., Raphael	OL	50	Nygra, Pete
OL	55	Williams, BJ	OL	56	Brown, Renato
OL	58	Moore, Terrence	OL	68	Gonzalez, Michael
OL	61	Jacoby, Ryan	OL	70	Sylvester, Trevonte
OL	70	Baer, Ryan	OL	71	Mills, Monroe
OL	72	Montgomery, Isaiah	WR	81	Hicks, Cataurus
TE	86	Bartholomew, Gavin	TE	83	Redman, Mark
WR	9	Mumpfield, Konata	QB	9	Shough, Tyler
Pos	##	DEFENSE	Pos	##	DEFENSE
Pos DB	<b>##</b> 10	<b>DEFENSE</b> Gandy, Ryland	Pos DB	<b>##</b> 12	<b>DEFENSE</b> McDonald, Tamarion
DB	10	Gandy, Ryland	DB	12	McDonald, Tamarion
DB DL	10 11	Gandy, Ryland James, Nick	DB DB	12 14	McDonald, Tamarion Thornton, Corey
DB DL DB	10 11 15	Gandy, Ryland James, Nick Battle, Rashad	DB DB S	12 14 26	McDonald, Tamarion Thornton, Corey Griffin, M.J.
DB DL DB DE	10 11 15 2	Gandy, Ryland James, Nick Battle, Rashad Matlack, Nate	DB DB S CB	12 14 26 3	McDonald, Tamarion Thornton, Corey Griffin, M.J. Riley, Quincy
DB DL DB DE DB	10 11 15 2 3	Gandy, Ryland James, Nick Battle, Rashad Matlack, Nate McMillon, Donovan	DB DB S CB LB	12 14 26 3 34	McDonald, Tamarion Thornton, Corey Griffin, M.J. Riley, Quincy Quinn, T.J.
DB DL DB DE DB LB	10 11 15 2 3 30	Gandy, Ryland James, Nick Battle, Rashad Matlack, Nate McMillon, Donovan George, Brandon	DB DB S CB LB DB	12 14 26 3 34 35	McDonald, Tamarion Thornton, Corey Griffin, M.J. Riley, Quincy Quinn, T.J. Watts, Antonio
DB DL DB DE DB LB	10 11 15 2 3 30 31	Gandy, Ryland James, Nick Battle, Rashad Matlack, Nate McMillon, Donovan George, Brandon Biles, Rasheem	DB DB S CB LB DB DL	12 14 26 3 34 35 41	McDonald, Tamarion Thornton, Corey Griffin, M.J. Riley, Quincy Quinn, T.J. Watts, Antonio Puryear, Ramon
DB DL DB DE DB LB LB DL	10 11 15 2 3 30 31 44	Gandy, Ryland James, Nick Battle, Rashad Matlack, Nate McMillon, Donovan George, Brandon Biles, Rasheem Scott, Jimmy	DB DB S CB LB DB DL LB	12 14 26 3 34 35 41 6	McDonald, Tamarion Thornton, Corey Griffin, M.J. Riley, Quincy Quinn, T.J. Watts, Antonio Puryear, Ramon Clark, Stanquan

#### Pittsburgh

0-Lovelace, Braylan, 12-Brookins, Cruce, 14-Borders, Chief, 16-Lynch, David, 16-Anderson, Jesse, 17-Ojiegbe, David, 18-Crumpley, Tamarion, 19-Yarnell, Nate, 21-Harrison, Shadarian, 23-Fowler-El, Zion, 25-Whittington, Jahsear, 26-Goff, Juelz, 26-Bryant, Allen, 28-Biglow, Noah, 3-Reynolds, Daejon, 32-Marcelin, Jeremiah, 34-Davis Jr., Derrick, 35-McCarty, Josh, 38-Thompson, Keye, 4-Johnson, Nahki, 45-Bennett, Dylan, 47-Upadhyayula, Nilay, 48-Crawford, Nico, 5-O'Brien Jr., Phillip, 50-Collier, Jason, 59-Lapi, Nick, 6-Temple, Nate, 71-Carretta, Ryan, 74-Enos Jr., Terrence, 77-Brown, Jackson, 8-Lynum, Tamon, 82-Thomas, Malachi, 84-McConnachie, Jake, 87-Overman, Jake, 90-Sauls, Ben, 90-Edwards, Sincere, 91-Junko, Caleb, 92-Guess, Cam, 95-Brewu, Francis, 97-Neal, Isaiah

#### Louisville

10-Perry, Ben, 13-Williams, Aaron, 15-Foster, Jr., Dan, 15-Bailey, Harrison, 17-Egan, Travis, 18-Capers, T.J., 19-Logan, Tramel, 21-Hutchinson, D'Angelo, 21-Chaney, Jr., Donald, 22-Brown, Keyjuan, 23-Nicholson, Tahveon, 26-Watson, Duke, 28-McCullough, Daeh, 30-Mosby, Rae'Mon, 32-Davis, Jurriente, 33-Jernigan, Myles, 38-Travelstead, Brock, 39-Schwartz, Carter, 4-Turner, Maurice, 42-Minkins, Jaden, 43-Carter, Trent, 45-Martin, Duane, 47-King, Jaedon, 48-Kochav, Shai, 49-Hughes, Kris, 50-Griffith, Thor, 51-Collins, Austin, 53-Covington, Drew, 54-Panariello, Jaxon, 73-Sanker, Madden, 76-Mendoza, Jonathan, 78-Crocker, Joe, 85-Kurisky, Nate, 88-Skinner, Jaleel, 90-Konga, Rene, 91-Kinley, Richard, 93-Hodges, Brady, 98-Keller, Nick, 98-Green, Adonijah





#### PITTSBURGH

Drive Started						Drive I	Ended	Consumed		
Team	Qtr	Spot	Time	Obtained	Spot	Time	How lost	PI - Yds	TOP	
PIT	1st	PIT25	15:00	Kickoff	LOU07	11:54	Interception	9 - 68	03:06	
PIT		PIT25	06:35	Kickoff	PIT44	04:12	Punt	5 - 19	02:23	
PIT		PIT25	01:54	Kickoff	LOU50	14:55	Downs	5 - 25	01:59	
PIT	2nd	PIT25	12:33	Kickoff	PIT49	09:43	Downs	7 - 24	02:50	
PIT		PIT33	08:46	Punt	PIT31	07:13	Punt	32	01:33	
PIT		PIT01	04:16	Downs	PIT01	04:06	Interception	2 - 0	00:10	
PIT		PIT27	03:52	Kickoff	PIT36	02:08	Punt	3 - 9	01:44	
PIT		PIT25	00:05	Kickoff	PIT26	00:00	End of half	1 - 1	00:05	
PIT	3rd	PIT25	13:58	Kickoff	LOU46	10:00	Punt	9 - 29	03:58	
PIT		PIT25	06:35	Punt	LOU00	03:58	<b>*TOUCHDOWN</b>	8 - 75	02:37	
PIT		PIT23	00:17	Kickoff	PIT32	13:26	Punt	3 - 9	01:51	
PIT	4th	PIT35	12:26	Kickoff	LOU22	09:27	Interception	7 - 43	02:59	

Pittsburgh	Q1	Q2	Q3	Q4	H1	H2	Total
Time of possession	07:23	06:33	06:59	04:39	13:56	11:38	25:34
3rd down conversions	1-3	1-4	2-4	0-1	2-7	2-5	4-12
Average field position	PIT25	PIT22	PIT24	PIT35	PIT23	PIT27	PIT25
4th down conversions	0-1	0-1	0-0	1-1	0-2	1-1	1-3

#### LOUISVILLE

		Drive Started					Dri	Cons	Consumed		
Team	Qtr	Spot	Time	Obtai	ned	Spot	Time		How lost	PI - Yds	TOP
LOU	1st	LOU20	11:54	Interce	ption	PIT23	06:35		*FIELD GOAL	10 - 57	05:19
LOU		LOU18	04:12	Pu	nt	PIT00	01:54		*TOUCHDOWN	5 - 82	02:18
LOU	2nd	LOU50	14:55	Dow	ns	PIT00	12:33		*TOUCHDOWN	6 - 50	02:22
LOU		PIT49	09:43	Dow	ns	LOU47	08:46		Punt	34	00:57
LOU		LOU33	07:13	Pu	nt	PIT01	04:16		Downs	8 - 66	02:57
LOU		PIT15	04:06	Interce	eption	PIT00	03:58		*TOUCHDOWN	1 - 15	00:08
LOU		LOU39	02:08	Pu	nt	PIT19	00:05		*FIELD GOAL	10 - 42	02:03
LOU	3rd	LOU25	15:00	Kick	off	PIT00	13:58		*TOUCHDOWN	3 - 75	01:02
LOU		LOU20	10:00	Pu	nt	LOU41	06:35	Punt		5 - 21	03:25
LOU		LOU40	03:58	Kick	off	PIT23	00:24		*FIELD GOAL	8 - 37	03:34
LOU	4th	LOU01	13:26	Pu	nt	LOU00	12:32		*SAFETY	21	00:54
LOU		LOU06	09:27	Interce	eption	PIT14	00:00		End of half	15 - 80	09:27
Louisville				Q1	Q2	Q3		Q4	H1	H2	Total
Time of po	ssession			07:37	08:27	08:01		10:21	16:04	18:22	34:26
3rd down o	onversions			0-1	4-6	2-4		1-1	4-7	3-5	7-12
Average fi	eld position			LOU19	PIT48	LOU28		LOU04	LOU42	LOU18	LOU32
4th down conversions 0-0 0				0-1	0-0		0-0	0-1	0-0	0-1	





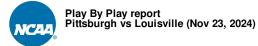
TeamQtrSpotTimeObtainedPIT1stPIT2515:00KickoffLOULOU2011:54InterceptionPITPIT2506:35Kickoff	LOU07 n PIT23 PIT44 PIT00	Time 11:54 06:35 04:12 01:54	How lost Interception *FIELD GOAL Punt	<b>PI - Yds</b> 9 - 68 10 - 57 5 - 19	<b>TOP</b> 03:06 05:19
LOULOU2011:54InterceptionPITPIT2506:35Kickoff	n PIT23 PIT44 PIT00	06:35 04:12	*FIELD GOAL	10 - 57	05:19
PIT PIT25 06:35 Kickoff	PIT44 PIT00	04:12			
	PIT00	-	Punt	5 - 19	
		01.54		5-15	02:23
LOU LOU18 04:12 Punt		01.54	<b>*TOUCHDOWN</b>	5 - 82	02:18
PIT PIT25 01:54 Kickoff	LOU50	14:55	Downs	5 - 25	01:59
LOU 2nd LOU50 14:55 Downs	PIT00	12:33	<b>*TOUCHDOWN</b>	6 - 50	02:22
PIT PIT25 12:33 Kickoff	PIT49	09:43	Downs	7 - 24	02:50
LOU PIT49 09:43 Downs	LOU47	08:46	Punt	34	00:57
PIT PIT33 08:46 Punt	PIT31	07:13	Punt	32	01:33
LOU LOU33 07:13 Punt	PIT01	04:16	Downs	8 - 66	02:57
PIT PIT01 04:16 Downs	PIT01	04:06	Interception	2 - 0	00:10
LOU PIT15 04:06 Interception	n PIT00	03:58	<b>*TOUCHDOWN</b>	1 - 15	00:08
PIT PIT27 03:52 Kickoff	PIT36	02:08	Punt	3 - 9	01:44
LOU LOU39 02:08 Punt	PIT19	00:05	*FIELD GOAL	10 - 42	02:03
PIT PIT25 00:05 Kickoff	PIT26	00:00	End of half	1 - 1	00:05
LOU 3rd LOU25 15:00 Kickoff	PIT00	13:58	<b>*TOUCHDOWN</b>	3 - 75	01:02
PIT PIT25 13:58 Kickoff	LOU46	10:00	Punt	9 - 29	03:58
LOU LOU20 10:00 Punt	LOU41	06:35	Punt	5 - 21	03:25
PIT PIT25 06:35 Punt	LOU00	03:58	<b>*TOUCHDOWN</b>	8 - 75	02:37
LOU LOU40 03:58 Kickoff	PIT23	00:24	*FIELD GOAL	8 - 37	03:34
PIT PIT23 00:17 Kickoff	PIT32	13:26	Punt	3 - 9	01:51
LOU 4th LOU01 13:26 Punt	LOU00	12:32	*SAFETY	21	00:54
PIT PIT35 12:26 Kickoff	LOU22	09:27	Interception	7 - 43	02:59
LOU LOU06 09:27 Interception	n PIT14	00:00	End of half	15 - 80	09:27



## 1st Quarter

		1st Quarter	
		s toss and defers; PIT will receive; LOU will defend South end-zone. #38 B.Travelstead kickoff 56 yards to the PIT09 fair catch by #34 D.Davis Jr. at PIT09.	
		rive starts at 15:00	
1-10 2-6	PIT25 PIT29	No Huddle-Shotgun #0 D.Reid rush middle for 4 yards gain to the PIT29 (#26 M.Griffin; #99 D.Tell). (14:27) No Huddle-Shotgun #10 E.Holstein pass complete short left to #0 D.Reid caught at PIT30, for 4 yards to the PIT33 (#34 T.Quinn), out of bounds.	
3-2 1-10	PIT33 PIT36	(14:05) No Huddle-Shotgun #0 D.Reid rush middle for 3 yards gain to the PIT36 (#6 S.Clark), 1ST DOWN. (13:49) No Huddle-Shotgun #10 E.Holstein pass complete short right to #9 K.Mumpfield caught at PIT49, for 26 yards to the LOU38 (#6 S.Clark; #3 Q.Riley), 1ST DOWN.	R1 P2
1-10 2-9		(13:26) No Huddle-Shotgun #0 D.Reid rush right for 1 yard gain to the LOU37 (#34 T.Quinn; #41 R.Puryear). (12:54) No Huddle-Shotgun #10 E.Holstein rush right for 9 yards gain to the LOU28 (#34 T.Quinn), out of bounds, 1ST DOWN.	R3
		(12:31) No Huddle-Shotgun #10 E.Holstein pass incomplete deep right to #2 K.Johnson thrown to LOU07. (12:24) No Huddle-Shotgun #10 E.Holstein pass complete short left to #0 D.Reid caught at LOU33, for 21 yards to the LOU07 (#26 M.Griffin; #14 C.Thornton), out of bounds, 1ST DOWN.	P4
1-G	LOU07	(11:58) No Huddle-Shotgun #10 E.Holstein pass intercepted by #6 S.Clark at LOU00, Touchback. 9 plays, 68 yards, 03:06	
Loui	isville dri	ive starts at 11:54	
		(11:52) Shotgun #9 T.Shough pass complete short right to #81 C.Hicks caught at LOU22, for 11 yards to the LOU31 (#3 D.McMillon; #10 R.Gandy), 1ST DOWN.	P1
1-10 2-16	LOU31 LOU25	(11:16) #25 I.Brown rush left for 6 yards loss to the LOU25 (#9 K.Louis). (10:38) Shotgun #9 T.Shough pass complete short right to #26 D.Watson caught at LOU21, for 16 yards to the LOU41 (#3 D.McMillon), 1ST DOWN.	P2
1-10	LOU41	(09:59) Shotgun #9 T.Shough pass complete short left to #49 K.Hughes caught at LOU43, for 3 yards to the LOU44 (#9 K.Louis).	
2-7	LOU44	(09:24) Shotgun #9 T.Shough pass complete short right to #81 C.Hicks caught at LOU50, for 20 yards to the PIT36 (#9 K.Louis; #3 D.McMillon), 1ST DOWN.	P3
	PIT36	(08:41) Shotgun #9 T.Shough pass complete short left to #1 J.Brooks caught at PIT31, for 11 yards to the PIT25 (#9 K.Louis; #10 R.Gandy), 1ST DOWN.	P4
	PIT25	(08:03) Shotgun #25 I.Brown rush middle for 1 yard loss to the PIT26 (#44 J.Scott).	
	PIT26 PIT26	(07:24) Shotgun #9 T.Shough pass incomplete short right to #1 J.Brooks thrown to PIT16. (07:20) Shotgun #9 T.Shough pass complete short left to #81 C.Hicks caught at PIT23, for 3 yards to the PIT23 (#15 R.Battle).	
4-8	PIT23	(06:35) #38 B.Travelstead field goal attempt from 41 yards GOOD (H: #93 B.Hodges, LS: #48 S.Kochav), clock 06:35.	
4-0	11120	Pittsburgh 0, Louisville 3.	
<u> </u>		10 plays, 57 yards, 05:19	
		(06:35) #38 B.Travelstead kickoff 55 yards to the PIT10 fair catch by #2 K.Johnson at PIT10.	
Pitts	burah di	rive starts at 06:35	
	PIT25	(06:33) Shotgun #0 D.Reid rush middle for 14 yards gain to the PIT39 (#21 D.Hutchinson; #3 Q.Riley), 1ST DOWN.	R5
	PIT39	(06:11) No Huddle-Shotgun #0 D.Reid rush right for 14 yards gain to the LOU47 (#26 M.Griffin), 1ST DOWN.	R6
	LOU47		
	PIT49	(05:18) No Huddle-Shotgun #0 D.Reid rush middle for 28 yards gain to the LOU23 (#10 B.Perry) PENALTY PIT Holding (#58 T.Moore) 10 yards from PIT49 to PIT39. NO PLAY.	
	PIT39	(04:54) No Huddle-Shotgun #19 N.Yarnell pass incomplete short middle to #34 D.Davis Jr. thrown to PIT45.	
	PIT39	(04:49) No Huddle-Shotgun #19 N.Yarnell pass complete short right to #9 K.Mumpfield caught at PIT44, for 10 yards to the PIT49 (#41 R.Puryear; #23 T.Nicholson) PENALTY LOU Offside (#19 T.Logan) 5 yards from PIT39 to PIT44, NO PLAY.	
	PIT44 PIT44	(04:26) No Huddle-Shotgun #19 N.Yarnell pass incomplete short middle to #86 G.Bartholomew thrown to PIT41 QB hurried by #41 R.Puryear. (04:20) #91 C.Junko punt 38 yards to the LOU18 #1 J.Brooks return 0 yards to the LOU18 (#21 S.Harrison).	
		5 plays, 19 yards, 02:23	
		(04:09) #9 T.Shough pass complete short left to #85 N.Kurisky caught at LOU34, for 23 yards to the LOU41 (#30	P5
		B.George), out of bounds, 1ST DOWN. (03:38) Shotgun #25 I.Brown rush right for 47 yards gain to the PIT12 (#10 R.Gandy), 1ST DOWN.	R6
	PIT12 PIT05	(03:06) No Huddle-Shotgun #25 I.Brown rush left for 7 yards gain to the PIT05 (#3 D.McMillon). (02:34) No Huddle-Shotgun #25 I.Brown rush middle for 4 yards gain to the PIT01 (#3 D.McMillon; #30 B.George), 1ST	R7
1-G	PIT01	DOWN. (01:56) No Huddle #25 I.Brown rush right for 1 yard gain to the PIT00 TOUCHDOWN, clock 01:54.	
r	PIT03	#38 B.Travelstead kick attempt good (H: #93 B.Hodges, LS: #48 S.Kochav).	t
L		Pittsburgh 0, Louisville 10.	
		5 plays, 82 yards, 02:18 (01:54) #39 B Travelsteed kickoff 64 yards to the BIT01 fair eatch by #3 K Johnson at BIT01	
Ditto	hurah d	(01:54) #38 B.Travelstead kickoff 64 yards to the PIT01 fair catch by #2 K.Johnson at PIT01. rive starts at 01:54	
	PIT25	(01:51) No Huddle-Shotgun #0 D.Reid rush middle for 1 yard gain to the PIT26 (#6 S.Clark; #34 T.Quinn).	
2-9		(01:10) No Huddle-Shotgun #19 N.Yarnell pass incomplete short middle to #0 D.Reid thrown to PIT30 broken up by #34 T.Quinn QB hurried by #99 D.Tell PENALTY LOU Roughing The Passer (#99 D.Tell) 15 yards from PIT26 to PIT41, 1ST	X7
		DOWN. NO PLAY.	
	PIT41 PIT41	(01:03) No Huddle-Shotgun #0 D.Reid rush middle for 0 yards to the PIT41 (#50 T.Griffith; #35 A.Watts). (00:37) No Huddle-Shotgun #19 N.Yarnell pass complete short middle to #0 D.Reid caught at PIT45, for 6 yards to the	
3-4	PIT47	PIT47 (#35 A.Watts). (00:02) No Huddle-Shotgun #19 N.Yarnell pass complete short middle to #9 K.Mumpfield caught at LOU49, for 3 yards to	
3-4	F114/	the PIT50 (#6 S.Clark).	





		Time		1st D	owns		Conve	ersions			
Summary	Score	Poss	R	Р	Х	Т	3rd	4td	Rushing	Passing	Penalties
Pittsburgh	0	07:23	4	2	1	7	1-3	0-0	9-42	5-9-1-60	1-10
Louisville	10	07:37	2	5	0	7	0-1	0-0	6-52	7-8-0-87	2-20





0-10

FIRST QUARTER								PIT			L	.OU	
Score								0				10	
FIRST DOWNS								7				7	
RUSHES-YARDS (NE	T)							9-42			6	6-52	
PASSING YDS (NET)	)							60				87	
Passes Cmp-Att-Int								5-9-1			7	-8-0	
TOTAL OFFENSE PL	AYS-YA	RDS						18-102			14	-139	
Fumble Returns-Yards	6							0-0			(	0-0	
Punt Returns-Yards								0-0				1-0	
Kickoff Returns-Yards	;							0-0			(	0-0	
Interception Returns-Y	ards							0-0				1-0	
Punts (Number-Avg)								1-38.0			0	-0.0	
Fumbles-Lost								0-0			(	0-0	
Penalties-Yards								1-10			2	2-20	
Possession Time								07:23			0	7:37	
Third-Down Conversio	ns							1 of 3			0	of 1	
Fourth-Down Conversi	ions							0 of 0			0	of 0	
Red-Zone Scores-Cha	inces							0-1				1-1	
	Pľ	ттѕв	URGH					L	ouis	VILLE			
Rushing	No.	Gain	Loss	Net	TD L	g Avg	Rushing	No.	Gain	Loss	Net 1	ſD L	g Avç
Desmond Reid	7	37	0	37	0 1	4 5.3	Isaac Brown	6	59	7	52	1 47	7 8.7
Eli Holstein	2	9	4	5	0 9	2.5							
Passing	C-A-I	Y	′ds 1	ГD	Long	Sack	Passing	C-A-I	Y	′ds 1	rd L	ong	Sack
Eli Holstein	3-5-1		51	0	26	1	Tyler Shough	7-8-0		87	0	23	0
Nate Yarnell	2-4-0		9	0	6	0							
Receiving	TAR	No.	Yards	YA	с тр	Long	Receiving	TAR	No.	Yards	YAC	TD	Long
Desmond Reid	3	3	31	31	0	21	Cataurus Hicks	3	3	34	23	0	20
Konata Mumpfield	3	2	29	12	0	26	Nate Kurisky	1	1	23	7	0	23
Kenny Johnson	1	0	0	0	0	0	Duke Watson	1	1	16	20	0	16
Derrick Davis Jr.	1	0	0	0	0	0	Ja'Corey Brooks	2	1	11	6	0	11
Punting	No.	Yds	Avg	Long	g In2	0 ТВ	Punting	No.	Yds	Avg	Long	In20	) тв
Caleb Junko	1	38	38.0	38	1	0							
Punt Returns	No.		Yards	Т	D	Long	Punt Returns	No.		Yards	TD		Long
							Ja'Corey Brooks	1		0	0		0
Kick Returns	No.		Yards	Т	D	Long	Kick Returns	No.		Yards	TD		Long
Tackles	UA-	4	Total	S	acks	TFL	Tackles	UA-/	4	Total	Sac	cks	TFL
Donovan McMillon	2-3		5		0.0	0.0	Stanquan Clark	2-2		4	0.		0.0
Kyle Louis	2-2		4		0.0	1.0	T.J. Quinn	2-2		4	0.		0.0
Ryland Gandy	1-2		3		0.0	0.0	M.J. Griffin	1-2		3	0.		0.0
Brandon George	1-1		2		0.0	0.0	Antonio Watts	1-1		2	0.		0.0
Qtr Time Scoring I			-							_	0.		V-H
1st 06:35 LOU - #38	-	stead	41 vd FG	10-57	05.19								0-3
			Ti yu i U	, 10.07,									0-0

1st 01:54 LOU - #25 I.Brown 1 yd rush (#38 B.Travelstead kick), 5-82, 02:18



#### 2nd Quarter

LOU50 (14:57) Shotgun #34 D.Davis Jr. rush middle for 0 yards to the LOU50 (#3 Q.Riley), TURNOVER ON DOWNS. 4-1

5 plays, 25 yards, 01:59

#### Louisville drive starts at 14:55

1-10	LOU50	(14:51) Shotgun #26 D.Watson rush middle for 22 yards gain to the PIT28 (#31 R.Biles; #15 R.Battle), 1ST DOWN.	R8
-	PIT28	(14:23) Shotgun #9 T.Shough pass incomplete deep right to #1 J.Brooks thrown to PIT02 broken up by #15 R.Battle.	
2-10	PIT28	(14:18) Shotgun #9 T.Shough pass complete short right to #81 C.Hicks caught at PIT25, for 12 yards to the PIT16 (#5	P9
		P.O'Brien Jr.), 1ST DOWN.	
1-10	PIT16	(13:51) Shotgun #26 D.Watson rush middle for 1 yard gain to the PIT15 (#11 N.James; #38 K.Thompson).	
2-9	PIT15	(13:10) Shotgun #9 T.Shough pass incomplete short right to #1 J.Brooks thrown to PIT00 QB hurried by #44 J.Scott. The	
		previous play is under automatic review - "Runner was inbounds". PLAY OVERTURNED. (Original Play: (13:10) Shotgun #9	
		T.Shough sacked for loss of 7 yards to the PIT22 (#44 J.Scott)).	
3-9	PIT15	(12:37) Shotgun #9 T.Shough pass complete short middle to #1 J.Brooks caught at PIT01, for 15 yards to the PIT00	P10
		TOUCHDOWN, clock 12:33, 1ST DOWN.	
	PIT03	#38 B.Travelstead kick attempt good (H: #93 B.Hodges, LS: #48 S.Kochav).	
		Pittsburgh 0, Louisville 17.	

#### 6 plays, 50 yards, 02:22 (12:33) #98 N.Keller kickoff 60 yards to the PIT05 fair catch by #2 K.Johnson at PIT05. Pittsburgh drive starts at 12:33 1-10 PIT25 (12:28) No Huddle-Shotgun #19 N.Yarnell pass incomplete short middle to #3 D.Reynolds thrown to PIT44 QB hurried by #9 A.Gillotte. 2-10 PIT25 (12:26) No Huddle-Shotgun #0 D.Reid rush middle for 6 yards loss to the PIT19 (#9 A.Gillotte). 3-16 PIT19 (11:42) No Huddle-Shotgun #19 N.Yarnell pass complete short middle to #3 D.Reynolds caught at PIT36, for 22 yards to the P8 PIT41 (#21 D.Hutchinson), 1ST DOWN. 1-10 PIT41 (11:01) No Huddle-Shotgun #0 D.Reid rush left for 6 yards loss to the PIT35 (#35 A.Watts). 2-16 PIT35 (10:21) No Huddle-Shotgun #19 N.Yarnell pass incomplete deep left to #23 Z.Fowler-El thrown to LOU36. (10:16) No Huddle-Shotgun #19 N.Yarnell pass complete short right to #3 D.Reynolds caught at PIT49, for 14 yards to the 3-16 PIT35

- PIT49 (#23 T.Nicholson).
- PIT49 (09:45) No Huddle-Shotgun #19 N.Yarnell pass incomplete short right to #26 A.Bryant thrown to LOU49, TURNOVER ON 4-2 DOWNS. 7 plays, 24 yards, 02:50

#### Louisville drive starts at 09:43

- (09:40) Shotgun #9 T.Shough pass incomplete short left to #25 I.Brown thrown to PIT50 QB hurried by #55 S.FitzSimmons 1-10 PIT49 PENALTY LOU Intentional Grounding (#9 T.Shough).
- (09:32) Shotgun #9 T.Shough pass incomplete short right to #26 D.Watson thrown to LOU35. 2-23 I OU38
- 3-23 LOU38 (09:29) Shotgun #9 T.Shough pass complete short middle to #25 I.Brown caught at LOU42, for 9 yards to the LOU47 (#31 R.Biles).
- 4-14 LOU47 (08:51) #93 B.Hodges punt 38 yards to the PIT15 #0 D.Reid return 3 yards to the PIT18 (#49 K.Hughes) PENALTY LOU X9 Personal Foul (#14 C.Thornton) 15 yards from PIT18 to PIT33, 1ST DOWN. 3 plays, -4 yards, 00:57

#### Pittsburgh drive starts at 08:46

- 1-10 PIT33 (08:43) No Huddle-Shotgun #0 D.Reid rush middle for 1 yard gain to the PIT34 (#10 B.Perry; #6 S.Clark).
- (08:09) No Huddle-Shotgun #19 N.Yarnell pass incomplete short right to #2 K.Johnson thrown to PIT49 broken up by #26 2-9 PIT34 M.Griffin.
- 3-9 PIT34 (08:04) No Huddle-Shotgun #19 N.Yarnell pass complete short left to #0 D.Reid caught at PIT30, for 3 yards loss to the PIT31 QB hurried by #41 R.Puryear (#12 T.McDonald; #21 D.Hutchinson).
- (07:24) #91 C.Junko punt 51 yards to the LOU18 #1 J.Brooks return 15 yards to the LOU33 (#9 K.Louis; #12 C.Brookins). 4-12 PIT31 3 plays, -2 yards, 01:33

#### Louisville drive starts at 07:13

1-10 LOU33 (07:12) Shotgun #4 M.Turner rush middle for 0 yards to the LOU33 (#9 K.Louis; #7 J.McIntyre).

2-10 LOU33 (06:39) Shotgun #9 T.Shough pass incomplete short left to #0 C.Bell thrown to LOU42.

- (06:39) No Huddle-Shotgun #9 T.Shough pass complete deep right to #1 J.Brooks caught at PIT36, for 31 yards to the 3-10 LOU33 P11 PIT36, out of bounds at PIT36, 1ST DOWN.
- (06:13) No Huddle-Shotgun #9 T.Shough pass complete deep left to #0 C.Bell caught at PIT03, for 33 yards to the PIT03 1-10 PIT36 P12 (#10 R.Gandy), out of bounds, 1ST DOWN.
- 1-G PIT03 (05:50) No Huddle-Shotgun #21 D.Chaney, Jr. rush middle for 2 yards gain to the PIT01 (#55 S.FitzSimmons).
- PIT01 (05:07) #45 D.Martin rush middle for 0 yards to the PIT01 (#14 C.Borders; #55 S.FitzSimmons). 2-G
- 3-G PIT01 (04:20) #9 T.Shough pass incomplete short middle to #85 N.Kurisky thrown to PIT00.
- 4-G PIT01 (04:16) #4 M.Turner rush right for 0 yards to the PIT01 (#55 S.FitzSimmons), TURNOVER ON DOWNS.

#### 8 plays, 66 yards, 02:57

#### Pittsburgh drive starts at 04:16

- 1-10 PIT01 (04:15) No Huddle-Shotgun #19 N.Yarnell pass incomplete short middle to #2 K.Johnson thrown to PIT10 broken up by #3 Q.Rilev
- 2-10 PIT01 (04:10) No Huddle-Shotgun #19 N.Yarnell pass intercepted by #6 S.Clark at PIT15, End Of Play.

2 plays, 0 yards, 00:10

#### Louisville drive starts at 04:06

Ecaletine al		
1-10 PIT15	(04:04) Shotgun #25 I.Brown rush left for 15 yards gain to the PIT00 TOUCHDOWN, clock 03:58, 1ST DOWN.	R13
PIT03	#38 B.Travelstead kick attempt good (H: #93 B.Hodges, LS: #48 S.Kochav).	
	Pittsburgh 0, Louisville 24.	
	1 plays, 15 yards, 00:08	

#### (03:58) #98 N.Keller kickoff 64 yards to the PIT01 #2 K.Johnson return 26 yards to the PIT27 (#10 B.Perry; #18 T.Capers).

#### Pittsburgh drive starts at 03:52

- 1-10 PIT27 (03:47) No Huddle-Shotgun #0 D.Reid rush middle for 2 yards loss to the PIT25 (#99 D.Tell).
- 2-12 PIT25 (03:22) No Huddle-Shotgun #19 N.Yarnell pass complete short right to #86 G.Bartholomew caught at PIT35, for 11 yards to the PIT36 (#35 A.Watts).

# POWERED BY genius sports



R14 P15

R16

3-1	PIT36	(02:51) No Huddle-Shotgun #19 N.Yarnell rush right for 0 yards to the PIT36 (#33 M.Jernigan), out of bounds. (02:19) Timeout by PIT.
4-1	PIT36	(02:17) #91 C.Junko punt 47 yards to the LOU17 #1 J.Brooks return 22 yards to the LOU39 (#12 C.Brookins).
		3 plays, 9 yards, 01:44
Loui	sville dri	ve starts at 02:08
1-10	LOU39	(02:02) #26 D.Watson rush right for 2 yards gain to the LOU41 (#15 R.Battle).
2-8	LOU41	(01:59) Shotgun #26 D.Watson rush middle for 5 yards gain to the LOU46 (#3 D.McMillon; #15 R.Battle).
3-3	LOU46	(01:20) Shotgun #26 D.Watson rush middle for 7 yards gain to the PIT47 (#5 P.O'Brien Jr.), 1ST DOWN.
1-10	PIT47	(01:05) No Huddle-Shotgun #9 T.Shough pass complete short right to #1 J.Brooks caught at PIT36, for 11 yards to the
		PIT36 (#10 R.Gandy), out of bounds, 1ST DOWN.
1-10	PIT36	(01:00) No Huddle-Shotgun #26 D.Watson rush middle for 1 yard gain to the PIT35 (#55 S.FitzSimmons).
		(00:52) Timeout by LOU.
2-9	PIT35	(00:50) No Huddle-Shotgun #9 T.Shough pass complete short right to #81 C.Hicks caught at PIT36, for 4 yards to the PIT31
		(#3 D.McMillon; #15 R.Battle).
		(00:32) Timeout by LOU.
3-5	PIT31	(00:30) No Huddle-Shotgun #9 T.Shough rush middle for 9 yards gain to the PIT22 (#9 K.Louis), 1ST DOWN.
1-10	PIT22	(00:15) No Huddle-Shotgun #25 I.Brown rush middle for 3 yards gain to the PIT19 (#3 D.McMillon; #55 S.FitzSimmons).
		(00:14) Timeout by LOU.
2-7	PIT19	(00:13) No Huddle-Shotgun #9 T.Shough pass incomplete short right to #1 J.Brooks thrown to PIT00.
3-7	PIT19	(00:05) #38 B.Travelstead field goal attempt from 36 yards GOOD (H: #93 B.Hodges, LS: #48 S.Kochav), clock 00:05.
		Pittsburgh 0, Louisville 27.
		10 plays, 42 yards, 02:03

10 plays, 42 yards, 02:03 (00:05) #38 B.Travelstead kickoff 65 yards to the PIT00, Touchback. Pittsburgh drive starts at 00:05 1-10 PIT25 (00:00) No 11 + 11 - 51

1-10 PIT25 (00:03) No Huddle-Shotgun #0 D.Reid rush middle for 1 yard gain to the PIT26 (#10 B.Perry). 1 plays, 1 yards, 00:05

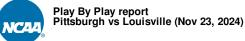
		Time		1st D	owns		Conve	rsions			
Summary	Score	Poss	R	Р	Х	Т	3rd	4td	Rushing	Passing	Penalties
Pittsburgh	0	06:33	0	1	1	2	1-4	0-2	712	4-10-1-44	0-0
Louisville	17	08:27	4	5	0	9	4-6	0-1	14-54	7-13-0-115	2-15





SECOND QUARTER									PIT				LOU		
Score									0				17		
FIRST DOWNS									2				9		
RUSHES-YARDS (NE	Г)							7	12				14-54		
PASSING YDS (NET)									44				115		
Passes Cmp-Att-Int								4-	10-1				7-13-0	)	
TOTAL OFFENSE PL	AYS-YA	RDS						1	7-32				27-16	Э	
Fumble Returns-Yards									0-0				0-0		
Punt Returns-Yards									1-3				2-37		
Kickoff Returns-Yards								1	-26				0-0		
nterception Returns-Y	ards								0-0				1-0		
Punts (Number-Avg)								2-	49.0				1-38.0	)	
Fumbles-Lost									0-0				0-0		
Penalties-Yards									0-0				2-15		
Possession Time								0	6:33				08:27	,	
Third-Down Conversior	IS							1	of 4				4 of 6	6	
Fourth-Down Conversion	ons							0	of 2				0 of 1		
Red-Zone Scores-Char	nces								0-0				3-4		
	PI	TTSB	URGH						L	.ouis	VILLE				
Rushing	No.	Gain	Loss	Net	TD	Lg	Avg	Rushing	No.	Gain	Loss	Net	TD	Lg	Av
Derrick Davis Jr.	1	0	0	0	0	0	0.0	Duke Watson	6	38	0	38	0	22	6.
Nate Yarnell	1	0	0	0	0	0	0.0	Isaac Brown	2	18	0	18	1	15	9.
Desmond Reid	5	2	14	-12	0	1	-2.4	Donald Chaney, Jr.	1	2	0	2	0	2	2.
								Maurice Turner	2	0	0	0	0	0	0.
Passing	C-A-	·I	Yds	TD	Long		Sack	Passing	C-A	-1	Yds	TD	Long	3	Sac
Nate Yarnell	4-10-	·1	44	0	22		0	Tyler Shough	7-13	-0	115	1	33		1
Receiving	TAR	No.	Yards	YA	с т	D	Long	Receiving	TAR	No.	Yards	YA	NC .	TD	Lon
Daejon Reynolds	3	2	36	5	0	)	22	Ja'Corey Brooks	6	3	57	1		1	31
Gavin Bartholomew	1	1	11	1	C	)	11	Cataurus Hicks	2	2	16	1	4	0	12
Desmond Reid	1	1	-3	1	C	)	0	Chris Bell	2	1	33	C	)	0	33
Zion Fowler-El	1	0	0	0	C	)	0	Isaac Brown	2	1	9	5	5	0	9
Punting	No.	Yds	Avg	Long	g li	n20	тв	Punting	No.	Yds	Avg	Lor	ng	In20	Т
Caleb Junko	2	98	49.0	51		0	0	Brady Hodges	1	38	38.0	38	3	1	C
Punt Returns	No.		Yards	Т	D	L	ong	Punt Returns	No.		Yards		TD	L	ong
Desmond Reid	1		3	(	)		3	Ja'Corey Brooks	2		37		0		22
Kick Returns	No.		Yards	Т	D	L	ong	Kick Returns	No.		Yards		TD	L	ong
Kenny Johnson	1		26	(	)		26								
Tackles	UA-	Α	Total	S	acks		TFL	Tackles	UA-	Α	Total	:	Sacks		TFL
Sean FitzSimmons	4-2	2	6		1.0		1.0	Ben Perry	1-2	2	3		0.0		0.0
Rashad Battle	1-3	3	4		0.0		0.0	Antonio Watts	2-0	)	2		0.0		1.0
lashau Dattie	0-3	3	3		0.0		0.0	D'Angelo Hutchinson	1-1		2		0.0		0.5
Donovan McMillon					<u>~</u> ~		0.0	Ashton Gillotte	1-0	)	1		0.0		1.0
	1-2	2	3		0.0		0.0	Ashton Gillotte		,			0.0		
Donovan McMillon	1-2	2	3		0.0		0.0	Ashton Gillotte		,			0.0		
Donovan McMillon Kyle Louis <b>Qtr Time Scoring F</b>	1-2 Play					(#38		ead kick), 6-50, 02:22		,	I		0.0		<b>V-</b>

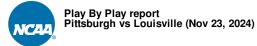




		3rd Quarter	
Loui	sville dri	(15:00) #90 B.Sauls kickoff 65 yards to the LOU00, Touchback. <b>ve starts at 15:00</b>	
1-10	LOU25	(14:57) No Huddle-Shotgun #9 T.Shough pass incomplete deep right to #1 J.Brooks thrown to LOU45.	
2-10	LOU25	(14:48) No Huddle-Shotgun #25 I.Brown rush middle for 7 yards gain to the LOU32 (#3 D.McMillon; #7 J.McIntyre). (14:09) No Huddle-Shotgun #9 T.Shough pass complete short right to #0 C.Bell caught at LOU35, for 68 yards to the PIT00	D17
3-3		TOUCHDOWN, clock 13:58, 1ST DOWN.	F17
	PIT03	#38 B.Travelstead kick attempt good (H: #93 B.Hodges, LS: #48 S.Kochav).	
		Pittsburgh 0, Louisville 34. 3 plays, 75 yards, 01:02	
		(13:58) #98 N.Keller kickoff 58 yards to the PIT07 fair catch by #2 K.Johnson at PIT07.	
		ive starts at 13:58	
	PIT25 PIT26	(13:56) No Huddle-Shotgun #19 N.Yarnell rush middle for 1 yard gain to the PIT26 (#99 D.Tell). (13:30) No Huddle-Shotgun #0 D.Reid rush middle for 3 yards gain to the PIT29 (#6 S.Clark; #26 M.Griffin).	
	PIT29	(12:53) No Huddle-Shotgun #19 N.Yarnell pass complete short left to #86 G.Bartholomew caught at PIT32, for 6 yards to	P10
1 10	DITOF	the PIT35 (#26 M.Griffin), out of bounds, 1ST DOWN.	
	PIT35 PIT34	(12:29) No Huddle-Shotgun #0 D.Reid rush right for 1 yard loss to the PIT34 (#23 T.Nicholson). (11:59) No Huddle-Shotgun #0 D.Reid rush middle for 9 yards gain to the PIT43 (#14 C.Thornton).	
	PIT43	(11:33) No Huddle-Shotgun #19 N.Yarnell pass complete short left to #86 G.Bartholomew caught at PIT49, for 11 yards to	P11
1 10		the LOU46 (#6 S.Clark), 1ST DOWN. (10/F6) No Huddle Shetaun #10 N Vernell page incomplete short right to #5 D Williams. It, thrown to LOU24	
		(10:56) No Huddle-Shotgun #19 N.Yarnell pass incomplete short right to #5 R.Williams Jr. thrown to LOU34. (10:52) No Huddle-Shotgun #0 D.Reid rush middle for 0 yards to the LOU46 (#90 R.Konga).	
3-10	LOU46	(10:12) No Huddle-Shotgun #19 N.Yarnell pass incomplete deep left to #2 K.Johnson thrown to LOU18.	
4-10	LOU46	(10:06) #91 C.Junko punt 46 yards to the LOU00, Touchback.	
Loui	sville dri	9 plays, 29 yards, 03:58 ve starts at 10:00	
1-10	LOU20	(09:58) No Huddle-Shotgun #25 I.Brown rush middle for 1 yard gain to the LOU21 (#55 S.FitzSimmons).	
		PENALTY PIT Offside (#18 T.Crumpley) 5 yards from LOU21 to LOU26. NO PLAY.	R18
		(08:45) Shotgun #25 I.Brown rush right for 9 yards gain to the LOU35 (#55 S.FitzSimmons; #31 R.Biles), 1ST DOWN. (08:05) Shotgun #25 I.Brown rush left for 6 yards gain to the LOU41 (#3 D.McMillon).	пю
2-4	LOU41	(07:22) Shotgun #25 I.Brown rush middle for 0 yards to the LOU41 (#55 S.FitzSimmons).	
3-4	LOU41	(06:42) Shotgun #9 T.Shough pass incomplete short middle to #1 J.Brooks thrown to LOU50.	
4-4	L0041	(06:34) #39 C.Schwartz punt 34 yards to the PIT25, out of bounds at PIT25. 5 plays, 21 yards, 03:25	
		ive starts at 06:35	
	PIT25	(06:33) No Huddle-Shotgun #0 D.Reid rush middle for 18 yards gain to the PIT43 (#12 T.McDonald), 1ST DOWN.	R12
1-10	PIT43	(06:15) No Huddle-Shotgun #19 N.Yarnell pass complete short middle to #87 J.Overman caught at PIT45, for 4 yards to the PIT47 (#14 C.Thornton).	
2-6	PIT47	(05:44) No Huddle-Shotgun #19 N.Yarnell pass complete short left to #9 K.Mumpfield caught at LOU39, for 14 yards to the LOU39 (#3 Q.Riley), 1ST DOWN.	P13
		(05:14) No Huddle-Shotgun #0 D.Reid rush middle for 5 yards gain to the LOU34 (#34 T.Quinn; #12 T.McDonald).	
2-5	LOU34	(04:55) No Huddle-Shotgun #19 N.Yarnell pass incomplete short middle to #5 R.Williams Jr. thrown to LOU30 broken up by #10 B.Perry.	
3-5	LOU34	(04:53) No Huddle-Shotgun #19 N.Yarnell pass incomplete deep right to #4 N.Johnson thrown to LOU04 broken up by #10	X14
		B.Perrý QB hurried by #99 D.Tell PENALTY LOU Pass Interference (#10 B.Perry) 15 yards from LOU34 to LOU19, 1ST	
1-10	10119	DOWN. NO PLAY. (04:44) No Huddle-Shotgun #19 N.Yarnell pass incomplete short left to #0 D.Reid thrown to LOU18 QB hurried by #41	
1 10	LOOIS	R.Puryear.	
2-10	LOU19	(04:39) No Huddle-Shotgun #19 N.Yarnell rush left for 11 yards gain to the LOU08 (#34 T.Quinn), out of bounds, 1ST DOWN.	R15
1-G	LOU08	(04:04) No Huddle-Shotgun #19 N.Yarnell pass complete short right to #9 K.Mumpfield caught at LOU00, for 8 yards to the	
		LOU00 TOUCHDOWN, clock 03:58. #90 B.Sauls kick attempt good (H: #92 C.Guess, LS: #48 N.Crawford).	
	L0003	Pittsburgh 7, Louisville 34.	
		8 plays, 75 yards, 02:37	
		(03:58) #90 B.Sauls kickoff 65 yards to the LOU00, Touchback PENALTY PIT Personal Foul (#16 J.Anderson) 15 yards from LOU25 to LOU40.	
Loui	sville dri	ve starts at 03:58	
		(03:56) Shotgun #22 K.Brown rush right for 5 yards gain to the LOU45 (#3 D.McMillon).	
		(03:19) Shotgun #9 T.Shough pass incomplete short left to #85 N.Kurisky thrown to LOU47. (03:17) Shotgun #9 T.Shough pass complete short middle to #81 C.Hicks caught at PIT46, for 13 yards to the PIT42 (#3	P19
0-0	20040	D.McMillon), 1ST DOWN.	110
		(02:28) Timeout by LOU.	Voo
1-10	PIT42	(02:25) Shotgun #22 K.Brown rush left for 3 yards gain to the PIT39 (#9 K.Louis; #0 B.Lovelace) PENALTY PIT UNR: Unnecessary Roughness (#97 I.Neal) 15 yards from PIT39 to PIT24, 1ST DOWN.	X20
1-10	PIT24	(01:54) #9 T.Shough sacked for loss of 2 yards to the PIT26 (#95 F.Brewu).	
	PIT26	(01:16) Shotgun #22 K.Brown rush left for 3 yards gain to the PIT23 (#14 C.Borders; #38 K.Thompson).	
3-9 4-9	PIT23 PIT23	(00:32) Shotgun #9 T.Shough pass incomplete short right to #1 J.Brooks thrown to PIT12. (00:28) #38 B.Travelstead field goal attempt from 40 yards GOOD (H: #93 B.Hodges, LS: #48 S.Kochav), clock 00:24.	
-1-3	11120	Pittsburgh 7, Louisville 37.	
		8 plays, 37 yards, 03:34	•
Pitte	hurah di	(00:24) #38 B.Travelstead kickoff 62 yards to the PIT03 #2 K.Johnson return 20 yards to the PIT23 (#15 D.Foster, Jr.). ive starts at 00:17	
		(00:14) No Huddle-Shotgun #0 D Reid rush left for 0 yards to the PIT23 (#35 A Watts)	

POWERED BY **Senius sports** 

1-10 PIT23 (00:14) No Huddle-Shotgun #0 D.Reid rush left for 0 yards to the PIT23 (#35 A.Watts).



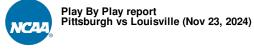
		Time		1st D	owns		Conve	ersions			
Summary	Score	Poss	R	Р	Х	т	3rd	4td	Rushing	Passing	Penalties
Pittsburgh	7	06:59	2	3	1	6	2-3	0-0	9-46	5-9-0-43	3-35
Louisville	10	08:01	1	2	1	4	2-4	0-0	9-32	2-6-0-81	1-15





THIRD QUARTER									PIT				LOU		
Score									7				10		
FIRST DOWNS									6				4		
RUSHES-YARDS (NE	Т)								9-46				9-32		
PASSING YDS (NET)									43				81		
Passes Cmp-Att-Int									5-9-0				2-6-0	)	
TOTAL OFFENSE PL	AYS-YAF	<b>IDS</b>							18-89				15-11	3	
Fumble Returns-Yards									0-0				0-0		
Punt Returns-Yards									0-0				0-0		
Kickoff Returns-Yards									1-20				0-0		
Interception Returns-Y	ards								0-0				0-0		
Punts (Number-Avg)									1-46.0				1-34.	0	
Fumbles-Lost									0-0				0-0		
Penalties-Yards									3-35				1-15		
Possession Time									06:59				08:0		
Third-Down Conversior	IS								2 of 3				2 of 4	1	
Fourth-Down Conversion	ons								0 of 0				0 of (	)	
Red-Zone Scores-Char	nces								1-1				0-0		
	Pľ	TTSB	URGH						L	OUIS	/ILLE				
Rushing	No.	Gain	Loss	Net	TD	Lg	Avg	Rushing	No.	Gain	Loss	Net	TD	Lg	Av
Desmond Reid	7	35	1	34	0	18	4.9	Isaac Brown	5	23	0	23	0	9	4.0
Nate Yarnell	2	12	0	12	0	11	6.0	Keyjuan Brown	3	11	0	11	0	5	3.
								Tyler Shough	1	0	2	-2	0	0	-2.
Passing	C-A-I	Y	/ds T	D	Long		Sack	Passing	C-A-	I Y	′ds 1	D	Long	J	Sack
Nate Yarnell	5-9-0		43 ·	1	14		0	Tyler Shough	2-6-0	) ;	31	1	68		1
Receiving	TAR	No.	Yards	YAC	с т	D	Long	Receiving	TAR	No.	Yards	YA	C	TD	Long
Konata Mumpfield	2	2	22	0		1	14	Chris Bell	1	1	68	6	5	1	68
Gavin Bartholomew	2	2	17	8		0	11	Cataurus Hicks	1	1	13	4	ł	0	13
Jake Overman	1	1	4	2		0	4	Ja'Corey Brooks	3	0	0	(	)	0	0
Raphael Williams Jr.	2	0	0	0		0	0	Nate Kurisky	1	0	0	(	)	0	0
Punting	No.	Yds	Avg	Long	<b>j</b>	In20	тв	Punting	No.	Yds	Avg	Lor	ng	In20	TE
Caleb Junko	1	46	46.0	46		0	1	Carter Schwartz	1	34	34.0	34	ŀ	0	0
Punt Returns	No.		Yards	Т	D	L	ong	Punt Returns	No.		Yards		TD	L	ong
Kick Returns	No.		Yards	Т	D	L	ong	Kick Returns	No.		Yards		TD	L	.ong
Kenny Johnson	1		20	C	)		20								
Tackles	UA-A	1	Total	S	acks		TFL	Tackles	UA-	Α	Total	;	Sacks		TFL
Donovan McMillon	3-1		4		0.0		0.0	Corey Thornton	2-0	)	2		0.0		0.0
Sean FitzSimmons	2-1		3		0.0		0.0	M.J. Griffin	1-1		2		0.0		0.0
Braylan Lovelace	0-1		1		0.0		0.0	Stanquan Clark	1-1		2		0.0		0.0
Chief Borders	0-1		1		0.0		0.0	T.J. Quinn	1-1		2		0.0		0.0
Qtr Time Scoring F	lay														V-H
3															
3rd 13:58 LOU - #0 (	C.Bell 68	vd pas	ss from #9	T.Shou	ıgh (#:	38 B.	Travelstead	l kick), 3-75, 01:02							0-7





#### 4th Quarter

		4th Quarter	
2-10	PIT23	(14:58) No Huddle-Shotgun #16 D.Lynch pass complete short middle to #26 J.Goff caught at PIT25, for 7 yards to the PIT30 (#34 T.Quinn; #15 D.Foster, Jr.).	
3-3	PIT30	(14:20) No Huddle-Shotgun #16 D.Lynch rush middle for 2 yards gain to the PIT32 (#90 R.Konga; #34 T.Quinn).	
4-1	PIT32	(13:36) #91 C.Junko punt 67 yards to the LOU01. The previous play is under automatic review - "Loose ball recovery".	
		PLAY STANDS.	
Loui	sville dri	3 plays, 9 yards, 01:51 ve starts at 13:26	
		(13:23) #21 D.Chaney, Jr. rush middle for 1 yard gain to the LOU02 (#11 N.James; #0 B.Lovelace).	
		(12:33) #21 D.Chaney, Jr. rush middle for 2 yards loss to the LOU00 (#0 B.Lovelace; #21 S.Harrison). Pittsburgh SAFETY, clock 12:32.	
		Pittsburgh 9, Louisville 37.	
		2 plays, -1 yards, 00:54	
D:	ام ما سما	(12:32) #38 B.Travelstead kickoff 65 yards to the PIT15 #35 J.McCarty return 20 yards to the PIT35 (#28 D.McCullough).	
		ive starts at 12:26 (12:22) No Huddle-Shotgun #16 D.Lynch pass incomplete short right to #5 R.Williams Jr. thrown to PIT38 broken up by #15	
1-10	F1155	D.Foster, Jr	
2-10	PIT35	(12:18) No Huddle-Shotgun #16 D.Lynch pass incomplete short left to #87 J.Overman thrown to PIT50 PENALTY LOU Holding (#12 T.McDonald) 10 yards from PIT35 to PIT45, 1ST DOWN. NO PLAY.	X16
1-10	PIT45	(12:11) No Huddle-Shotgun #16 D.Lynch pass complete short left to #2 K.Johnson caught at LOU45, for 17 yards to the LOU38 (#12 T.McDonald), out of bounds, 1ST DOWN.	P17
1-10	LOU38	(11:38) No Huddle-Shotgun #16 D.Lynch sacked for loss of 3 yards to the LOU41 (#9 A.Gillotte).	
2-13	LOU41	(11:01) No Huddle-Shotgun #16 D.Lynch pass complete short middle to #87 J.Overman caught at LOU39, for 6 yards to the LOU35 (#34 T.Quinn; #15 D.Foster, Jr.).	
3-7	LOU35	(10:34) No Huddle-Shotgun #16 D.Lynch pass complete short middle to #26 A.Bryant caught at LOU30, for 5 yards to the LOU30, End Of Play.	
4-2	LOU30	(09:57) No Huddle-Shotgun #16 D.Lynch pass complete short middle to #2 K.Johnson caught at LOU29, for 8 yards to the LOU22 (#3 Q.Riley), out of bounds, 1ST DOWN.	P18
		(09:31) No Huddle-Shotgun #16 D.Lynch pass intercepted by #14 C.Thornton at LOU06, End Of Play. 7 plays, 43 yards, 02:59	
		ve starts at 09:27	
		(09:24) Shotgun #26 D.Watson rush middle for 1 yard gain to the LOU07 (#25 J.Whittington).	DOI
		(08:40) Shotgun #26 D.Watson rush left for 12 yards gain to the LOU19 (#3 D.McMillon; #31 R.Biles), 1ST DOWN. (07:54) Shotgun #26 D.Watson rush right for 0 yards to the LOU19 (#31 R.Biles).	R21
2-10	LOU19	(07:14) Shotgun #20 D.Watson fush rught for 0 yards to the EOO13 (#31 A.Diles).	P22
	200.0	J.Whittington), 1ST DOWN.	
	LOU29	(06:25) Shotgun #26 D.Watson rush middle for 7 yards gain to the LOU36 (#31 R.Biles).	
	LOU36	(05:49) Shotgun #26 D.Watson rush right for 11 yards gain to the LOU47 (#7 J.McIntyre), out of bounds, 1ST DOWN.	R23
	LOU47	(05:06) Shotgun #4 M.Turner rush middle for 6 yards gain to the PIT47 (#9 K.Louis).	
	PIT47 PIT42	(04:19) #4 M.Turner rush middle for 5 yards gain to the PIT42 (#28 N.Biglow), 1ST DOWN. (03:35) #4 M.Turner rush middle for 9 yards gain to the PIT33 (#7 J.McIntyre; #16 J.Anderson).	R24
2-1	PIT42 PIT33	PENALTY LOU False Start (#76 J.Mendoza) 5 yards from PIT33 to PIT38. NO PLAY.	
	PIT38	(02:49) #4 M.Turner rush middle for 2 yards gain to the PIT36 (#9 K.Louis; #16 J.Anderson).	
	PIT36	(02:08) Shotgun #22 K.Brown rush middle for 10 yards gain to the PIT26 (#16 J.Anderson), 1ST DOWN.	R25
1-10	PIT26	(01:57) Shotgun #22 K.Brown rush right for 4 yards gain to the PIT22 (#28 N.Biglow), out of bounds.	
2-6	PIT22	(01:51) Shotgun #22 K.Brown rush middle for 10 yards gain to the PIT12 (#16 J.Anderson; #38 K.Thompson), 1ST DOWN.	R26
	PIT12	(01:04) Kneel down by Louisville at PIT13 for loss of 1 yard.	
2-11	PIT13	(00:32) Kneel down by Louisville at PIT14 for loss of 1 yard.	
		15 plays, 80 yards, 09:27	

		Time		1st D	owns		Conve	ersions			
Summary	Score	Poss	R	Р	Х	Т	3rd	4td	Rushing	Passing	Penalties
Pittsburgh	2	04:39	0	2	1	3	0-2	1-1	21	5-7-1-43	0-0
Louisville	0	10:21	5	1	0	6	1-1	0-0	16-74	1-1-0-10	2-15





2-0

FOURTH QUARTER								PIT				LOU		
Score								2				0		
FIRST DOWNS								3				6		
RUSHES-YARDS (NET	)							21				16-74	ŀ	
PASSING YDS (NET)								43				10		
Passes Cmp-Att-Int								5-7-1				1-1-0		
TOTAL OFFENSE PLA	AYS-YAF	IDS						9-42				17-84	Ļ	
Fumble Returns-Yards								0-0				0-0		
Punt Returns-Yards								0-0				0-0		
Kickoff Returns-Yards								1-20				0-0		
Interception Returns-Ya	ards							0-0				1-0		
Punts (Number-Avg)								1-67.0				0-0.0		
Fumbles-Lost								0-0				0-0		
Penalties-Yards								0-0				2-15		
Possession Time								04:39				10:21		
Third-Down Conversions	s							0 of 2				1 of 1		
Fourth-Down Conversion	ns							1 of 1				0 of 0	)	
Red-Zone Scores-Chan	ces							0-0				0-1		
	Pľ	<b>FTSB</b>	URGH					L	OUISV	<b>ILLE</b>				
Rushing	No.	Gain	Loss	Net T	) Lg	Avg	Rushing	No.	Gain	Loss	Net	TD	Lg	Av
David Lynch	2	2	3	-1 0	2	-0.5	Duke Watson	5	31	0	31	0	12	6.2
							Keyjuan Brown	3	24	0	24	0	10	8.0
							Maurice Turner	4	22	0	22	0	9	5.5
							Donald Chaney, Jr.	2	1	2	-1	0	1	-0.
Passing	C-A-I	Y	′ds T	D Lo	ng	Sack	Passing	C-A-I	Y	ds T		Long		
David Lynch	5-7-1	2	43 (				Tyler Shough	1-1-0			U			Sack
Receiving	TAR		-0 0	) 1	7	1		110	1	0 0	0	10		Sack 0
	IAN	No.	Yards	YAC	7 TD	Long	Receiving	TAR	1 <b>No.</b>	0 (Yards	0	10	TD	
Kenny Johnson	2	<b>No.</b> 2	-							-	0 <b>Y</b>	10		0
Kenny Johnson Juelz Goff		-	Yards	YAC	TD	Long	Receiving	TAR	No.	Yards	0 <b>Y</b>	10 AC	TD	0 Long
,	2	2	Yards 25	<b>YAC</b> 14	<b>TD</b> 0	<b>Long</b> 17	Receiving	TAR	No.	Yards	0 <b>Y</b>	10 AC	TD	0 Long
Juelz Goff Jake Overman	2 1	2 1	<b>Yards</b> 25 7	<b>YAC</b> 14 5	<b>TD</b> 0	<b>Long</b> 17 7	Receiving	TAR	No.	Yards	0 <b>Y</b>	10 AC	TD	0 Long
Juelz Goff	2 1 1	2 1 1	<b>Yards</b> 25 7 6	<b>YAC</b> 14 5 4	<b>TD</b> 0 0 0	Long 17 7 6	Receiving	TAR	No.	Yards	0 <b>Y</b>	10 AC -	TD	0 Long
Juelz Goff Jake Overman Allen Bryant	2 1 1 1	2 1 1 1	<b>Yards</b> 25 7 6 5	<b>YAC</b> 14 5 4 0	<b>TD</b> 0 0 0 0	Long 17 7 6 5	Receiving Nate Kurisky	TAR 1	<b>No.</b> 1	Yards 10	0 ¥/	10 AC -	<b>TD</b> 0	0 <b>Long</b> 10
Juelz Goff Jake Overman Allen Bryant <b>Punting</b>	2 1 1 1 <b>No.</b>	2 1 1 1 <b>Yds</b>	Yards           25           7           6           5           Avg	<b>YAC</b> 14 5 4 0 <b>Long</b>	TD 0 0 0 0 <b>in20</b> 1	Long 17 7 6 5 5 TB	Receiving Nate Kurisky	TAR 1	No. 1 Yds	Yards 10	0 ¥/	10 AC -	TD 0 In20	0 <b>Long</b> 10
Juelz Goff Jake Overman Allen Bryant <b>Punting</b> Caleb Junko	2 1 1 1 <b>No.</b> 1	2 1 1 1 <b>Yds</b>	Yards           25           7           6           5           Avg           67.0	YAC 14 5 4 0 Long 67	TD 0 0 0 0 <b>In20</b> 1	Long 17 7 6 5 <b>TB</b> 0	Receiving Nate Kurisky Punting	TAR           1           No.	No. 1 Yds	Yards 10 Avg	0 Y/ S	10 AC -	TD 0 In20	0 Long 10
Juelz Goff Jake Overman Allen Bryant <b>Punting</b> Caleb Junko <b>Punt Returns</b>	2 1 1 <b>No.</b> 1 <b>No.</b>	2 1 1 1 <b>Yds</b>	Yards           25           7           6           5           Avg           67.0           Yards	YAC 14 5 4 0 Long 67 TD	TD 0 0 0 0 <b>In20</b> 1	Long 17 7 6 5 <b>TB</b> 0 Long	Receiving Nate Kurisky Punting Punt Returns	TAR 1 No. No.	No. 1 Yds	Yards 10 Avg Yards	0 Y/ S	10 AC 7 9 ng TD	TD 0 In20	0 Long 10 TE
Juelz Goff Jake Overman Allen Bryant Punting Caleb Junko Punt Returns Kick Returns Josh McCarty	2 1 1 <b>No.</b> <b>No.</b> <b>No.</b>	2 1 1 <b>Yds</b> 67	Yards           25           7           6           5           Avg           67.0           Yards           Yards	YAC 14 5 4 0 Long 67 7D TD	TD 0 0 0 1n20 1 L	Long 17 7 6 5 <b>TB</b> 0 -ong	Receiving Nate Kurisky Punting Punt Returns	TAR 1 No. No.	No. 1 Yds	Yards 10 Avg Yards	0 Y/ S Loi	10 AC 7 9 ng TD	TD 0 In20	0 Long 10 TE
Juelz Goff Jake Overman Allen Bryant Punting Caleb Junko Punt Returns Kick Returns	2 1 1 <b>No.</b> 1 <b>No.</b> <b>No.</b> 1	2 1 1 <b>Yds</b> 67	Yards           25           7           6           5           Avg           67.0           Yards           Yards           20	YAC 14 5 4 0 Long 67 TD TD 0	TD 0 0 0 1 1 L L x x	Long 17 7 6 5 <b>TB</b> 0 <b>.ong</b> 20	Receiving         Nate Kurisky         Punting         Punt Returns         Kick Returns	TAR           1           No.           No.           No.	No. 1 Yds	Yards 10 Avg Yards Yards	0 Y/ S Loi	10 AC P TD TD	TD 0 In20	0 Long 10 TE ong ong
Juelz Goff Jake Overman Allen Bryant Punting Caleb Junko Punt Returns Kick Returns Josh McCarty Tackles Jesse Anderson	2 1 1 No. 1 No. 1 No. 1 UA-A	2 1 1 <b>Yds</b> 67	Yards           25           7           6           5           Avg           67.0           Yards           20           Total	YAC 14 5 4 0 Long 67 TD 7D 0 Sack	TD 0 0 0 1 1 L cs	Long 17 7 6 5 TB 0 -ong 20 TFL 0.0	Receiving         Nate Kurisky         Punting         Punt Returns         Kick Returns         Tackles         T.J. Quinn	TAR           1           No.           No.           No.           UA-J	No. 1 Yds	Yards 10 Avg Yards Yards Total	0 Y/ S Loi	10 AC 9 TD TD Sacks	TD 0 In20	0 Long 10 TE ong ong TFL
Juelz Goff Jake Overman Allen Bryant Punting Caleb Junko Punt Returns Kick Returns Josh McCarty Tackles Jesse Anderson Rasheem Biles	2 1 1 No. 1 No. 1 UA-A 1-3 2-1	2 1 1 Yds 67	Yards           25           7           6           5           Avg           67.0           Yards           20           20           4	YAC 14 5 4 0 Long 67 TD 0 Sack 0.0 0.0	TD 0 0 0 1 1 L L cs	Long 17 6 5 TB 0 -ong 20 TFL 0.0 0.0	ReceivingNate KuriskyPuntingPunt ReturnsKick ReturnsTacklesT.J. QuinnDan Foster, Jr.	TAR           1           No.           No.           UA-/           0-3           0-2	No. 1 Yds	Yards 10 Avg Yards Yards Total 3	0 Y/ S Loi	10 AC P TD TD Sacks 0.0 0.0	TD 0 In20	0 Long 10 TE ong ong TFL 0.0 0.0
Juelz Goff Jake Overman Allen Bryant Punting Caleb Junko Punt Returns Kick Returns Josh McCarty Tackles Jesse Anderson	2 1 1 No. 1 No. 1 UA-A 1-3	2 1 1 Yds 67	Yards           25           7           6           5           Avg           67.0           Yards           20           20           Total           4           3	YAC 14 5 4 0 Long 67 TD 0 Sack 0.0	TD 0 0 0 1 1 L L cs	Long 17 7 6 5 TB 0 -ong 20 TFL 0.0	Receiving         Nate Kurisky         Punting         Punt Returns         Kick Returns         Tackles         T.J. Quinn	TAR           1           No.           No.           No.           UA-J           0-3	No. 1 Yds	Yards 10 Avg Yards Yards Total 3 2	0 Y/ S Loi	10 AC P TD TD Sacks 0.0	TD 0 In20	0 Long 10 TE ong ong TFL 0.0

4th 12:32 PIT - SAFETY, 00:54

