

SCORE BY QUARTERS

| Team | 1st | 2nd | 3rd | 4th | Total |
|-----------|-----|-----|-----|-----|-------|
| UTEP | 0 | 0 | 0 | 0 | 0 |
| Tennessee | 0 | 28 | 21 | 7 | 56 |

SCORING SUMMARY

| Qtr | Time | Scoring Play | V-H |
|-----|-------|--|------|
| 2nd | 13:22 | TENN - #6 D.Sampson 14 yd rush (#90 M.Gilbert kick), 9-68, 03:00 | 0-7 |
| 2nd | 07:33 | TENN - #3 S.White 9 yd pass from #8 N.Iamaleava (#90 M.Gilbert kick), 4-36, 01:43 | 0-14 |
| 2nd | 02:19 | TENN - #0 E.Davis 1 yd pass from #8 N.Iamaleava (#90 M.Gilbert kick), 2-19, 00:21 | 0-21 |
| 2nd | 80:00 | TENN - #5 B.McCoy 18 yd pass from #8 N.Iamaleava (#90 M.Gilbert kick), 6-54, 00:53 | 0-28 |
| 3rd | 13:32 | TENN - #5 B.McCoy 7 yd pass from #8 N.Iamaleava (#90 M.Gilbert kick), 4-67, 01:23 | 0-35 |
| 3rd | 08:09 | TENN - #27 P.Lewis 3 yd rush (#90 M.Gilbert kick), 1-3, 00:04 | 0-42 |
| 3rd | 01:30 | TENN - #27 P.Lewis 6 yd rush (#90 M.Gilbert kick), 6-65, 01:31 | 0-49 |
| 4th | 08:24 | TENN - #23 C.Seldon 3 yd rush (#90 M.Gilbert kick), 11-44, 05:17 | 0-56 |
| | | | |

TIME DETAILS

Kickoff time: 01:02 PM End of Game: 04:41 PM Total elapsed: 03:38

OFFICIALS

Referee: Kyle Olson Umpire: Brent Sowell Linesman: Christopher Hess Line judge: Marc Bovos Back judge: Chris Bikowski Field judge: Albert Bryant Side judge: Eduardo Balbis Center judge: Chris Garner Replay Official: Kevin Holmes

WEATHER

Weather: Cloudy 47 F Wind: North West 3 mph





FULL GAME

UTEP

| RUSHING | | No. | Gain | Loss | Net | TD | Lg | Avg |
|-----------------|---------|-----------|-------------------------------|-----------------|-------------|-----------------------|-------------|--------|
| Skyler Locklear | | 8 | 44 | 7 | 37 | 0 | 14 | 4.6 |
| Jevon Jackson | | 13 | 32 | 7 | 25 | 0 | 6 | 1.9 |
| Joshua Dye | | 5 | 16 | 0 | 16 | 0 | 9 | 3.2 |
| JP Pickles | | 8 | 23 | 20 | 3 | 0 | 12 | 0.4 |
| Kenny Odom | | 3 | 4 | 4 | 0 | 0 | 4 | 0.0 |
| Marquez Taylor | | 1 | 0 | 0 | 0 | 0 | 0 | 0.0 |
| | Totals: | 38 | 119 | 38 | 81 | 0 | 14 | 2.1 |
| PASSING | | C-A-I | | Yds | TD | Lon | g | Sack |
| Skyler Locklear | | 10 | 10.1 | 50 | | | | |
| 0.1 | | 10 | -19-1 | 50 | 0 | 34 | | 1 |
| JP Pickles | | - | -15-0 | 50 72 | 0 | 34 19 | _ | 1 3 |
| | | 10 | - | | - | - |) | • |
| JP Pickles | Totals: | 10- 1- | -15-0 | 72 | 0 | 19 | , | 3 |
| JP Pickles | Totals: | 10- 1- | -15-0 -2-1 | 72 27 | 0 | 19 27 | , | 3 0 |
| JP Pickles | Totals: | 10- 1- | -15-0 -2-1 -36-2 | 72 27 149 | 0 0 0 | 19 27 34 |) - - | 3 0 |

| | | - | | - | | - 3 |
|-------------------|--------|----|-----|----|---|-----|
| Kenny Odom | 14 | 8 | 70 | 46 | 0 | 34 |
| Emari White | 7 | 5 | 18 | 8 | 0 | 6 |
| Trey Goodman | 7 | 3 | 18 | -8 | 0 | 19 |
| Jevon Jackson | 3 | 2 | 6 | 11 | 0 | 6 |
| Skyler Locklear | 1 | 1 | 27 | 27 | 0 | 27 |
| Wondame Davis Jr. | 1 | 1 | 7 | 7 | 0 | 7 |
| Marcus Vinson | 2 | 1 | 3 | 0 | 0 | 3 |
| Total | ls: 35 | 21 | 149 | 91 | 0 | 34 |

| PUNTING | | | No. | Yds | Avg | Lon | ıg | In20 | ΤВ | |
|-----------------|------|------|-----|---------|------|-----|----|-----------|----|--|
| Joe Bowman | | | 3 | 78 | 26.0 | 31 | | 0 | 0 | |
| Adam Jacklin | | | 2 | 68 | 34.0 | 36 | 6 | 0 | 0 | |
| Skyler Locklear | | | 1 | 39 | 39.0 | 39 |) | 1 | 0 | |
| | Tota | als: | 6 | 185 | 30.8 | 39 |) | 1 | 0 | |
| RETURNS | l | Punt | ; | Kickoff | | | I | Intercept | | |
| | No | Yds | Lg | No | Yds | Lg | No | Yds | Lg | |
| Totals: | 0 | 0 | 0 | 0 | 0 | 0 | 0 | 0 | 0 | |

| | | | _ | _ | _ | _ | _ |
|----|---|---|---|---|---|---|---|
| TE | Ν | Ν | E | s | S | F | F |
| | | | | | | | |

| RUSHING | | No. | Gain | Loss | Net | TD |) Lç | Avg |
|---------------------|---------|-----|-------|------|-----|----|------|------|
| Dylan Sampson | | 11 | 77 | 0 | 77 | 1 | 14 | 7.0 |
| Peyton Lewis | | 7 | 46 | 0 | 46 | 2 | 14 | 6.6 |
| Cameron Seldon | | 9 | 44 | 0 | 44 | 1 | 9 | 4.9 |
| Khalifa Keith | | 4 | 39 | 0 | 39 | 0 | 23 | 9.8 |
| Nico Iamaleava | | 7 | 47 | 11 | 36 | 0 | 29 | 5.1 |
| Navy Shuler | | 1 | 0 | 1 | -1 | 0 | 0 | -1.0 |
| | Totals: | 39 | 253 | 12 | 241 | 4 | 29 | 6.2 |
| PASSING | | C- | A-I | Yds | TD | Lo | ong | Sack |
| Nico Iamaleava | | 17- | 23-0 | 209 | 4 | 2 | 25 | 3 |
| Navy Shuler | | 1- | 3-0 | 10 | 0 | 1 | 0 | 0 |
| Gaston Moore | | 0- | 2-0 | 0 | 0 | | 0 | 0 |
| TEAM | | 0- | 1-0 | 0 | 0 | | 0 | 0 |
| | Totals: | 18- | 29-0 | 219 | 4 | 2 | 25 | 3 |
| RECEIVING | | TAF | R No. | Yard | s Y | AC | TD | Long |
| Bru McCoy | | 6 | 4 | 37 | 1 | 3 | 2 | 18 |
| Miles Kitselman | | 2 | 2 | 34 | 1 | 3 | 0 | 24 |
| Holden Staes | | 2 | 2 | 30 | | 9 | 0 | 18 |
| Dylan Sampson | | 3 | 2 | 25 | 2 | 21 | 0 | 13 |
| Dont'e Thornton Jr. | | 3 | 2 | 24 | 1 | 2 | 0 | 12 |
| Ethan Davis | | 2 | 2 | 19 | | 0 | 1 | 18 |
| Squirrel White | | 3 | 2 | 15 | 1 | 8 | 1 | 9 |
| Mike Matthews | | 3 | 1 | 25 | | 8 | 0 | 25 |
| Braylon Staley | | 3 | 1 | 10 | 1 | 1 | 0 | 10 |
| Peyton Lewis | | 1 | 0 | 0 | | 0 | 0 | 0 |
| | Totals: | 28 | 18 | 219 | 1 | 05 | 4 | 25 |
| PUNTING | | No. | Yds | Avg | Lo | ng | In20 |) TB |
| Jackson Ross | | 6 | 281 | 46.8 | 5 | 2 | 3 | 1 |
| | Totals: | 6 | 281 | 46.8 | 5 | 2 | 3 | 1 |

| RETURNS | Punt | | | I | Kicko f | f | Intercept | | | |
|----------------|------|-----|-----|----|----------------|----|-----------|-----|-----|--|
| | No | Yds | Lg | No | Yds | Lg | No | Yds | Lg | |
| Boo Carter | 3 | 61 | 38 | 0 | 0 | 0 | 0 | 0 | 0 | |
| Peyton Lewis | 0 | 0 | 0 | 1 | 26 | 26 | 0 | 0 | 0 | |
| Jermod McCoy | 0 | 0 | 0 | 0 | 0 | 0 | 1 | 0 | 0 | |
| John Slaughter | 0 | 0 | 0 | 0 | 0 | 0 | 1 | 0 | 0 | |
| Totals: | 3 | 61 | 38 | 1 | 26 | 26 | 2 | 0 | 0 | |
| FIELD GOALS | | | Qtr | Т | ime | Di | st | Res | ult | |

| FIELD GOALS | Qtr | Time | e | Dist | Re | sult | |
|-------------------------------|-----------|---------------|----------------|----------------|----------------|-------------|--|
| Joe Bowman | 1st | 01:2 | 2 | 49 | MISSED | | |
| Buzz Flabiano | 3rd | 03:0 | 1 | 52 | MIS | SED | |
| KICKOFFS | No. | Yard | S | Avg | ΤВ | OB | |
| Buzz Flabiano | 1 | 58 | | 58.0 | 0 | 0 | |
| | | | | | | | |
| ALL-PURPOSE | Rush | Rcv | KR | PR | IR | Total | |
| ALL-PURPOSE Kenny Odom | Rush 0 | Rcv 70 | KR 0 | PR 0 | IR 0 | Total 70 | |
| | | | | | | | |
| Kenny Odom | 0 | 70 | 0 | 0 | 0 | 70 | |
| Kenny Odom Skyler Locklear | 0 37 | 70 27 | 0 | 0 | 0 | 70 64 | |

FUMBLES

UTEP - Trey Goodman 1-1

Tennessee - Nico Iamaleava 1-0,Boo Carter 1-0

| KICKOFFS | No. | Yard | s . | Avg | тв | OB |
|-----------------|------|------------|-----|------|----|-------|
| Josh Turbyville | 9 | 9 585 65.0 | | 65.0 | 9 | 0 |
| ALL-PURPOSE | Rush | Rcv | KR | PR | IR | Total |
| Dylan Sampson | 77 | 25 | 0 | 0 | 0 | 102 |
| Peyton Lewis | 46 | 0 | 26 | 0 | 0 | 72 |
| Boo Carter | 0 | 0 | 0 | 61 | 0 | 61 |
| Cameron Seldon | 44 | 0 | 0 | 0 | 0 | 44 |





| FULL GAME | UTEP | TENN |
|--------------------------------|---------|---------|
| FIRST DOWNS | 15 | 26 |
| Rushing | 6 | 11 |
| Passing | 8 | 15 |
| Penalty | 1 | 0 |
| NET YARDS RUSHING | 81 | 241 |
| Rushing Attempts | 38 | 39 |
| Average Per Rush | 2.1 | 6.2 |
| Rushing Touchdowns | 0 | 4 |
| Yards Gained Rushing | 119 | 253 |
| Yards Lost Rushing | 38 | 12 |
| NET YARDS PASSING | 149 | 219 |
| Completions-Attempts-Int | 21-36-2 | 18-29-0 |
| Average Per Attempt | 4.1 | 7.6 |
| Average Per Completion | 7.1 | 12.2 |
| Passing Touchdowns | 0 | 4 |
| TOTAL OFFENSE YARDS | 230 | 460 |
| Total offense plays | 74 | 68 |
| Average Gain Per Play | 3.1 | 6.8 |
| Fumbles: Number-Lost | 2-1 | 2-0 |
| Penalties: Number-Yards | 5-19 | 7-60 |
| PUNTS-YARDS | 6-185 | 6-281 |
| Average Yards Per Punt | 30.8 | 46.8 |
| Net Yards Per Punt | 20.7 | 43.5 |
| Inside 20 | 1 | 3 |
| 50+ Yards | 0 | 2 |
| Touchbacks | 0 | 1 |
| Fair catch | 0 | 1 |
| KICKOFF-YARDS | 1-58 | 9-585 |
| Average Yards Per Kickoff | 58.0 | 65.0 |
| Net Yards Per Kickoff | 32 | 40 |
| Touchbacks | 0 | 9 |
| Fair Catch Yards | 0 | 0 |
| Punt returns: Number-Yards-TD | 0-0-0 | 3-61-0 |
| Average Per Return | 0.0 | 20.3 |
| Kickoff returns: Number-Yds-TD | 0-0-0 | 1-26-0 |
| Average Per Return | 0.0 | 26.0 |
| Interceptions: Number-Yds-TD | 0-0-0 | 2-0-0 |
| Fumble Returns: Number-Yds-TD | 0-0-0 | 0-0-0 |
| Miscellaneous Yards | 0 | 0 |
| Possession Time | 33:49 | 26:11 |
| 1st Quarter | 09:22 | 05:38 |
| 2nd Quarter | 08:35 | 06:25 |
| 3rd Quarter | 09:37 | 05:23 |
| 4th Quarter | 06:15 | 08:45 |
| Third-Down Conversions | 7-18 | 6-12 |
| Fourth-Down Conversions | 1-3 | 0-0 |
| Red-Zone Scores-Chances | 0-0 | 8-8 |
| Touchdowns | 0 | 8 |
| Field goals | 0 | 0 |
| Sacks By: Number-Yards | 3-7 | 4-26 |
| PAT Kicks | 0-0 | 8-8 |
| 2Pts Conversions | 0-0 | 0-0 |
| Field Goals | 0-2 | 0-0 |
| Points off Turnover | 0 | 7 |
| | • | |





Date: Nov 23, 2024 Site: Knoxville, Tennessee Stadium: Neyland Stadium Attendance: 101915

FULL GAME

| # | Name | Solo | Ast | Total | Sacks-Yds | TFL-Yds | FF | FR-Yds | Int-Yds | BrUp | Blks | QBH |
|----|----------------------|------|-----|-------|-----------|---------|----|--------|---------|------|------|-----|
| 26 | Lantz Russell | 4 | 3 | 7 | 0.0-0 | 0.0-0 | 0 | 0-0 | 0-0 | 1 | 0 | 0 |
| 2 | Xavier Smith | 1 | 6 | 7 | 0.0-0 | 0.0-0 | 0 | 0-0 | 0-0 | 0 | 0 | 0 |
| 41 | Dorian Hopkins | 0 | 7 | 7 | 0.0-0 | 0.0-0 | 0 | 0-0 | 0-0 | 0 | 0 | 0 |
| 30 | Nate Dyman | 3 | 3 | 6 | 1.0-1 | 1.5-3 | 0 | 0-0 | 0-0 | 0 | 0 | 0 |
| 4 | Dillion Williams | 1 | 5 | 6 | 0.0-0 | 0.0-0 | 0 | 0-0 | 0-0 | 0 | 0 | 0 |
| 22 | Josiah Allen | 3 | 2 | 5 | 0.0-0 | 0.0-0 | 0 | 0-0 | 0-0 | 1 | 0 | 0 |
| 33 | Kyran Duhon | 3 | 1 | 4 | 1.0-5 | 1.0-5 | 0 | 0-0 | 0-0 | 0 | 0 | 0 |
| 7 | KD Johnson | 2 | 2 | 4 | 0.0-0 | 0.0-0 | 0 | 0-0 | 0-0 | 0 | 0 | 0 |
| 6 | Kory Chapman | 2 | 2 | 4 | 0.0-0 | 0.5-2 | 0 | 0-0 | 0-0 | 0 | 0 | 0 |
| 19 | Landon Hullaby | 0 | 4 | 4 | 0.0-0 | 0.0-0 | 0 | 0-0 | 0-0 | 1 | 0 | 0 |
| 17 | Jaylin Jones | 1 | 2 | 3 | 0.0-0 | 0.0-0 | 0 | 0-0 | 0-0 | 0 | 0 | 0 |
| 11 | Oscar Moore | 0 | 3 | 3 | 0.0-0 | 0.0-0 | 0 | 0-0 | 0-0 | 0 | 0 | 0 |
| 0 | Maurice Westmoreland | 2 | 0 | 2 | 1.0-1 | 1.0-1 | 0 | 0-0 | 0-0 | 0 | 0 | 0 |
| 27 | Justin Content | 1 | 1 | 2 | 0.0-0 | 0.0-0 | 0 | 0-0 | 0-0 | 0 | 0 | 0 |
| 10 | Hunter Rapolla | 1 | 1 | 2 | 0.0-0 | 0.0-0 | 0 | 0-0 | 0-0 | 0 | 0 | 0 |
| 38 | Valentino Diaz | 1 | 1 | 2 | 0.0-0 | 1.0-1 | 0 | 0-0 | 0-0 | 0 | 0 | 0 |
| 90 | Ashton Coker | 1 | 0 | 1 | 0.0-0 | 0.0-0 | 0 | 0-0 | 0-0 | 0 | 0 | 0 |
| 50 | Tevita Tafuna | 0 | 1 | 1 | 0.0-0 | 0.0-0 | 0 | 0-0 | 0-0 | 0 | 0 | 0 |
| 21 | Stratton Shufelt | 0 | 1 | 1 | 0.0-0 | 0.0-0 | 0 | 0-0 | 0-0 | 0 | 0 | 0 |
| 9 | Jaylon Shelton | 0 | 1 | 1 | 0.0-0 | 0.0-0 | 0 | 0-0 | 0-0 | 0 | 0 | 0 |
| 36 | Ekow Taylor | 0 | 1 | 1 | 0.0-0 | 0.0-0 | 0 | 0-0 | 0-0 | 0 | 0 | 0 |
| 92 | Quinzavious Warren | 0 | 1 | 1 | 0.0-0 | 0.0-0 | 0 | 0-0 | 0-0 | 0 | 0 | 0 |
| 5 | Tray Dunson | 0 | 1 | 1 | 0.0-0 | 0.0-0 | 0 | 0-0 | 0-0 | 0 | 0 | 0 |
| 40 | Chase Bibler | 0 | 1 | 1 | 0.0-0 | 0.0-0 | 0 | 0-0 | 0-0 | 0 | 0 | 0 |
| | Totals | 26 | 50 | 76 | 3.0-7 | 5.0-12 | 0 | 0-0 | 0-0 | 3 | 0 | 0 |

TENNESSEE

| # | Name | Solo | Ast | Total | Sacks-Yds | TFL-Yds | FF | FR-Yds | Int-Yds | BrUp | Blks | QBH |
|----|-------------------|------|-----|-------|-----------|---------|----|--------|---------|------|------|-----|
| 23 | Boo Carter | 5 | 1 | 6 | 0.0-0 | 0.5-1 | 0 | 0-0 | 0-0 | 0 | 0 | 0 |
| 14 | Christian Charles | 4 | 1 | 5 | 0.0-0 | 0.0-0 | 0 | 0-0 | 0-0 | 0 | 0 | 0 |
| 39 | Jalen Smith | 3 | 2 | 5 | 0.0-0 | 1.5-3 | 0 | 0-0 | 0-0 | 0 | 0 | 0 |
| 19 | Joshua Josephs | 2 | 3 | 5 | 0.0-0 | 2.0-2 | 0 | 0-0 | 0-0 | 0 | 0 | 1 |
| 1 | Rickey Gibson III | 4 | 0 | 4 | 0.0-0 | 1.0-12 | 1 | 0-0 | 0-0 | 1 | 0 | 0 |
| 7 | Arion Carter | 3 | 1 | 4 | 0.0-0 | 0.0-0 | 0 | 0-0 | 0-0 | 0 | 0 | 0 |
| 27 | James Pearce Jr. | 3 | 1 | 4 | 2.0-15 | 2.5-15 | 0 | 0-0 | 0-0 | 0 | 0 | 1 |
| 8 | Kalib Perry | 1 | 3 | 4 | 0.0-0 | 1.5-3 | 0 | 0-0 | 0-0 | 0 | 0 | 0 |
| 53 | Daevin Hobbs | 1 | 2 | 3 | 0.5-3 | 1.5-4 | 0 | 0-0 | 0-0 | 0 | 0 | 0 |
| 35 | Will Brooks | 2 | 0 | 2 | 0.0-0 | 0.0-0 | 0 | 0-0 | 0-0 | 0 | 0 | 0 |
| 15 | Edrees Farooq | 2 | 0 | 2 | 0.0-0 | 0.0-0 | 0 | 0-0 | 0-0 | 0 | 0 | 0 |
| 6 | Jalen McMurray | 1 | 1 | 2 | 0.0-0 | 0.0-0 | 0 | 0-0 | 0-0 | 0 | 0 | 0 |
| 2 | Andre Turrentine | 1 | 1 | 2 | 0.0-0 | 1.0-2 | 0 | 0-0 | 0-0 | 0 | 0 | 0 |
| 33 | Ben Bolton | 1 | 1 | 2 | 0.0-0 | 0.0-0 | 0 | 0-0 | 0-0 | 0 | 0 | 0 |
| 31 | Caleb Herring | 1 | 1 | 2 | 0.0-0 | 0.0-0 | 0 | 0-0 | 0-0 | 0 | 0 | 0 |
| 10 | Elijah Simmons | 0 | 2 | 2 | 0.0-0 | 0.0-0 | 0 | 0-0 | 0-0 | 0 | 0 | 0 |
| 97 | Jayson Jenkins | 0 | 2 | 2 | 0.5-3 | 0.5-3 | 0 | 0-0 | 0-0 | 0 | 0 | 0 |
| 21 | Omari Thomas | 1 | 0 | 1 | 0.0-0 | 1.0-2 | 0 | 0-0 | 0-0 | 0 | 0 | 0 |
| 20 | Bryson Eason | 1 | 0 | 1 | 0.0-0 | 1.0-2 | 0 | 0-0 | 0-0 | 0 | 0 | 1 |
| 22 | Jeremiah Telander | 1 | 0 | 1 | 0.0-0 | 0.0-0 | 0 | 0-0 | 0-0 | 0 | 0 | 1 |
| 9 | Jakobe Thomas | 1 | 0 | 1 | 0.0-0 | 0.0-0 | 0 | 0-0 | 0-0 | 0 | 0 | 0 |
| 50 | Ryan Scott | 1 | 0 | 1 | 0.0-0 | 0.0-0 | 0 | 0-0 | 0-0 | 0 | 0 | 0 |
| 52 | Eli Purcell | 0 | 1 | 1 | 0.0-0 | 0.0-0 | 0 | 0-0 | 0-0 | 0 | 0 | 0 |
| 18 | Tyree Weathersby | 0 | 1 | 1 | 0.0-0 | 0.0-0 | 0 | 0-0 | 0-0 | 0 | 0 | 0 |
| 54 | Jordan Burns | 0 | 1 | 1 | 0.5-3 | 0.5-3 | 0 | 0-0 | 0-0 | 0 | 0 | 0 |
| | | | | | | | | | | | | |





Date: Nov 23, 2024 Site: Knoxville, Tennessee Stadium: Neyland Stadium Attendance: 101915

| 3 Jermod McCoy 0 0 0 0.0-0 90 Dominic Bailey 0 0 0 0.0-0 12 John Slaughter 0 0 0 0.0-0 | 0.0-0 0.0-0 0.0-0 | 0 0 0 | 0-0 1-0 0-0 | 1-0 0-0 1-0 | 1 0 0 | 0 0 0 | 0 1 0 |
|--|-------------------------|-------------|-------------------|-------------------|-------------|-------------|-------------|
| | | 0 | | - | 1 0 | 0 | 0 1 |
| 3 Jermod McCoy 0 0 0 0.0-0 | 0.0-0 | 0 | 0-0 | 1-0 | 1 | 0 | 0 |
| | | | | | | | |
| 95 Carson Gentle 0 1 1 0.5-2 | 0.5-2 | 0 | 0-0 | 0-0 | 0 | 0 | 0 |





| Pos | ## | OFFENSE | Pos | ## | OFFENSE |
|----------------------------|---------------------------|--|----------------------------------|---------------------------------|--|
| WR | 1 | Goodman, Trey | WR | 1 | Thornton Jr., Dont'e |
| RB | 4 | Jackson, Jevon | WR | 3 | White, Squirrel |
| OL | 50 | Smith, Brennan | WR | 5 | McCoy, Bru |
| OL | 59 | Pitts III, Otis | OL | 53 | Heard, Lance |
| WR | 6 | Odom, Kenny | RB | 6 | Sampson, Dylan |
| OL | 60 | Immediato, Joseph | OL | 63 | Mays, Cooper |
| OL | 65 | Wright, Isaiah | OL | 70 | Karic, Andrej |
| OL | 79 | Utley, Jake | OL | 74 | Campbell Jr., John |
| WR | 8 | White, Emari | OL | 75 | Lampley, Jackson |
| TE | 82 | Vinson, Marcus | QB | 8 | lamaleava, Nico |
| QB | 9 | Locklear, Skyler | TE | 87 | Kitselman, Miles |
| | | | | | |
| Pos | ## | DEFENSE | Pos | ## | DEFENSE |
| DE | 0 | Westmoreland, Maurice | DB | 1 | Gibson III, Rickey |
| S | 2 | Smith, Xavier | DB | 2 | Turrentine, Andre |
| CB | 22 | Allen, Josiah | DL | 20 | Eason, Bryson |
| | | | | 20 | Lason, Dryson |
| S | 26 | Russell, Lantz | DL | 21 | Thomas, Omari |
| S CB | 26 27 | Russell, Lantz Content, Justin | | | |
| | | · | DL | 21 | Thomas, Omari |
| СВ | 27 | Content, Justin | DL LB | 21 22 | Thomas, Omari Telander, Jeremiah |
| CB LB | 27 30 | Content, Justin Dyman, Nate | DL LB DB | 21 22 23 | Thomas, Omari Telander, Jeremiah Carter, Boo |
| CB LB DL | 27 30 33 | Content, Justin Dyman, Nate Duhon, Kyran | DL LB DB DL | 21 22 23 27 | Thomas, Omari Telander, Jeremiah Carter, Boo Pearce Jr., James |
| CB LB DL LB | 27 30 33 41 | Content, Justin Dyman, Nate Duhon, Kyran Hopkins, Dorian | DL LB DB DL DB | 21 22 23 27 3 | Thomas, Omari Telander, Jeremiah Carter, Boo Pearce Jr., James McCoy, Jermod |
| CB LB DL LB DB | 27 30 33 41 6 | Content, Justin Dyman, Nate Duhon, Kyran Hopkins, Dorian Chapman, Kory | DL LB DB DL DB DB | 21 22 23 27 3 35 | Thomas, Omari Telander, Jeremiah Carter, Boo Pearce Jr., James McCoy, Jermod Brooks, Will |

TENNESSEE

UTEP

0-Nickelberry, Ashton, 10-Rapolla, Hunter, 11-Moore, Oscar, 17-Jones, Jaylin, 19-Pickles, JP, 19-Hullaby, Landon, 21-Taylor, Marquez, 21-Shufelt, Stratton, 23-Davis Jr., Wondame, 28-Dye, Joshua, 29-Jacklin, Adam, 36-Taylor, Ekow, 36-Flabiano, Buzz, 37-Tejada, Angelo, 38-Diaz, Valentino, 39-Hancock, Josh, 4-Williams, Dillion, 40-Bibler, Chase, 5-Dunson, Tray, 50-Tafuna, Tevita, 74-Henry, Azizi, 87-Collins, Martavious, 9-Shelton, Jaylon, 92-Warren, Quinzavious, 97-Bowman, Joe

Tennessee

0-Davis, Ethan, 10-Simmons, Elijah, 10-Matthews, Mike, 11-Nimrod, Chas, 12-Slaughter, John, 13-Moore, Gaston, 14-Staley, Braylon, 14-Charles, Christian, 15-Farooq, Edrees, 18-Weathersby, Tyree, 19-Staes, Holden, 19-Josephs, Joshua, 20-Keith, Khalifa, 21-Shuler, Navy, 23-Seldon, Cameron, 27-Lewis, Peyton, 29-Ross, Jordan, 31-Herring, Caleb, 33-Bolton, Ben, 39-Smith, Jalen, 47-Salansky, Matthew, 48-Brady, Bennett, 50-Scott, Ryan, 52-Purcell, Eli, 53-Hobbs, Daevin, 54-Burns, Jordan, 55-Norman-Lott, Omarr, 6-McMurray, Jalen, 72-Perry, Jesse, 79-Umarov, Shamurad, 8-Perry, Kalib, 9-Thomas, Jakobe, 90-Gilbert, Max, 94-Turbyville, Josh, 95-Gentle, Carson, 97-Jenkins, Jayson, 98-Ross, Jackson





UTEP

| | | | Drive Started | | | Drive Ende | d | Cons | umed |
|-------------|--------------|--------|---------------|----------|--------|------------|--------------|----------|--------|
| Team | Qtr | Spot | Time | Obtained | Spot | Time | How lost | PI - Yds | TOP |
| UTEP | 1st | UTEP25 | 15:00 | Kickoff | UTEP29 | 14:08 | Punt | 3 - 4 | 00:52 |
| UTEP | | UTEP20 | 12:39 | Punt | TENN41 | 11:41 | Interception | 3 - 39 | 00:58 |
| UTEP | | UTEP29 | 10:05 | Punt | TENN45 | 03:57 | Punt | 9 - 26 | 06:08 |
| UTEP | | TENN44 | 02:46 | Punt | TENN32 | 01:22 | Missed FG | 5 - 12 | 01:24 |
| UTEP | 2nd | UTEP25 | 13:22 | Kickoff | UTEP36 | 09:16 | Fumble | 8 - 11 | 04:06 |
| UTEP | | UTEP25 | 07:33 | Kickoff | UTEP28 | 06:11 | Punt | 3 - 3 | 01:22 |
| UTEP | | UTEP02 | 04:21 | Punt | UTEP06 | 02:40 | Punt | 3 - 4 | 01:41 |
| UTEP | | UTEP25 | 02:19 | Kickoff | TENN46 | 01:01 | Downs | 6 - 29 | 01:18 |
| UTEP | | UTEP25 | 00:08 | Kickoff | UTEP30 | 00:00 | End of half | 1 - 5 | 00:08 |
| UTEP | 3rd | UTEP25 | 13:32 | Kickoff | UTEP25 | 11:58 | Punt | 3 - 0 | 01:34 |
| UTEP | | UTEP04 | 09:38 | Punt | UTEP09 | 08:13 | Punt | 3 - 5 | 01:25 |
| UTEP | | UTEP25 | 08:09 | Kickoff | TENN35 | 03:01 | Missed FG | 12 - 40 | 05:08 |
| UTEP | | UTEP25 | 01:30 | Kickoff | UTEP44 | 13:41 | Downs | 7 - 19 | 02:49 |
| UTEP | 4th | UTEP25 | 08:24 | Kickoff | TENN39 | 04:30 | Interception | 7 - 36 | 03:54 |
| UTEP | | UTEP01 | 01:02 | Punt | UTEP08 | 00:00 | End of half | 3 - 7 | 01:02 |
| UTEP | | | Q1 | Q2 | Q3 | Q4 | H1 | H2 | Total |
| Time of pos | ssession | | 09:22 | 08:35 | 09:37 | 06:15 | 17:57 | 15:52 | 33:49 |
| 3rd down c | onversions | | 2-5 | 2-5 | 3-7 | 0-1 | 4-10 | 3-8 | 7-18 |
| Average fie | eld position | | UTEP33 | UTEP20 | UTEP20 | UTEP13 | UTEP26 | UTEP18 | UTEP22 |
| 4th down c | onversions | | 0-0 | 0-1 | 0-1 | 1-1 | 0-1 | 1-2 | 1-3 |

TENNESSEE

| | | | Drive Sta | rted | | Drive E | nded | Consu | umed |
|----------|-----|--------|-----------|-----------------|--------|---------|-------------------|----------|-------|
| Team | Qtr | Spot | Time | Obtained | Spot | Time | How lost | PI - Yds | TOP |
| TENN | 1st | TENN41 | 14:08 | Punt | TENN48 | 12:39 | Punt | 3 - 7 | 01:29 |
| TENN | | TENN03 | 11:41 | Interception | TENN21 | 10:05 | Punt | 5 - 18 | 01:36 |
| TENN | | TENN06 | 03:57 | Punt | TENN03 | 02:46 | Punt | 33 | 01:11 |
| TENN | | TENN32 | 01:22 | FieldGoalMissed | UTEP00 | 13:22 | *TOUCHDOWN | 9 - 68 | 03:00 |
| TENN | 2nd | UTEP36 | 09:16 | Fumble | UTEP00 | 07:33 | *TOUCHDOWN | 4 - 36 | 01:43 |
| TENN | | UTEP45 | 06:11 | Punt | UTEP48 | 04:21 | Punt | 33 | 01:50 |
| TENN | | UTEP19 | 02:40 | Punt | UTEP00 | 02:19 | *TOUCHDOWN | 2 - 19 | 00:21 |
| TENN | | TENN46 | 01:01 | Downs | UTEP00 | 00:08 | *TOUCHDOWN | 6 - 54 | 00:53 |
| TENN | 3rd | TENN33 | 14:55 | Kickoff | UTEP00 | 13:32 | *TOUCHDOWN | 4 - 67 | 01:23 |
| TENN | | TENN48 | 11:58 | Punt | UTEP50 | 09:38 | Punt | 3 - 2 | 02:20 |
| TENN | | UTEP03 | 08:13 | Punt | UTEP00 | 08:09 | *TOUCHDOWN | 1 - 3 | 00:04 |
| TENN | | TENN35 | 03:01 | FieldGoalMissed | UTEP00 | 01:30 | *TOUCHDOWN | 6 - 65 | 01:31 |
| TENN | 4th | UTEP44 | 13:41 | Downs | UTEP00 | 08:24 | *TOUCHDOWN | 11 - 44 | 05:17 |
| TENN | | TENN06 | 04:30 | Interception | UTEP46 | 01:02 | Punt | 8 - 48 | 03:28 |
| Tennesse | e | | Q1 | Q2 | Q3 | Q4 | H1 | H2 | Total |

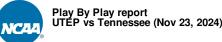
| Tennessee | Q1 | Q2 | Q3 | Q4 | H1 | H2 | Total |
|------------------------|--------|--------|--------|--------|--------|--------|--------|
| Time of possession | 05:38 | 06:25 | 05:23 | 08:45 | 12:03 | 14:08 | 26:11 |
| 3rd down conversions | 1-4 | 2-3 | 0-1 | 3-4 | 3-7 | 3-5 | 6-12 |
| Average field position | TENN21 | UTEP38 | UTEP47 | TENN31 | TENN41 | TENN46 | TENN43 |
| 4th down conversions | 0-0 | 0-0 | 0-0 | 0-0 | 0-0 | 0-0 | 0-0 |





| | | | Drive S | started | | Drive E | nded | Consu | med |
|------|-----|--------|---------|-----------------|--------|---------|-------------------|----------|-------|
| Team | Qtr | Spot | Time | Obtained | Spot | Time | How lost | PI - Yds | TOP |
| UTEP | 1st | UTEP25 | 15:00 | Kickoff | UTEP29 | 14:08 | Punt | 3 - 4 | 00:52 |
| TENN | | TENN41 | 14:08 | Punt | TENN48 | 12:39 | Punt | 3 - 7 | 01:29 |
| UTEP | | UTEP20 | 12:39 | Punt | TENN41 | 11:41 | Interception | 3 - 39 | 00:58 |
| TENN | | TENN03 | 11:41 | Interception | TENN21 | 10:05 | Punt | 5 - 18 | 01:36 |
| UTEP | | UTEP29 | 10:05 | Punt | TENN45 | 03:57 | Punt | 9 - 26 | 06:08 |
| TENN | | TENN06 | 03:57 | Punt | TENN03 | 02:46 | Punt | 33 | 01:11 |
| UTEP | | TENN44 | 02:46 | Punt | TENN32 | 01:22 | Missed FG | 5 - 12 | 01:24 |
| TENN | | TENN32 | 01:22 | FieldGoalMissed | UTEP00 | 13:22 | *TOUCHDOWN | 9 - 68 | 03:00 |
| UTEP | 2nd | UTEP25 | 13:22 | Kickoff | UTEP36 | 09:16 | Fumble | 8 - 11 | 04:06 |
| TENN | | UTEP36 | 09:16 | Fumble | UTEP00 | 07:33 | *TOUCHDOWN | 4 - 36 | 01:43 |
| UTEP | | UTEP25 | 07:33 | Kickoff | UTEP28 | 06:11 | Punt | 3 - 3 | 01:22 |
| TENN | | UTEP45 | 06:11 | Punt | UTEP48 | 04:21 | Punt | 33 | 01:50 |
| UTEP | | UTEP02 | 04:21 | Punt | UTEP06 | 02:40 | Punt | 3 - 4 | 01:41 |
| TENN | | UTEP19 | 02:40 | Punt | UTEP00 | 02:19 | *TOUCHDOWN | 2 - 19 | 00:21 |
| UTEP | | UTEP25 | 02:19 | Kickoff | TENN46 | 01:01 | Downs | 6 - 29 | 01:18 |
| TENN | | TENN46 | 01:01 | Downs | UTEP00 | 00:08 | *TOUCHDOWN | 6 - 54 | 00:53 |
| UTEP | | UTEP25 | 80:00 | Kickoff | UTEP30 | 00:00 | End of half | 1 - 5 | 00:08 |
| TENN | 3rd | TENN33 | 14:55 | Kickoff | UTEP00 | 13:32 | *TOUCHDOWN | 4 - 67 | 01:23 |
| UTEP | | UTEP25 | 13:32 | Kickoff | UTEP25 | 11:58 | Punt | 3 - 0 | 01:34 |
| TENN | | TENN48 | 11:58 | Punt | UTEP50 | 09:38 | Punt | 3 - 2 | 02:20 |
| UTEP | | UTEP04 | 09:38 | Punt | UTEP09 | 08:13 | Punt | 3 - 5 | 01:25 |
| TENN | | UTEP03 | 08:13 | Punt | UTEP00 | 08:09 | *TOUCHDOWN | 1 - 3 | 00:04 |
| UTEP | | UTEP25 | 08:09 | Kickoff | TENN35 | 03:01 | Missed FG | 12 - 40 | 05:08 |
| TENN | | TENN35 | 03:01 | FieldGoalMissed | UTEP00 | 01:30 | *TOUCHDOWN | 6 - 65 | 01:31 |
| UTEP | | UTEP25 | 01:30 | Kickoff | UTEP44 | 13:41 | Downs | 7 - 19 | 02:49 |
| TENN | 4th | UTEP44 | 13:41 | Downs | UTEP00 | 08:24 | *TOUCHDOWN | 11 - 44 | 05:17 |
| UTEP | | UTEP25 | 08:24 | Kickoff | TENN39 | 04:30 | Interception | 7 - 36 | 03:54 |
| TENN | | TENN06 | 04:30 | Interception | UTEP46 | 01:02 | Punt | 8 - 48 | 03:28 |
| UTEP | | UTEP01 | 01:02 | Punt | UTEP08 | 00:00 | End of half | 3 - 7 | 01:02 |





1st Quarter Tennessee wins toss and defers; TEP will receive; TEN will defend North end-zone. (15:00) #94 J.Turbyville kickoff 65 yards to the UTEP00, Touchback. UTEP drive starts at 15:00 1-10 UTEP25 (14:59) No Huddle-Shotgun #9 S.Locklear pass incomplete deep left to #6 K.Odom thrown to TENN50 broken up by #1 R.Gibson III. (14:54) No Huddle-Shotgun #4 J.Jackson rush left for 4 yards gain to the UTEP29 (#7 A.Carter) 2-10 UTFP25 UTEP29 3-6 (14:19) No Huddle-Shotgun #9 S.Locklear pass incomplete short right to #6 K.Odom thrown to UTEP35. 4-6 UTEP29 (14:08) #97 J.Bowman punt 30 yards to the TENN41, out of bounds at TENN41. 3 plays, 4 yards, 00:52 Tennessee drive starts at 14:08 1-10 TENN41 (14:06) Shotgun #8 N.Iamaleava pass incomplete short middle to #3 S.White thrown to UTEP42. UTEP is challenging the ruling on the field - "Incomplete pass". PLAY CONFIRMED. (14:00) Timeout by TEP. 2-10 TENN41 (13:58) Shotgun #6 D.Sampson rush middle for 5 yards gain to the TENN46 (#7 K.Johnson). (13:30) No Huddle-Shotgun #8 N.Iamaleava pass complete short left to #5 B.McCoy caught at TENN44, for 2 yards to the 3-5 TENN46 TENN48 (#2 X.Smith). TENN48 (12:45) #98 J.Ross punt 52 yards to the UTEP00, Touchback. 4-3 3 plays, 7 yards, 01:29 UTEP drive starts at 12:39 (12:39) Timeout. 1-10 UTEP20 (12:35) No Huddle-Shotgun #9 S.Locklear rush right for 12 yards gain to the UTEP32, out of bounds at UTEP32, 1ST R1 DOWN. 1-10 UTEP32 (12:11) No Huddle-Shotgun #1 T.Goodman pass complete short right to #9 S.Locklear caught at UTEP32, for 27 yards to P2 the TENN41 (#39 J.Smith), out of bounds, 1ST DOWN. 1-10 TENN41 (11:41) No Huddle-Shotgun #9 S.Locklear pass intercepted by #3 J.McCoy at TENN03, End Of Play. 3 plays, 39 yards, 00:58 Tennessee drive starts at 11:41 1-10 TENN03 (11:37) Shotgun #6 D.Sampson rush middle for 3 yards gain to the TENN06 (#2 X.Smith; #41 D.Hopkins). 2-7 TENN06 (11:14) No Huddle-Shotgun #8 N.Iamaleava pass complete short right to #1 D.Thornton Jr. caught at TENN12, for 12 P1 yards to the TENN18 (#26 L.Russell; #27 J.Content), 1ST DOWN. (10:55) No Huddle-Shotgun #8 N.Iamaleava pass incomplete short left to #5 B.McCoy thrown to TENN29. 1-10 TENN18 2-10 TENN18 (10:49) No Huddle-Shotgun #6 D.Sampson rush middle for 3 yards gain to the TENN21 (#0 M.Westmoreland). TENN21 (10:19) No Huddle-Shotgun #8 N.Iamaleava pass incomplete short right to #6 D.Sampson thrown to TENN18. TENN21 (10:15) #98 J.Ross punt 50 yards to the UTEP29. 3-7 4-7 5 plays, 18 yards, 01:36 UTEP drive starts at 10:05 (10:05) Timeout. 1-10 UTEP29 (10:00) No Huddle-Shotgun #4 J.Jackson rush middle for 2 yards loss to the UTEP27 (#8 K.Perry). 2-12 UTEP27 PENALTY TENN Offside (#31 C.Herring) 5 yards from UTEP27 to UTEP32. NO PLAY. 2-7 UTEP32 (09:16) No Huddle-Shotgun #9 S.Locklear pass complete short middle to #82 M.Vinson caught at UTEP35, for 3 yards to the UTEP35 (#39 J.Smith). UTEP35 (08:43) No Huddle-Shotgun #9 S.Locklear pass complete short left to #4 J.Jackson caught at UTEP30, for 6 yards to the P3 3-4 UTEP41 (#14 C.Charles), out of bounds, 1ST DOWN. 1-10 UTEP41 (08:20) No Huddle-Shotgun #4 J.Jackson rush right for 6 yards gain to the UTEP47 (#14 C.Charles), out of bounds. (07:44) No Huddle-Shotgun #4 J.Jackson rush middle for 1 yard loss to the UTEP46 (#53 D.Hobbs) UTEP47 2-4 3-5 UTEP46 (07:05) No Huddle-Shotgun #9 S.Locklear rush left for 8 yards gain to the TENN46, out of bounds at TENN46, 1ST DOWN. R4 (06:29) No Huddle-Shotgun #1 T.Goodman pass complete short left to #82 M.Vinson caught at TENN27, for 19 yards to the TENN27 (#14 C.Charles), out of bounds PENALTY UTEP Ineligible Downfield on Pass (#74 A.Henry) 5 yards from 1-10 TENN46 TENN46 to UTEP49. NO PLAY. 1-15 UTEP49 (06:13) No Huddle-Shotgun #4 J.Jackson rush middle for 2 yards gain to the TENN49 (#23 B.Carter). 2-13 TENN49 (05:40) No Huddle-Shotgun #9 S.Locklear pass complete short right to #4 J.Jackson caught at TENN49, for 0 yards to the TENN49. End Of Play. (04:55) Timeout by TEN. 3-13 TENN49 PENALTY TENN Offside (#55 O.Norman-Lott) 5 yards from TENN49 to TENN44. NO PLAY. 3-8 TENN44 (04:54) Shotgun #9 S.Locklear rush right for 1 yard loss to the TENN45 (#19 J.Josephs). TENN45 (03:57) #9 S.Locklear punt 39 yards to the TENN06. 4-9 9 plays, 26 yards, 06:08 Tennessee drive starts at 03:57 1-10 TENN06 (03:55) Shotgun #27 P.Lewis rush middle for 2 yards gain to the TENN08 (#33 K.Duhon). 2-8 TENN08 (03:38) No Huddle-Shotgun #8 N.Iamaleava pass incomplete deep left to #5 B.McCoy thrown to TENN50. TENN08 (03:33) No Huddle-Shotgun #8 N.Iamaleava sacked for loss of 5 yards to the TENN03 (#33 K.Duhon). 3-8 4-13 TENN03 (02:52) #98 J.Ross punt 41 yards to the TENN44 fair catch by #0 A.Nickelberry at TENN44. 3 plays, -3 yards, 01:11 UTEP drive starts at 02:46 1-10 TENN44 (02:45) No Huddle-Shotgun #9 S.Locklear rush left for 14 yards gain to the TENN30 (#6 J.McMurray), 1ST DOWN. R5 1-10 TENN30 (02:15) Shotgun #4 J.Jackson rush middle for 2 yards loss to the TENN32 (#21 O.Thomas). (01:36) Shotgun #9 S.Locklear pass incomplete deep left to #82 M.Vinson thrown to TENN05. 2-12 TENN32 3-12 TENN32 (01:33) No Huddle-Shotgun #9 S.Locklear pass incomplete short right to #1 T.Goodman thrown to TENN16 QB hurried by #90 D.Bailey. 4-12 TENN32 (01:21) #97 J.Bowman field goal attempt from 49 yards NO GOOD (H: #37 A.Tejada, LS: #39 J.Hancock), clock 01:22, End Of Play. 5 plays, 12 yards, 01:24

Tennessee drive starts at 01:22

1-10 TENN32 (01:20) Shotgun #8 N.Iamaleava rush middle for 4 yards loss to the TENN28 fumbled by #8 N.Iamaleava at TENN28





recovered by TENN #8 N.Iamaleava at TENN28 (#6 K.Chapman; #30 N.Dyman).

2-14 TENN28 (00:41) No Huddle-Shotgun #6 D.Sampson rush middle for 6 yards gain to the TENN34 (#4 D.Williams; #22 J.Allen).
3-8 TENN34 (00:09) No Huddle-Shotgun #8 N.Iamaleava pass complete short middle to #6 D.Sampson caught at TENN33, for 13 yards P2 to the TENN47 (#22 J.Allen; #50 T.Tafuna), 1ST DOWN.

(13:46) Timeout.

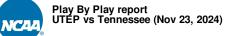
| | Time | | | | owns | | Conve | | | | |
|-----------|-------|-------|---|---|------|---|-------|-----|---------|----------|-----------|
| Summary | Score | Poss | R | Р | Х | Т | 3rd | 4td | Rushing | Passing | Penalties |
| UTEP | 0 | 09:22 | 3 | 2 | 0 | 5 | 2-5 | 0-0 | 10-40 | 4-9-1-36 | 1-5 |
| Tennessee | 0 | 05:38 | 0 | 2 | 0 | 2 | 1-4 | 0-0 | 7-10 | 3-7-0-27 | 2-10 |





| FIRST QUARTER | | | | | | | | | UTEP | | | | |
|-------------------------|----------|------|-------|-----|-------|-----|------|---------------------|--------|------|-------|------|---|
| core | | | | | | | | | 0 | | | | |
| IRST DOWNS | | | | | | | | | 5 | | | | |
| RUSHES-YARDS (NI | ET) | | | | | | | | 10-40 | | | | |
| ASSING YDS (NET |) | | | | | | | | 36 | | | | |
| Passes Cmp-Att-Int | | | | | | | | | 4-9-1 | | | | |
| TOTAL OFFENSE P | LAYS-YAF | RDS | | | | | | | 19-76 | | | | |
| - umble Returns-Yard | s | | | | | | | | 0-0 | | | | |
| Punt Returns-Yards | | | | | | | | | 0-0 | | | | |
| Kickoff Returns-Yards | S | | | | | | | | 0-0 | | | | |
| terception Returns- | Yards | | | | | | | | 0-0 | | | | |
| unts (Number-Avg) | | | | | | | | | 2-34.5 | | | | |
| imbles-Lost | | | | | | | | | 0-0 | | | | |
| enalties-Yards | | | | | | | | | 1-5 | | | | |
| ossession Time | | | | | | | | | 09:22 | | | | |
| hird-Down Conversio | ons | | | | | | | | 2 of 5 | | | | |
| ourth-Down Convers | sions | | | | | | | | 0 of 0 | | | | |
| ed-Zone Scores-Cha | ances | | | | | | | | 0-0 | | | | |
| | | UTE | P | | | | | | T | | SSEE | | |
| lushing | No. | Gain | Loss | Net | TD | Lg | Avg | Rushing | No. | Gain | Loss | Net | |
| yler Locklear | 4 | 34 | 1 | 33 | 0 | 14 | 8.2 | Dylan Sampson | 4 | 17 | 0 | 17 | |
| von Jackson | 6 | 12 | 5 | 7 | 0 | 6 | 1.2 | Peyton Lewis | 1 | 2 | 0 | 2 | |
| | | | | | | | | Nico Iamaleava | 2 | 0 | 9 | -9 | |
| assing | C-A-I | Y | ds T | D | Long | | Sack | Passing | C-A-I | Y | ds | TD | L |
| rey Goodman | 1-1-0 | 2 | 27 (| 0 | 27 | | 0 | Nico Iamaleava | 3-7-0 | 2 | 27 | 0 | |
| kyler Locklear | 3-8-1 | | 9 | 0 | 6 | | 0 | | | | | | |
| eceiving | TAR | No. | Yards | YA | ст | D | Long | Receiving | TAR | No. | Yards | s YA | (|
| evon Jackson | 2 | 2 | 6 | 11 | (| 0 | 6 | Dylan Sampson | 2 | 1 | 13 | 1 | 4 |
| kyler Locklear | 1 | 1 | 27 | 27 | 7 (| 0 | 27 | Dont'e Thornton Jr. | 1 | 1 | 12 | 6 | ; |
| larcus Vinson | 2 | 1 | 3 | 0 | (| 0 | 3 | Bru McCoy | 3 | 1 | 2 | 4 | |
| Kenny Odom | 2 | 0 | 0 | 0 | (| 0 | 0 | Squirrel White | 1 | 0 | 0 | C | |
| Punting | No. | Yds | Avg | Lon | g l | n20 | ТВ | Punting | No. | Yds | Avg | Lor | 1 |
| Skyler Locklear | 1 | 39 | 39.0 | 39 | | 1 | 0 | Jackson Ross | 3 | 143 | 47.7 | 52 | 2 |
| loe Bowman | 1 | 30 | 30.0 | 30 | | 0 | 0 | | | | | | |
| Punt Returns | No. | | Yards | Т | D | L | ong | Punt Returns | No. | | Yards | | 1 |
| Kick Returns | No. | | Yards | Т | D | L | ong | Kick Returns | No. | | Yards | | |
| ackles | UA-A | 4 | Total | S | Sacks | | TFL | Tackles | UA-A | 4 | Total | ę | |
| osiah Allen | 0-2 | | 2 | | 0.0 | | 0.0 | Christian Charles | 2-0 | | 2 | | |
| Kyran Duhon | 2-0 | | 2 | | 1.0 | | 1.0 | Jalen Smith | 2-0 | | 2 | | |
| Kavier Smith | 1-1 | | 2 | | 0.0 | | 0.0 | Arion Carter | 1-0 | | 1 | | |
| Dillion Williams | 0-1 | | 1 | | 0.0 | | 0.0 | Boo Carter | 1-0 | | 1 | | |
| Atr Time Scoring | Play | | | | | | | | | | | | |

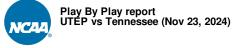




2nd Quarter

| 1-10 | TENN47 | (14:57) Shotgun #8 N.Iamaleava pass complete short left to #5 B.McCoy caught at TENN48, for 10 yards to the UTEP43 | P3 |
|--------------|-------------------------|--|----|
| 1-10 | UTEP43 | (#27 J.Content), out of bounds, 1ST DOWN. (14:43) No Huddle-Shotgun #6 D.Sampson rush middle for 3 yards gain to the UTEP40 (#4 D.Williams). | |
| | | (14:29) No Huddle-Shotgun #8 N.Iamaleava pass complete short middle to #87 M.Kitselman caught at UTEP34, for 10 | P4 |
| 1-10 | UTEP30 | yards to the UTEP30 (#4 D.Williams; #30 N.Dyman), 1ST DOWN. (14:03) No Huddle-Shotgun #8 N.Iamaleava pass complete short middle to #6 D.Sampson caught at UTEP25, for 12 yards | P5 |
| | | to the UTEP18 (#7 K.Johnson), 1ST DOWN. | |
| 1-10 | UTEP18 | (13:46) Timeout. (13:44) Shotgun #6 D.Sampson rush middle for 4 yards gain to the UTEP14 (#30 N.Dyman). | |
| 2-6 | UTEP14 | (13:26) No Huddle-Shotgun #6 D.Sampson rush middle for 14 yards gain to the UTEP00 TOUCHDOWN, clock 13:22, 1ST | R6 |
| | UTEP03 | DOWN. #90 M.Gilbert kick attempt good (H: #98 J.Ross, LS: #47 M.Salansky). | |
| | | UTEP 0, Tennessee 7. | |
| | | <i>9 plays, 68 yards, 03:00</i> (13:22) #94 J.Turbyville kickoff 65 yards to the UTEP00, Touchback. | |
| | | rts at 13:22 | |
| 1-10 | UTEP25 | (13:21) No Huddle-Shotgun #9 S.Locklear pass complete short left to #8 E.White caught at UTEP30, for 6 yards to the UTEP31 (#35 W.Brooks). | |
| 2-4 | UTEP31 | (12:51) No Huddle-Shotgun #9 S.Locklear pass complete short left to #8 E.White caught at UTEP29, for 3 yards to the UTEP34 (#8 K.Perry; #10 E.Simmons). | |
| 3-1 | UTEP34 | (12:13) Shotgun #6 K.Odom rush right for 4 yards gain to the UTEP38 (#23 B.Carter), 1ST DOWN. | R6 |
| | | (11:29) No Huddle-Shotgun #4 J.Jackson rush middle for 2 yards gain to the UTEP40 (#23 B.Carter). (10:55) No Huddle-Shotgun #4 J.Jackson rush left for 2 yards gain to the UTEP42 (#1 R.Gibson III), out of bounds. | |
| | | (10:12) Shotgun #9 S.Locklear pass complete short middle to #6 K.Odom caught at UTEP45, for 6 yards to the UTEP48 | P7 |
| 1-10 | UTEP48 | (#7 A.Carter), 1ST DOWN. (09:34) No Huddle-Shotgun #9 S.Locklear pass incomplete short left to #4 J.Jackson thrown to TENN40 QB hurried by #22 | |
| 2-10 | UTEP48 | J.Telander. (09:28) No Huddle-Shotgun #9 S.Locklear pass complete short middle to #1 T.Goodman caught at UTEP48, for 12 yards | |
| - | | loss to the UTEP36 fumbled by #1 T.Goodman at UTEP41 forced by #1 R.Gibson III recovered by TENN #90 D.Bailey at | |
| | | UTEP36, End Of Play. 8 plays, 11 yards, 04:06 | |
| | | ve starts at 09:16 | |
| 1-10 | UTEP36 | (09:14) Shotgun #8 N.Iamaleava pass complete short right to #10 M.Matthews caught at UTEP19, for 25 yards to the UTEP11 (#2 X.Smith; #11 O.Moore), 1ST DOWN. | P7 |
| | | (08:49) No Huddle-Shotgun #6 D.Sampson rush middle for 6 yards gain to the UTEP05 (#2 X.Smith; #33 K.Duhon). | |
| 2-4 | UTEP05 | (08:28) No Huddle-Shotgun #8 N.Iamaleava pass complete short right to #10 M.Matthews caught at UTEP00, for 5 yards to the UTEP00 TOUCHDOWN nullified by penalty, clock 08:24 PENALTY TENN Pass Interference (#19 H.Staes) 15 yards from UTEP05 to UTEP20. NO PLAY. | |
| | | (08:20) Shotgun #8 N.Iamaleava rush left for 11 yards gain to the UTEP09 (#19 L.Hullaby; #41 D.Hopkins). (07:39) No Huddle-Shotgun #8 N.Iamaleava pass complete short right to #3 S.White caught at UTEP10, for 9 yards to the | P8 |
| | | ÚTEP00 TOUCHDOWN, clock 07:33, 1ST DÓWN. | - |
| <u> </u> | UTEP03 | #90 M.Gilbert kick attempt good (H: #98 J.Ross, LS: #47 M.Salansky). UTEP 0, Tennessee 14. | |
| | | 4 plays, 36 yards, 01:43 | 4 |
| | | (07:33) Timeout. (07:33) #94 J.Turbyville kickoff 65 yards to the UTEP00, Touchback. | |
| | | rts at 07:33 | |
| 1-10 2-12 | UTEP25 UTEP23 | (07:31) No Huddle-Shotgun #6 K.Odom rush right for 2 yards loss to the UTEP23 (#2 A.Turrentine). (06:56) No Huddle-Shotgun #9 S.Locklear pass complete short left to #8 E.White caught at UTEP27, for 5 yards to the UTEP28 (#2 A.Turrentine; #7 A.Carter). | |
| 3-7 | UTEP28 | (06:22) No Huddle-Shotgun #9 S.Locklear pass incomplete short right to #1 T.Goodman thrown to UTEP35 broken up by #3 J.McCoy. | |
| 4-7 | UTEP28 | (06:16) #97 J.Bowman punt 17 yards to the UTEP45, out of bounds at UTEP45. 3 plays, 3 yards, 01:22 | |
| Tenn | essee dri | ve starts at 06:11 (06:12) Timeout. | |
| 1-10 | UTEP45 | (06:12) Timeout. (06:10) Shotgun #27 P.Lewis rush middle for 9 yards gain to the UTEP36 (#30 N.Dyman). | |
| 2-1 | | (05:38) No Huddle-Shotgun #8 N.Iamaleava pass complete short left to #5 B.McCoy caught at UTEP35, for 6 yards to the UTEP30 (#27 J.Content), out of bounds PENALTY TENN Pass Interference (#3 S.White) 15 yards from UTEP36 to TENN49, NO PLAY. | |
| | | (05:17) Shotgun #27 P.Lewis rush middle for 3 yards gain to the UTEP48 (#4 D.Williams; #41 D.Hopkins). | |
| | | (04:39) No Huddle-Shotgun #8 N.Iamaleava pass incomplete short middle to #27 P.Lewis thrown to UTEP45. | |
| 4-13 | | (04:32) #98 J.Ross punt 46 yards to the UTEP02. 3 plays, -3 yards, 01:50 | |
| | | rts at 04:21 | |
| | | (04:20) No Huddle-Shotgun #28 J.Dye rush middle for 3 yards gain to the UTEP05 (#1 R.Gibson III). (03:46) No Huddle-Shotgun #28 J.Dye rush left for 1 yard gain to the UTEP06 (#7 A.Carter). (03:00) Timeout by TEN. | |
| 3-6 | | (03:00) No Huddle-Shotgun #9 S.Locklear pass incomplete short left to #1 T.Goodman thrown to UTEP11. | |
| 4-6 | UTEP06 | (02:56) #97 J.Bowman punt 31 yards to the UTEP37 #23 B.Carter return 18 yards to the UTEP19 (#21 S.Shufelt; #10 H.Rapolla). | |
| #29 J | I.Ross inju | red on the play. | |
| Tenn | iessee dri ^s | <i>y</i> e starts at 02:40 <i>3 plays, 4 yards, 01:41</i> | |

POWERED BY **genius sports**



| | | (00:40) Timesut | |
|---------------|---------|--|-------|
| 1-10 | UTEP19 | (02:40) Timeout. (02:39) Shotgun #8 N.lamaleava pass complete short middle to #0 E.Davis caught at UTEP01, for 18 yards to the UTEP01 | P9 |
| 10 | | (#26 L.Russell), 1ST DOWN. | |
| I-G | UTEPUT | (02:19) No Huddle-Shotgun #8 N.Iamaleava pass complete short right to #0 E.Davis caught at UTEP00, for 1 yard to the UTEP00 TOUCHDOWN, clock 02:19. | |
| | UTEP03 | #90 M.Gilbert kick attempt good (H: #98 J.Ross, LS: #47 M.Salansky). | |
| <i>#79 \$</i> | | injured on the play. | |
| | | UTEP 0, Tennessee 21. | |
| | | 2 plays, 19 yards, 00:21 | |
| | | (02:19) #94 J.Turbyville kickoff 65 yards to the UTEP00, Touchback. | |
| - | | irts at 02:19 | |
| 1-10 | UTEP25 | (02:17) No Huddle-Shotgun #9 S.Locklear pass complete short left to #8 E.White caught at UTEP24, for 1 yard loss to the | |
| | | UTEP24 (#19 J.Josephs). (02:00) Timeout. | |
| 2 11 | LITED24 | (02.00) Timeout. (01:59) No Huddle-Shotgun #9 S.Locklear pass complete deep middle to #6 K.Odom caught at UTEP45, for 34 yards to | P8 |
| 2-11 | 011124 | the TENN42, out of bounds at TENN42, 1ST DOWN. | 10 |
| 1-10 | TENN42 | (01:47) No Huddle-Shotgun #9 S.Locklear rush left for 5 yards gain to the TENN37 (#8 K.Perry; #19 J.Josephs). | |
| | | injured on the play. | |
| | | (01:35) Timeout. | |
| 2-5 | TENN37 | (01:33) No Huddle-Shotgun #9 S.Locklear rush right for 3 yards gain to the TENN34, End Of Play. | |
| 3-2 | TENN34 | (01:07) No Huddle-Shotgun #9 S.Locklear sacked for loss of 6 yards to the TENN40 (#53 D.Hobbs, #97 J.Jenkins). | |
| | | (01:04) Timeout by TEN. | |
| | | (01:04) Timeout by TEP. | |
| 4-8 | TENN40 | (01:02) No Huddle-Shotgun #19 J.Pickles sacked for loss of 6 yards to the TENN46 (#27 J.Pearce Jr.), TURNOVER ON DOWNS. | |
| | | 6 plays, 29 yards, 01:18 | |
| - | | ve starts at 01:01 | |
| | | (00:59) Shotgun #6 D.Sampson rush middle for 7 yards gain to the UTEP47 (#2 X.Smith; #41 D.Hopkins). | |
| 2-3 | UTEP47 | (00:44) No Huddle-Shotgun #8 N.Iamaleava pass complete short middle to #19 H.Staes caught at UTEP36, for 18 yards to | P10 |
| | | the UTEP29 (#22 J.Allen), 1ST DOWN. | |
| | | (00:36) No Huddle-Shotgun #8 N.Iamaleava sacked for loss of 1 yard to the UTEP30 (#30 N.Dyman). | |
| | | (00:22) No Huddle #8 N.Iamaleava pass incomplete, Spike. (00:20) No Huddle-Shotgun #8 N.Iamaleava pass complete short middle to #19 H.Staes caught at UTEP20, for 12 yards to | D11 |
| 3-11 | UTEF30 | the UTEP18 (#26 L.Russell; #30 N.Dyman), 1ST DOWN. | FII |
| 1-10 | LITEP18 | (00:12) No Huddle-Shotgun #8 N.Iamaleava pass complete short left to #5 B.McCoy caught at UTEP00, for 18 yards to the | P12 |
| | 012110 | UTEP00 TOUCHDOWN, clock 00:08, 1ST DOWN. | • • = |
| | UTEP03 | #90 M.Gilbert kick attempt good (H: #98 J.Ross, LS: #47 M.Salansky). | |
| | | UTÉP 0, Tennessee 28. | |
| | | 6 plays, 54 yards, 00:53 | |
| | | (00:08) #94 J.Turbyville kickoff 65 yards to the UTEP00, Touchback. | |
| | | rts at 00:08 | |
| 1-10 | UTEP25 | (00:06) No Huddle-Shotgun #4 J.Jackson rush middle for 5 yards gain to the UTEP30 (#35 W.Brooks). | |

1-10 UTEP25 (00:06) No Huddle-Shotgun #4 J.Jackson rush middle for 5 yards gain to the UTEP30 (#35 W.Brooks). 1 plays, 5 yards, 00:08

| | | 1st Downs Conversions | | | | | | | | | |
|-----------|-------|-----------------------|---|---|---|----|-----|-----|---------|-------------|-----------|
| Summary | Score | Poss | R | Р | Х | Т | 3rd | 4td | Rushing | Passing | Penalties |
| UTEP | 0 | 08:35 | 1 | 2 | 0 | 3 | 2-5 | 0-1 | 11-11 | 7-10-0-41 | 0-0 |
| Tennessee | 28 | 06:25 | 1 | 9 | 0 | 10 | 2-3 | 0-0 | 9-56 | 10-12-0-133 | 2-30 |





| SECOND QUARTER | | | | | | | | UTEP | | | | TENN | 1 | |
|-----------------------|-----------|--------|-------------|----------|------------|----------------|-------------------------|--------|------|-------|-----|---------|------|------|
| Score | | | | | | | | 0 | | | | 28 | | |
| FIRST DOWNS | | | | | | | | 3 | | | | 10 | | |
| RUSHES-YARDS (NE | ET) | | | | | | | 11-11 | | | | 9-56 | | |
| PASSING YDS (NET) |) | | | | | | | 41 | | | | 133 | | |
| Passes Cmp-Att-Int | | | | | | | | 7-10-0 | | | | 10-12- | 0 | |
| TOTAL OFFENSE PL | AYS-YAR | DS | | | | | | 21-52 | | | | 21-18 | 9 | |
| Fumble Returns-Yards | 3 | | | | | | | 0-0 | | | | 0-0 | | |
| Punt Returns-Yards | | | | | | | | 0-0 | | | | 1-18 | | |
| Kickoff Returns-Yards | 5 | | | | | | | 0-0 | | | | 0-0 | | |
| Interception Returns- | /ards | | | | | | | 0-0 | | | | 0-0 | | |
| Punts (Number-Avg) | | | | | | | | 2-24.0 | | | | 1-46.0 | C | |
| Fumbles-Lost | | | | | | | | 1-1 | | | | 0-0 | | |
| Penalties-Yards | | | | | | | | 0-0 | | | | 2-30 | | |
| Possession Time | | | | | | | | 08:35 | | | | 06:25 | 5 | |
| Third-Down Conversio | ons | | | | | | | 2 of 5 | | | | 2 of 3 | 3 | |
| Fourth-Down Convers | ions | | | | | | | 0 of 1 | | | | 0 of (|) | |
| Red-Zone Scores-Cha | ances | | | | | | | 0-0 | | | | 3-3 | | |
| | | UT | EP | | | | | - | ENNE | SSEE | | | | |
| Rushing | No. | Gain | Loss | Net | TD L | g Avg | Rushing | No. | Gain | Loss | Net | TD | Lg | Av |
| Jevon Jackson | 3 | 9 | 0 | 9 | | 5 3.0 | Dylan Sampson | 5 | 34 | 0 | 34 | 1 | 14 | 6. |
| Joshua Dye | 2 | 4 | 0 | 4 | 0 3 | 3 2.0 | Peyton Lewis | 2 | 12 | 0 | 12 | 0 | 9 | 6. |
| Skyler Locklear | 3 | 8 | 6 | 2 | 0 ! | 5 0.7 | Nico Iamaleava | 2 | 11 | 1 | 10 | 0 | 11 | 5. |
| Kenny Odom | 2 | 4 | 2 | 2 | 0 4 | 4 1.0 | | | | | | | | |
| Passing | C-A-I | | Yds | TD | Long | Sack | Passing | C-/ | A-I | Yds | TD | Lon | g | Sack |
| Skyler Locklear | 7-10-0 |) | 41 | 0 | 34 | 1 | Nico Iamaleava | 10-1 | 1-0 | 133 | 3 | 25 | | 1 |
| JP Pickles | 0-0-0 | | 0 | 0 | 0 | 1 | TEAM | 0-1 | -0 | 0 | 0 | 0 | | 0 |
| Receiving | TAR | No. | Yards | YAC | ; TD | Long | Receiving | TAR | No. | Yards | YA | C S | TD | Long |
| Emari White | 4 | 4 | 13 | 7 | 0 | 6 | Holden Staes | 2 | 2 | 30 | 9 |) | 0 | 18 |
| Kenny Odom | 2 | 2 | 40 | 16 | 0 | 34 | Bru McCoy | 2 | 2 | 28 | 9 | | 1 | 18 |
| Trey Goodman | 3 | 1 | -12 | -12 | 0 | 0 | Ethan Davis | 2 | 2 | 19 | 0 | | 1 | 18 |
| Jevon Jackson | 1 | 0 | 0 | 0 | 0 | 0 | Mike Matthews | 1 | 1 | 25 | 8 | | 0 | 25 |
| Punting | No. | Yds | Avg | Long | | - | Punting | No. | Yds | Avg | Lon | | In20 | TE |
| Joe Bowman | 2 | 48 | 24.0 | 31 | 0 | | Jackson Ross | 1 | 46 | 46.0 | 46 | - | 1 | 0 |
| Punt Returns | ے No. | -0 | Yards | T | - | Long | Punt Returns | No. | 40 | Yards | | , TD | | ong |
| | NO. | | Taius | 16 | , | Long | Boo Carter | | | 18 | | 0 | | 18 |
| Kiek Deturne | Ne | | Varda | те | | Lana | | 1 | | | | | | |
| Kick Returns | No. | | Yards | | | Long | Kick Returns | No. | | Yards | | TD | L | ong |
| Tackles | UA-A | 1 | Total | | acks | TFL | Tackles | UA | | Total | | Sacks | | TFL |
| Nate Dyman | 3-2 | | 5 | | 1.0 | 1.0 | Arion Carter | 2- | | 3 | | 0.0 | | 0.0 |
| Dillion Williams | 1-2 | | 3 | |).0 | 0.0 | Rickey Gibson III | 3- | | 3 | | 0.0 | | 1.0 |
| Dorian Hopkins | 0-3 | | 3 | | 0.0 | 0.0 | Andre Turrentine | 1- | | 2 | | 0.0 | | 1.0 |
| Xavier Smith | 0-3 | | 3 | C | 0.0 | 0.0 | Boo Carter | 2- | 0 | 2 | | 0.0 | | 0.0 |
| Qtr Time Scoring | - | | | | | | | | | | | | | V-ł |
| 2nd 13:22 TENN - # | 6 D.Samps | son 14 | 4 yd rush (| #90 M.G | ilbert kio | ck), 9-68, 03: | 00 | | | | | | | 0-7 |
| 2nd 07:33 TENN - # | 3 S.White | 9 yd p | pass from | #8 N.Ian | naleava | (#90 M.Gilbe | rt kick), 4-36, 01:43 | | | | | | | 0-1 |
| 2nd 02:19 TENN - # | 0 E.Davis | 1 yd p | pass from | #8 N.Ian | naleava | (#90 M.Gilbe | rt kick), 2-19, 00:21 | | | | | | | 0-2 |
| | | . 10 . | d mana fra | | | - (HOO M OH | bert kick), 6-54, 00:53 | | | | | | | 0-28 |

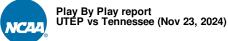




244 0

| 3rd Quarter | N N |
|---|-------------------|
| (14:59) #36 B.Flabiano kickoff 58 yards to the TENN07 #27 P.Lewis return 26 yards to the TENN33 (#22 J.Allen) Tennessee drive starts at 14:55 |). |
| 1-10 TENN33 (14:53) Shotgun #6 D.Sampson rush middle for 13 yards gain to the TENN46 (#26 L.Russell; #41 D.Hopkins), 15 1-10 TENN46 (14:26) No Huddle-Shotgun #8 N.Iamaleava rush right for 29 yards gain to the UTEP25 (#26 L.Russell), 1ST DO 1-10 UTEP25 (14:05) No Huddle-Shotgun #6 D.Sampson rush left for 13 yards gain to the UTEP12 (#90 A.Coker), 1ST DOWN 1-10 UTEP12 PENALTY UTEP Offside (#90 A.Coker) 5 yards from UTEP12 to UTEP07. NO PLAY. 1-5 UTEP07 (13:35) Shotgun #8 N.Iamaleava pass complete short middle to #5 B.McCoy caught at UTEP00, for 7 yards to the | WN. R14 N. R15 |
| TOUCHDOWN, clock 13:32, 1ST DOWN. | |
| UTEP03 #90 M.Gilbert kick attempt good (H: #98 J.Ross, LS: #47 M.Salansky). UTEP 0, Tennessee 35. | |
| 4 plays, 67 yards, 01:23 | |
| (13:32) #94 J.Turbyville kickoff 65 yards to the UTEP00, Touchback. | |
| UTEP drive starts at 13:32 | |
| 1-10 UTEP25 (13:30) No Huddle-Shotgun #4 J.Jackson rush left for 2 yards loss to the UTEP23 (#20 B.Eason). 2-12 UTEP23 (12:56) No Huddle-Shotgun #9 S.Locklear pass incomplete short right to #8 E.White thrown to UTEP28 QB hurring. B.Eason. | ed by #20 |
| 3-12 UTEP23 (12:50) No Huddle-Shotgun #9 S.Locklear rush middle for 2 yards gain to the UTEP25 (#27 J.Pearce Jr.). 4-10 UTEP25 (12:04) #29 A.Jacklin punt 32 yards to the TENN43 #23 B.Carter return 5 yards to the TENN43 fumbled by #23 E TENN43 recovered by TENN #23 B.Carter at TENN48, End Of Play. | B.Carter at |
| 3 plays, 0 yards, 01:34 | |
| Tennessee drive starts at 11:58 (11:58) Timeout. | |
| 1-10 TENN48 (11:56) Shotgun #8 N.lamaleava rush middle for 7 yards gain to the UTEP45, End Of Play. 2-3 UTEP45 (11:36) No Huddle-Shotgun #6 D.Sampson rush left for 36 yards gain to the UTEP09 (#26 L.Russell; #33 K.Duho PENALTY TENN Holding (#19 H.Staes) 10 yards from UTEP45 to TENN45. NO PLAY. 2-13 TENN45 (11:00) Shotgun #8 N.lamaleava pass complete short right to #3 S.White caught at TENN43, for 6 yards to the U | |
| (#6 K.Chapman). 3-7 UTEP49 (10:26) No Huddle-Shotgun #8 N.Iamaleava sacked for loss of 1 yard to the UTEP50 (#0 M.Westmoreland). 4-8 UTEP50 (09:43) #98 J.Ross punt 47 yards to the UTEP03 PENALTY UTEP Running Into The Kicker declined. | |
| 3 plays, 2 yards, 02:20 UTEP drive starts at 09:38 | |
| 1-10 UTEP04 (09:37) No Huddle-Shotgun #19 J.Pickles pass complete short right to #6 K.Odom caught at UTEP01, for 2 yards the UTEP02 (#39 J.Smith; #8 K.Perry) PENALTY UTEP Illegal Motion declined. | |
| 2-12 UTEP02 (09:07) No Huddle-Shotgun #19 J.Pickles pass complete short left to #6 K.Odom caught at UTEP07, for 7 yards UTEP09, End Of Play. | to the |
| 3-5 UTEP09 (08:31) No Huddle-Shotgun #19 J.Pickles pass incomplete short middle to #8 E.White thrown to UTEP10. 4-5 UTEP09 (08:30) #29 A.Jacklin punt 36 yards to the UTEP45 #23 B.Carter return 38 yards to the UTEP07 (#10 H.Rapolla) bounds PENALTY UTEP Illegal Substitution declined UTEP Illegal Formation 4 yards from UTEP07 to UTEP03. | , out of |
| <i>3 plays, 5 yards, 01:25</i> Tennessee drive starts at 08:13 1-G UTEP03 (08:10) Shotgun #27 P.Lewis rush middle for 3 yards gain to the UTEP00 TOUCHDOWN, clock 08:09. | |
| UTEP03 #90 M.Gilbert kick attempt good (H: #98 J.Ross, LS: #48 B.Brady). UTEP 0, Tennessee 42. | |
| 1 plays. 3 yards. 00:04 | |
| (08:09) Timeout. | |
| (08:09) #94 J.Turbyville kickoff 65 yards to the UTEP00, Touchback. UTEP drive starts at 08:09 | |
| 1-10 UTEP25 (08:08) No Huddle-Shotgun #28 J.Dye rush middle for 9 yards gain to the UTEP34 (#22 J.Telander). | |
| 2-1 UTEP34 (07:53) No Huddle-Shotgun #19 J.Pickles pass complete short left to #1 T.Goodman caught at UTEP44, for 11 y the UTEP45 (#23 B.Carter), 1ST DOWN. 1-10 UTEP45 (07:33) No Huddle-Shotgun #19 J.Pickles pass incomplete short middle to #6 K.Odom thrown to UTEP45. | vards to P9 |
| 2-10 UTEP45 PENALTY UTEP Illegal Snap (#50 B.Smith) 5 yards from UTEP45 to UTEP40. NO PLAY. | |
| 2-15 UTEP40 (07:31) No Huddle-Shotgun #19 J.Pickles pass complete short left to #8 E.White caught at UTEP44, for 5 yards t UTEP45 (#1 R.Gibson III), out of bounds. | to the |
| 3-10 UTEP45 (06:57) No Huddle-Shotgun #19 J.Pickles pass complete short left to #1 T.Goodman caught at TENN39, for 19 y the TENN36, out of bounds at TENN36, 1ST DOWN. | vards to P10 |
| 1-10 TENN36 (06:28) No Huddle-Shotgun #28 J.Dye rush right for 1 yard gain to the TENN35 (#23 B.Carter). #20 B.Eason injured on the play. | |
| (06:06) Timeout. 2-9 TENN35 (05:43) No Huddle-Shotgun #19 J.Pickles pass incomplete short right thrown to TENN40 QB hurried by #27 J.Pe | arce Jr |
| 3-9 TENN35 (05:38) No Huddle-Shotgun #19 J.Pickles rush left for 12 yards gain to the TENN23 (#9 J.Thomas), 1ST DOWN. 1-10 TENN23 (05:13) No Huddle-Shotgun #6 K.Odom rush right for 2 yards loss to the TENN25 (#39 J.Smith). | . R11 |
| 2-12 TENN25 (04:35) No Huddle-Shotgun #19 J.Pickles pass complete short left to #6 K.Odom caught at TENN28, for 1 yard lo TENN26 (#23 B.Carter; #27 J.Pearce Jr.). | บรร เป เทย |
| 3-13 TENN26 (03:53) No Huddle-Shotgun #19 J.Pickles sacked for loss of 9 yards to the TENN35 (#27 J.Pearce Jr.). 4-22 TENN35 (03:01) #36 B.Flabiano field goal attempt from 52 yards NO GOOD (H: #37 A.Tejada, LS: #39 J.Hancock), clock 12 plays, 40 yards, 05:08 | 03:01. |
| Tennessee drive starts at 03:01 | |
| 1-10 TENN35 (02:59) No Huddle-Shotgun #8 N.Iamaleava pass incomplete short right to #1 D.Thornton Jr. thrown to TENN41 2-10 TENN35 (02:56) No Huddle-Shotgun #27 P.Lewis rush middle for 14 yards gain to the TENN49 (#2 X.Smith; #19 L.Hullab DOWN. | |
| 1-10 TENN49 (02:40) No Huddle-Shotgun #8 N.Iamaleava pass complete short right to #1 D.Thornton Jr. caught at UTEP45, for yards to the UTEP39 (#9 J.Shelton; #19 L.Hullaby), 1ST DOWN. | |
| 1-10 UTEP39 (02:14) No Huddle-Shotgun #8 N.Iamaleava pass complete short right to #87 M.Kitselman caught at UTEP24, fo | r ∠4 yards P19 |
| DOWERED BY CONTENTS | |

POWERED BY genius sports



| 1-10 2-1 | UTEP06 | (01:34) No Huddle-Shotgun # DOWN. | rush middle for 9 yard 27 P.Lewis rush midd | ds gain to the UTEP06 (#19 L.Hullaby; #36 E.Taylor). lle for 6 yards gain to the UTEP00 TOUCHDOWN, clock 01:30, 1ST | R20 |
|-------------|-------------|--------------------------------------|--|--|-----|
| | UTEP03 | #90 M.Gilbert kick attempt go | <u>ood (H: #98 J.Ross, LS</u> | S: #48 B.Brady). | |
| | | | UTEP 0 | 0, Tennessee 49. | |
| | | | 6 plavs | s. 65 vards. 01:31 | |
| | | (01:30) #94 J.Turbyville kicko | | | |
| UTEF | P drive sta | rts at 01:30 | | | |
| 1-10 | UTEP25 | (01:30) No Huddle-Shotaun # | 19 J.Pickles pass com | nplete short left to #6 K.Odom caught at UTEP24, for 1 yard to the | |
| | 0.1.10 | UTEP26 (#6 J.McMurray; #19 | | | |
| 2-9 | UTEP26 | | | dle for 2 yards gain to the UTEP28 (#10 E.Simmons; #53 D.Hobbs). | |
| 3-7 | UTEP28 | | | nplete short right to #6 K.Odom caught at UTEP31, for 7 yards to the | P12 |
| 07 | 012120 | UTEP35 (#14 C.Charles), 1S | | | 112 |
| | | | | | |
| | | Time | 1st Downs | Conversions | |

| | | Time | | 1st D | owns | | Conve | ersions | | | |
|-----------|-------|-------|---|-------|------|---|-------|---------|---------|-----------|-----------|
| Summary | Score | Poss | R | Р | Х | Т | 3rd | 4td | Rushing | Passing | Penalties |
| UTEP | 0 | 09:37 | 1 | 3 | 0 | 4 | 3-6 | 0-0 | 8-13 | 8-12-0-47 | 3-14 |
| Tennessee | 21 | 05:23 | 5 | 3 | 0 | 8 | 0-1 | 0-0 | 9-93 | 4-5-0-49 | 1-10 |





| THIRD QUARTER | | | | | | | | UTEP | | | | TENN | 1 | |
|-----------------------|-----------|----------|-----------|-----------|------------|--------------|------------------------|--------|------|-------|-----|--------|------|------|
| Score | | | | | | | | 0 | | | | 21 | | |
| FIRST DOWNS | | | | | | | | 4 | | | | 8 | | |
| RUSHES-YARDS (N | ET) | | | | | | | 8-13 | | | | 9-93 | | |
| PASSING YDS (NET | Г) | | | | | | | 47 | | | | 49 | | |
| Passes Cmp-Att-Int | | | | | | | | 8-12-0 | | | | 4-5-0 |) | |
| TOTAL OFFENSE P | LAYS-YA | RDS | | | | | | 20-60 | | | | 14-14 | 2 | |
| Fumble Returns-Yard | ls | | | | | | | 0-0 | | | | 0-0 | | |
| Punt Returns-Yards | | | | | | | | 0-0 | | | | 2-43 | | |
| Kickoff Returns-Yard | S | | | | | | | 0-0 | | | | 1-26 | | |
| Interception Returns- | Yards | | | | | | | 0-0 | | | | 0-0 | | |
| Punts (Number-Avg) | | | | | | | | 2-34.0 | | | | 1-47.0 | D | |
| Fumbles-Lost | | | | | | | | 0-0 | | | | 1-0 | | |
| Penalties-Yards | | | | | | | | 3-14 | | | | 1-10 | | |
| Possession Time | | | | | | | | 09:37 | | | | 05:23 | 3 | |
| Third-Down Conversi | ons | | | | | | | 3 of 6 | | | | 0 of 1 | | |
| Fourth-Down Convers | sions | | | | | | | 0 of 0 | | | | 0 of 0 |) | |
| Red-Zone Scores-Ch | ances | | | | | | | 0-0 | | | | 3-3 | | |
| | | UT | | | | | | - | ENNE | | | | | |
| Rushing | No. | Gain | Loss | | ГD Lg | | Rushing | No. | Gain | Loss | Net | TD | Lg | Av |
| Joshua Dye | 2 | 10 | 0 | | 0 9 | 5.0 | Nico Iamaleava | 3 | 36 | 1 | 35 | 0 | 29 | 11 |
| JP Pickles | 2 | 12 | 9 | - | 0 12 | | Peyton Lewis | 4 | 32 | 0 | 32 | 2 | 14 | 8. |
| Skyler Locklear | 1 | 2 | 0 | | 0 2 | 2.0 | Dylan Sampson | 2 | 26 | 0 | 26 | 0 | 13 | 13 |
| Jevon Jackson | 2 | 2 | 2 | - | 0 2 | 0.0 | - | | | | _ | | | |
| Passing | C-A | | | | .ong | Sack | Passing | C-A- | | | D | Long | I | Sack |
| JP Pickles | 8-11 | - | 47 | 0 | 19 | 1 | Nico Iamaleava | 4-5-0 |) | 49 | 1 | 24 | | 1 |
| Skyler Locklear | 0-1- | 0 | 0 | 0 | 0 | 0 | | | | | | | | |
| Receiving | TAR | No. | Yards | YAC | TD | Long | Receiving | TAR | No. | Yards | Y/ | - | TD | Lon |
| Kenny Odom | 6 | 5 | 12 | 11 | 0 | 7 | Miles Kitselman | 1 | 1 | 24 | 9 |) | 0 | 24 |
| Trey Goodman | 2 | 2 | 30 | 4 | 0 | 19 | Dont'e Thornton Jr. | r. 21 | | 12 | 6 | 6 | 0 | 12 |
| Emari White | 3 | 1 | 5 | 1 | 0 | 5 | Bru McCoy | 1 | 1 | 7 | C |) | 1 | 7 |
| | | | | | | | Squirrel White | 1 | 1 | 6 | 8 | 3 | 0 | 6 |
| Punting | No. | Yds | Avg | Long | In20 | ТВ | Punting | No. | Yds | Avg | Lor | ng | In20 | TI |
| Adam Jacklin | 2 | 68 | 34.0 | 36 | 0 | 0 | Jackson Ross | 1 | 47 | 47.0 | 47 | , | 1 | 0 |
| Punt Returns | No. | | Yards | TD | I | Long | Punt Returns | No. | | Yards | | TD | L | ong |
| | | | | | | | Boo Carter | 2 | | 43 | | 0 | | 38 |
| Kick Returns | No. | | Yards | TD | I | Long | Kick Returns | No. | | Yards | • | TD | L | ong |
| | | | | | | | Peyton Lewis | 1 | | 26 | | 0 | | 26 |
| Tackles | UA- | Α | Total | Sa | cks | TFL | Tackles | UA- | A | Total | ; | Sacks | | TFL |
| Landon Hullaby | 0-3 | 3 | 3 | 0 | .0 | 0.0 | Boo Carter | 2-* | 1 | 3 | | 0.0 | | 0.5 |
| Lantz Russell | 2-1 | | 3 | 0 | .0 | 0.0 | James Pearce Jr. | 2-1 | 1 | 3 | | 1.0 | | 1.5 |
| Ashton Coker | 1-(|) | 1 | 0 | .0 | 0.0 | Jalen Smith | 1-1 | 1 | 2 | | 0.0 | | 1.5 |
| Dorian Hopkins | 0-1 | | 1 | 0 | .0 | 0.0 | Bryson Eason | 1-(|) | 1 | | 0.0 | | 1.0 |
| Qtr Time Scoring | Play | | | | | | | | | | | | | V- |
| - | - | oy 7 yo | pass from | n #8 N.Ia | maleava | (#90 M.Gilbe | ert kick), 4-67, 01:23 | | | | | | | 0- |
| · · · · · · · · | | | • | | | • | - ,, - , | | | | | | | |
| 3rd 08:09 TENN - | #27 P.Lew | ris 3 vd | rush (#90 | M.Gilber | t kick). 1 | -3, 00:04 | | | | | | | | 0-1 |





| 1-10 | LITEP35 | 4th Quarter (14:59) No Huddle-Shotgun #4 J.Jackson rush middle for 5 yards gain to the UTEP40 (#14 C.Charles; #97 J.Jenkins). | |
|------|------------------|--|-------------|
| 2-5 | UTEP40 | (14:42) No Huddle-Shotgun #19 J.Pickles pass incomplete short right to #6 K.Odom thrown to UTEP40 QB hurried by #19 J.Josephs. | |
| 3-5 | UTEP40 | (14:38) No Huddle-Shotgun #4 J.Jackson rush right for 4 yards gain to the UTEP44 (#14 C.Charles). The previous play is under automatic review - "Runner was down by contact". PLAY OVERTURNED. (Original Play: (14:38) No Huddle-Shotgun | |
| 4-1 | UTEP44 | #4 J.Jackson rush right for 5 yards gain to the UTEP45 (#14 C.Charles), 1ST DOWN). (13:45) Shotgun #19 J.Pickles rush right for 0 yards to the UTEP44 (#19 J.Josephs; #39 J.Smith), TURNOVER ON | |
| | | DOWNS. 7 plays, 19 yards, 02:49 | |
| Teni | nessee dri | ive starts at 13:41 | |
| | | (13:39) Shotgun #13 G.Moore pass incomplete short left to #10 M.Matthews thrown to UTEP32. | |
| | | (13:31) No Huddle-Shotgun #23 C.Seldon rush left for 9 yards gain to the UTEP35 (#17 J.Jones). (13:15) No Huddle-Shotgun #23 C.Seldon rush middle for 3 yards gain to the UTEP32 (#7 K.Johnson; #92 Q.Warren), 1ST DOWN. | R21 |
| | | (12:36) Shotgun #23 C.Seldon rush right for 7 yards gain to the UTEP25 (#4 D.Williams; #11 O.Moore). | Doo |
| | | (11:19) Shotgun #13 G.Moore pass incomplete short left to #11 C.Nimrod thrown to UTEP00 QB hurried by #33 K.Duhon | R22 |
| | | PENALTY TENN Ineligible Downfield on Pass offsetting UTEP Roughing The Passer offsetting. NO PLAY. The previous play is under automatic review - "Targeting". PLAY STANDS. | |
| | | (11:03) Shotgun #23 C.Seldon rush middle for 1 yard gain to the UTEP16 (#6 K.Chapman). (10:30) No Huddle-Shotgun #23 C.Seldon rush right for 6 yards gain to the UTEP10 (#5 T.Dunson; #7 K.Johnson). | |
| 0.0 | | (11:13) Timeout. (20:43) Shataya #22 C Saldan wash middle far 5 yarda gain to the UTED25 (#4 D Williams, #2 K Channen), 1ST DOWN | D 00 |
| | UTEP05 | (09:43) Shotgun #23 C.Seldon rush middle for 5 yards gain to the UTEP05 (#4 D.Williams; #6 K.Chapman), 1ST DOWN. (09:06) Shotgun #13 G.Moore pass incomplete short right to #10 M.Matthews thrown to UTEP00 broken up by #22 J.Allen. (09:03) No Huddle-Shotgun #23 C.Seldon rush middle for 2 yards gain to the UTEP03 (#33 K.Duhon). | R23 |
| | | (08:28) No Huddle-Shotgun #23 C.Seldon rush middle for 3 yards gain to the UTEP00 TOUCHDOWN, clock 08:24. | |
| | UTEP03 | #90 M.Gilbert kick attempt good (H: #98 J.Ross, LS: #48 B.Brady). | |
| | | UTEP 0, Tennessee 56. 11 plays, 44 yards, 05:17 | |
| | | (08:24) Timeout. | |
| UTE | D drive et | (08:24) #94 J.Turbyville kickoff 65 yards to the UTEP00, Touchback. | |
| | | arts at 08:24 (08:23) No Huddle-Shotgun #19 J.Pickles pass complete short right to #6 K.Odom caught at UTEP24, for 18 yards to the | P13 |
| | | UTEP43 (#33 B.Bolton), out of bounds, 1ST DOWN. | |
| | | (07:49) No Huddle-Shotgun #19 J.Pickles pass incomplete deep right to #6 K.Odom thrown to TENN20. | |
| | | (07:42) No Huddle-Shotgun #19 J.Pickles rush left for 2 yards gain to the UTEP45 (#31 C.Herring; #52 E.Purcell). (07:00) No Huddle-Shotgun #19 J.Pickles rush middle for 1 yard gain to the UTEP46 (#31 C.Herring). | |
| 4-7 | UTEP46 | PENALTY TENN Offside (#31 C.Herring) 5 yards from UTEP46 to TENN49. NO PLAY. | |
| 4-2 | TENN49 | | R14 |
| | | (05:12) No Huddle-Shotgun #28 J.Dye rush left for 2 yards gain to the TENN39 (#18 T.Weathersby; #33 B.Bolton). (04:36) No Huddle-Shotgun #1 T.Goodman pass intercepted by #12 J.Slaughter at TENN06, End Of Play. | |
| | | 7 plays, 36 yards, 03:54 | |
| Teni | nessee dri | ve starts at 04:30 | |
| 1-10 | TENN06 | (04:30) Timeout. (04:24) Shotgun #21 N.Shuler pass complete short left to #14 B.Staley caught at TENN05, for 10 yards to the TENN16 (#26 L.Russell), out of bounds, 1ST DOWN. | P24 |
| 1-10 | TENN16 | (03:53) No Huddle-Shotgun #20 K.Keith rush middle for 8 yards gain to the TENN24 (#2 X.Smith; #17 J.Jones). | |
| 2-2 | TENN24 | (03:27) No Huddle-Shotgun #20 K.Keith rush middle for 7 yards gain to the TENN31 (#17 J.Jones; #41 D.Hopkins), 1ST DOWN. | R25 |
| 1-10 | TENN31 | (02:49) No Huddle-Shotgun #21 N.Shuler pass incomplete short right to #14 B.Staley thrown to TENN37 broken up by #19 L.Hullaby. | |
| | TENN31 UTEP46 | (02:45) No Huddle-Shotgun #20 K.Keith rush right for 23 yards gain to the UTEP46 (#22 J.Allen), 1ST DOWN. (02:23) No Huddle-Shotgun #21 N.Shuler pass incomplete short right to #14 B.Staley thrown to UTEP47 broken up by #26 | R26 |
| 2-10 | UTEP46 | L.Russell. (02:19) No Huddle-Shotgun #20 K.Keith rush middle for 1 yard gain to the UTEP45 (#38 V.Diaz; #40 C.Bibler). | |
| 3-9 | UTEP45 | (01:58) Shotgun #21 N.Shuler rush right for 1 yard loss to the UTEP46 (#38 V.Diaz). (01:11) #98 J.Ross punt 45 yards to the UTEP01. | |
| | | 8 plays, 48 yards, 03:28 | |
| | | arts at 01:02 (00:59) No Huddle-Shotgun #19 J.Pickles pass complete short left to #23 W.Davis Jr. caught at UTEP05, for 5 yards to the | |
| | | UTEP06 (#15 E.Farooq), out of bounds PENALTY UTEP Ineligible Downfield on Pass (#87 M.Collins). NO PLAY. | |
| - | UTEP01 | | |
| 2-10 | UTEP01 | (00:06) No Huddle-Shotgun #19 J.Pickles pass complete short left to #23 W.Davis Jr. caught at UTEP01, for 7 yards to the UTEP08 (#15 E.Farooq). | |
| | | (00:02) Timeout by TEN. | |
| 3-3 | | | X15 |
| 1-10 | UTEP13 | (00:00) No Huddle-Shotgun #19 J.Pickles sacked for loss of 5 yards to the UTEP08 (#54 J.Burns, #95 C.Gentle). 3 plays, 7 yards, 01:02 | |
| | | Time 1st Downs Conversions | |

| | | Time | | 1st D | owns | | Conve | ersions | | | |
|-----------|-------|-------|---|-------|------|---|-------|---------|---------|----------|-----------|
| Summary | Score | Poss | R | Р | Х | Т | 3rd | 4td | Rushing | Passing | Penalties |
| UTEP | 0 | 06:15 | 1 | 1 | 1 | 3 | 0-2 | 1-2 | 9-17 | 2-5-1-25 | 1-0 |
| Tennessee | 7 | 08:45 | 5 | 1 | 0 | 6 | 3-4 | 0-0 | 14-82 | 1-5-0-10 | 2-10 |





Date: Nov 23, 2024 Site: Knoxville, Tennessee Stadium: Neyland Stadium Attendance: 101915





| FOURTH QUARTER | | | | | | | | | UTEP | | | | TEN | N | |
|------------------------|---------|------|-------|-------------------|-------|------|------|----------------|--------|------|-------|-----|--------|------|------|
| Score | | | | | | | | | 0 | | | | 7 | | |
| FIRST DOWNS | | | | | | | | | 3 | | | | 6 | | |
| RUSHES-YARDS (NE | T) | | | | | | | | 9-17 | | | | 14-82 | 2 | |
| PASSING YDS (NET) | | | | | | | | | 25 | | | | 10 | | |
| Passes Cmp-Att-Int | | | | | | | | | 2-5-1 | | | | 1-5-0 |) | |
| TOTAL OFFENSE PL | AYS-YAR | DS | | | | | | | 14-42 | | | | 19-92 | 2 | |
| Fumble Returns-Yards | ; | | | | | | | | 0-0 | | | | 0-0 | | |
| Punt Returns-Yards | | | | | | | | | 0-0 | | | | 0-0 | | |
| Kickoff Returns-Yards | | | | | | | | | 0-0 | | | | 0-0 | | |
| Interception Returns-Y | ards | | | | | | | | 0-0 | | | | 1-0 | | |
| Punts (Number-Avg) | | | | | | | | | 0-0.0 | | | | 1-45. | 0 | |
| Fumbles-Lost | | | | | | | | | 1-0 | | | | 0-0 | | |
| Penalties-Yards | | | | | | | | | 1-0 | | | | 2-10 |) | |
| Possession Time | | | | | | | | | 06:15 | | | | 08:4 | 5 | |
| Third-Down Conversion | ns | | | | | | | | 0 of 2 | | | | 3 of 4 | 4 | |
| Fourth-Down Conversi | ons | | | | | | | | 1 of 2 | | | | 0 of (| 0 | |
| Red-Zone Scores-Cha | nces | | | | | | | | 0-0 | | | | 1-1 | | |
| | | UTE | Р | | | | | | Т | ENNE | SSEE | | | | |
| Rushing | No. | Gain | Loss | Net | TD | Lg | Avg | Rushing | No. | Gain | Loss | Net | TD | Lg | Avg |
| Jevon Jackson | 2 | 9 | 0 | 9 | 0 | 5 | 4.5 | Cameron Seldon | 9 | 44 | 0 | 44 | 1 | 9 | 4.9 |
| JP Pickles | 5 | 11 | 5 | 6 | 0 | 8 | 1.2 | Khalifa Keith | 4 | 39 | 0 | 39 | 0 | 23 | 9.8 |
| Joshua Dye | 1 | 2 | 0 | 2 | 0 | 2 | 2.0 | Navy Shuler | 1 | 0 | 1 | -1 | 0 | 0 | -1.0 |
| Marquez Taylor | 1 | 0 | 0 | 0 | 0 | 0 | 0.0 | - | | | | | | | |
| Passing | C-A-I | Y | ds T | TD | Long | I | Sack | Passing | C-A-I | Y | ′ds T | D | Long | 3 | Sack |
| JP Pickles | 2-4-0 | 2 | 25 | 0 | 18 | | 1 | Navy Shuler | 1-3-0 | | 10 | 0 | 10 | | 0 |
| Trey Goodman | 0-1-1 | (| 0 | 0 | 0 | | 0 | Gaston Moore | 0-2-0 | | 0 | 0 | 0 | | 0 |
| Receiving | TAR | No. | Yards | s YA | C . | TD | Long | Receiving | TAR | No. | Yards | Y | AC | TD | Long |
| Kenny Odom | 4 | 1 | 18 | 19 | 9 | 0 | 18 | Braylon Staley | 3 | 1 | 10 | 1 | 1 | 0 | 10 |
| Wondame Davis Jr. | 1 | 1 | 7 | 7 | , | 0 | 7 | Mike Matthews | 2 | 0 | 0 | (| C | 0 | 0 |
| Punting | No. | Yds | Avg | Lor | ıg | In20 | тв | Punting | No. | Yds | Avg | Loi | ng | In20 | тв |
| | | | | | - | | | Jackson Ross | 1 | 45 | 45.0 | 45 | 5 | 1 | 0 |
| Punt Returns | No. | | Yards | - | ΓD | L | ong | Punt Returns | No. | | Yards | | TD | L | ong |
| Kick Returns | No. | | Yards | - | ΓD | L | ong | Kick Returns | No. | | Yards | | TD | L | ong |
| Tackles | UA-A | | Total | (| Sacks | | TFL | Tackles | UA-/ | 4 | Total | : | Sacks | | TFL |
| Jaylin Jones | 1-2 | | 3 | | 0.0 | | 0.0 | Ben Bolton | 1-1 | | 2 | | 0.0 | | 0.0 |
| Dillion Williams | 0-2 | | 2 | | 0.0 | | 0.0 | Caleb Herring | 1-1 | | 2 | 0.0 | | | 0.0 |
| Dimon Vinnamo | | | 0.0 | Christian Charles | 1-1 | | | 0.0 | | | | | | | |
| Dorian Hopkins | 0-2 | | - | | 0.0 | | | | | | | | 0.0 | | |
| | 0-2 | | 2 | | 0.0 | | 0.0 | Edrees Farooq | 2-0 | | 2 | | 0.0 | | 0.0 |

