

Inside the Pressbox



THE PERFECT COMPLEMENT TO PHIL STEELE'S COLLEGE FOOTBALL PREVIEW!

Phil Steele Plus

Inside the Pressbox

Welcome to the inaugural issue of Inside the Pressbox. Inside the Pressbox will be posted each Wednesday after 1:00 pm ET. With this being our first edition, we will continue to improve the look and usability week by week. One example, which we will have next week, is the ability to click on each game individually or download the entire booklet form. If you'd like to see the progress we're making, check out PhilSteele.com on Friday (no information will change, however, the layout may). Thank you for your patience and feel free to email

feedback@phil	steele.com with comments and	suggestions.	3		and to tay or		Tap o	n any game to jum	p directly to that page
Official	Thursday, August 2		Satu	ırday, August 31	st (cont'd)	S	ıal		31st (cont'd)
Rotation #	All times & TV stations are ET & subject to char	nge	Rotation #	All times & TV stations are ET & subjec	t to change			All times & TV stations are ET &	& subject to change
133	NORTH CAROLINA	E0.DN	163	FIU		197		IDAHO	
104	6:00 p.m.	ESPN	404	12:30 p.m.		198		7:00 p.m.	COT DET
134	SOUTH CAROLINA		164	MARYLAND		/ \ 100		NORTH TEXAS - B	ESTRET
135	UNLV 7:00 p.m. E	3IG 10	165	NORTHERN ILLINOIS		199	9	PENN STATE	C. of All
136	MINNESOTA		166	2:00 p.m. IOWA - BEST BET		200		3:30 p.m. East Ruthe SYRACUSE	ertora, NJ
137	TULSA		167	TEMPLE		200		WYOMING	
137	7:00 p.m.		107	3:30 p.m.	NBC	201		8:00 p.m.	BIG 10
138	BOWLING GREEN		168	NOTRE DAME	NDC	202		NEBRASKA	BIG 10
139	AKRON		169	BYU		203		UTSA	
100	7:00 p.m.		100	3:30 p.m.	espnU	200		8:00 p.m.	
140	UCF		170	VIRGINIA	0000	204	1	NEW MEXICO	
141	UTAH STATE		171	ALABAMA		205		GEORGIA	
	8:00 p.m.			5:30 p.m. Atlanta, GA	ESPN			8:00 p.m.	ABC
142	UTAĤ		172	VIRGINIA TECH		206	3	CLEMSON	
143	MISSISSIPPI		173	UAB		207	7	LSU - BEST BE1	
		ESPN		7:00 p.m.				9:00 p.m. Arlington, T	TX ESPN
144	VANDERBILT		174	TROŸ		208		TCU'	
145	RUTGERS		175	PURDUE		209		BOISE STATE	
146	10:00 p.m. FRESNO STATE		170	7:00 p.m.		010	,	10:00 p.m.	
	USC		176	CINCINNATI		210		WASHINGTON	
147		CBSC	177	KENTUCKY		211		NEVADA	
148	HAWAII	CDSC	178	7:00 p.m. Nashville, TN WKU		212)	10:00 p.m. UCLA	
140			178	MIAMI, OH		213		NORTHWESTERN	
	Friday, August 30t	:h 📕	1/9	7:00 p.m.	CBSC	213		10:30 p.m.	espn2
Official Rotation #	All times & TV stations are ET & subject to char		180	MARSHALL - BEST BI	ET	214	1	CALIFORNIA	63p112
149	WESTERN MICHIGAN	ige	181	MISSISSIPPI STATE		*		OLD DOMINION	
	8:00 p.m.	3IG 10	101	7:00 p.m. Houston, TX		*		EAST CAROLINA	
150	MICHIGAN STATE		182	OKLÁHOMA STATE					mbor 1et
151	FLORIDA ATLANTIC		183	ULM		Offic	ial	ınday, Septe	
	8:00 p.m.	espnU		7:00 p.m.		Rota	tion #	All times & TV stations are ET &	& subject to change
152	MIAMI, FL		184	OKLÄHOMA		215		OHIO	ESPN
153	TEXAS TECH	FORM	185	TEXAS STATE		216		3:30 p.m. LOUISVILLE	ESPIN
151	8:00 p.m. SMU	ESPN	100	7:00 p.m.		217		COLORADO	
154			186	SOUTHERN MISS		41/	•	6:00 n m Denver CC	O CBSC
	Saturday, August 3 ⁻¹	1st 📕	187	NEW MEXICO STATE		218	3	6:00 p.m. Denver, CO COLORADO STATE	3 3500
Official	.		188	7:00 p.m. TEXAS					
Rotation # 155	All times & TV stations are ET & subject to char MASSACHUSETTS	nge		RICE		Offic	ial	nday, Septe	
100	12:00 p.m.		189	7:00 p.m.		Rota	tion #	All times & TV stations are ET &	& subject to change
156	WISCONSIN		190	TEXAS A&M		219	ð	FLORIDA STATE	FORM
157	CENTRAL MICHIGAN - BEST	r Bet	191	TOLEDO		220	1	8:00 p.m. PITTSBURGH	ESPN
	12:00 p.m.		131	7:00 p.m.		220	,	ากางอบกันท	
158	12:00 p.m. MICHIGAN		192	FLORIDA					
159	BUFFALO		193	LOUISIANA					
	12:00 p.m.			7:00 p.m.					
160	OHIO STATE		194	ARKANSAS - BEST B I	31	Ph	Mils	Steele	com
161	LOUISIANA TECH		195	WASHINGTON STATE				JICCIC	
100	12:30 p.m. NC STATE			7:00 p.m.			Foo	tball 24/7	/365
162	NO STATE		196	AUBÜRN		<u> </u>	1 00	15411 ZT/ /	/ 303



OVER \$50,000,000 HAS BEEN WON

Playing Weekly NFL and NCAA Fantasy at DraftStreet

Now Partnering With PhilSteele.com

- 1 Log onto PhilSteele.com
- 2 Click the Green DraftStreet Ad
- 3 Deposit \$25 to a DraftStreet Account
- 4 Get a Season Subscription to Inside the Pressbox FREE!

Play Weekly Fantasy Football only @ DraftStreet

CLICK HERE for more details

LOVE NFL FANTASY? PLAY WITH THE BEST

JOIN OVER 250,000 DraftStreet Players.

OVER \$50,000,000 IN CASH has been won.

TOP PLAYERS WIN OVER \$100,000 per month.

WANT TO PLAY FOR CASH?

Up to \$200 Free on your First Deposit Play in Leagues from \$2-\$420 All Payments Accepted:





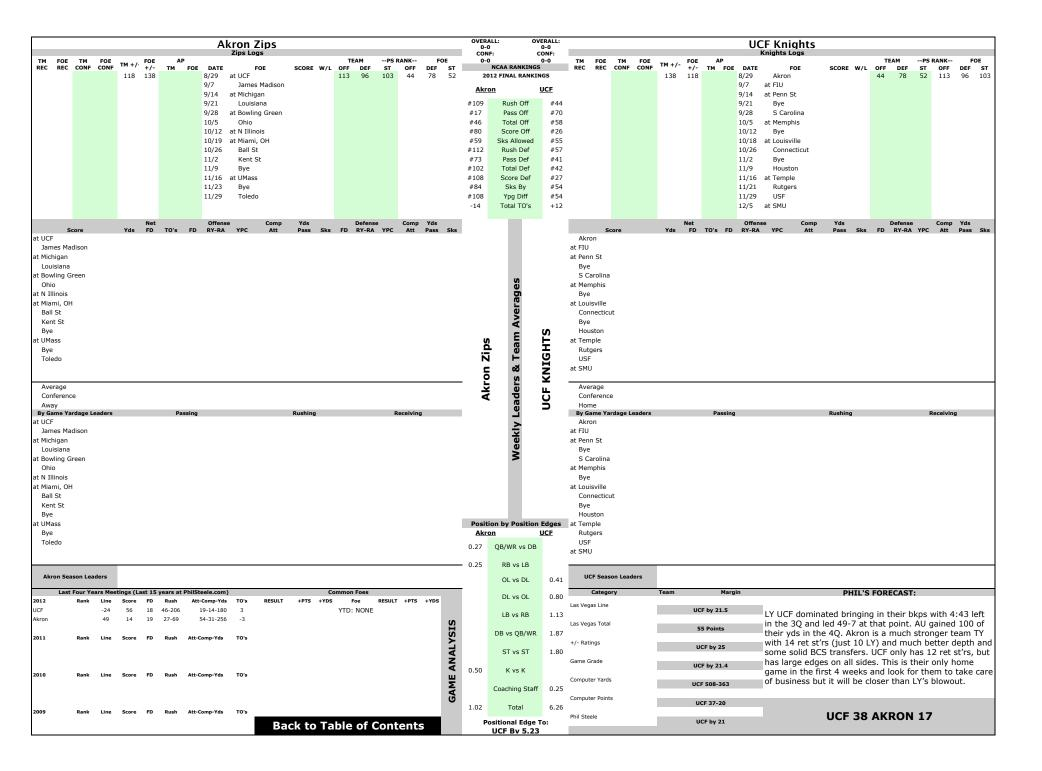




N Carolina Tar Heels		OVERALL: 0-0 CONF:	OVERALL: 0-0 CONF:						S	Caro	lina Ga	ameco	cks			
TM FOE TM FOE AP TEAMPS RANK FO REC REC CONF CONF TM +/- TM FOE DATE FOE SCORE W/L OFF DEF ST OFF DEF		0-0 NCAA RANKIN 2012 FINAL RANK	0-0 GS	TM FOE REC REC		FOE CONF	TM +/-		AP TM FOI			FOE olina	SCORE W/L	TEAM OFF DEF 29 20		FF DEF ST
9/14 at Bye 9/21 at Georgia Tech		M Carolina S #33 Rush Off	Carolina #92							9/14 9/21	Vandei Bye					
9/28 E Carolina 10/5 at Virginia Tech		#27 Pass Off #15 Total Off	#58 #85							9/28 10/5	at UCF Kentud	cky				
10/12 Bye		#9 Score Off	#45							10/12	at Arkans	sas				
10/17 Miami, Fl 10/26 Boston College	4	#41 Rush Def	#18							10/19	at Missou	ıri				
11/2 at N Carolina St 11/9 Virginia		#85 Pass Def #58 Total Def	#21 #11							11/2 11/9	Miss Si Bye					
11/16 at Pittsburgh 11/23 Old Dominion	-	#53 Score Def #21 Sks By	#13 #38							11/16 11/23	Coasta	al Carolina				
11/30 Duke		#42 Ypg Diff +7 Total TO's	#6 +4							11/30	Clemso	on				
Net Offense Comp Yds Defense Comp Yds Score Yds FD TO's FD RY-RA YPC Att Pass Sks FD RY-RA YPC Att Pass	Ske				Score			let	ro's FD	Offer RY-RA		Comp Att	Yds Paes Ske	Defens		mp Yds tt Pass Sks
at S Carolina Middle Tenn	Silo			N Carolin at Georgia			. 43		.03 .5			744	1 455 5115	15 11 10		1 1 1 1 1 1 1 1 1 1 1 1 1 1 1 1 1 1 1 1
at Bye				Vanderbil	lt											
at Georgia Tech E Carolina		es		Bye at UCF												
at Virginia Tech Bye		age		Kentucky at Arkansas												
Miami, Fl Boston College		le le	cks	at Tennesse at Missouri	e											
at N Carolina St Virginia		Heels	ecoc	Miss St Bye												
at Pittsburgh Old Dominion		ar He	Ë	Florida Coastal C	Carolina											
Duke			Gam	Clemson												
Average		Carolina Leaders 8	olina	Average												
Conference Away		Carolin Leaders	I	Conferen Home	ce											
By Game Yardage Leaders Passing Rushing Receiving at S Carolina			Ö	By Game Y N Carolin		aders			Passin	g			Rushing		Recei	iving
Middle Tenn at Bye		N eekly	S	at Georgia Vanderbil												
at Georgia Tech E Carolina		Š		Bye at UCF												
at Virginia Tech				Kentucky												
Bye Miami, Fl				at Arkansas at Tennesse												
Boston College at N Carolina St				at Missouri Miss St												
Virginia at Pittsburgh		Position by Position	n Edges	Bye Florida												
Old Dominion Duke	<u> </u>	N Carolina S	Carolina	Coastal C	Carolina											
		0.72 QB/WR vs D	В													
N Carolina Season Leaders	c	0.15 RB vs LB OL vs DL	0.72	S Carolina	Season Lea	aders										
Last Four Years Meetings (Last 15 years at PhilSteele.com) Common Foes 2012 Rank Line Score FD Rush Att-Como-Yds TO's RESULT +PTS +YDS Foe RESULT +PTS +YDS	0	0.13 DL vs OL		Categ	jory		Геат		Mar	gin			PHIL'S	FORECAS	T:	
2012 Rank Line Score FD Rush Att-Comp-Yds TO's RESULT +PTS +YDS Foe RESULT +PTS +YDS YTD: NONE		LB vs RB	0.48	Las Vegas Line	9		So	outh Car	rolina by	11			2nd meet			
	SIS	0.04 DB vs QB/W		Las Vegas Tota	al			56.5	Points		interes	ting to s	07 ranked see that the	Tar Heels	actually	have a
2011 Rank Line Score FD Rush Att-Comp-Yds TO's	ILY!	0.85 ST vs ST		+/- Ratings			Sou	uth Care	olina by :	16.5	thanks	to DE C	offense wh Clowney. Th	e Tar Heel	ls are 1-7	7 vs ranked
	AN	0.30 K vs K		Game Grade			So	outh Car	rolina by	12	straigh	t seasor		ncluding 5	vs BCS t	eams. They
2010 Rank Line Score FD Rush Att-Comp-Yds TO's	GAME ANALYSI	Coaching Sta	ff 125	Computer Yard	ds		Sou	th Caro	olina 472	-375	are also	o 6-0 in		openers s	/'05 and	make it 7-0
				Computer Poir	nts		So	uth Car	rolina 34	-25			g & Dig	Jame aga		
2009 Rank Line Score FD Rush Att-Comp-Yds 10's Back to Table of Contents	2	2.19 Total Positional Edge	2.55 e To:	Phil Steele					rolina by		S	CAR	OLINA 3	3 N CA	ROLIN	NA 24

		UNLV Rebels				OVERA 0-0	0-0					Minne	esota	Golden Go	phers			
TM FOE TM FOE	TM +/- FOE AP	-	TEA			0-0	0-0		TM FOE	TM FOE	TM +/- FOE			Gophers Logs		TEAM	PS RANK-	
REC REC CONF CONF	120 132 FO	8/29 at Minnesota	SCORE W/L OFF 84	OEF ST OFF .01 121 73			NCAA RANKINGS 12 FINAL RANKINGS		REC REC C	CONF CONF	132 120		DATE 8/29	FOE UNLV	SCORE W/L		ST OFF 115 84	
	-10 102	9/7 Arizona	0-1	/3	, , , , , , ,						132 120			t N Mexico St		,5 ,1	115 54	. 101 121
		9/14 C Michigan				UNL							9/14	Western Illinois				
		9/21 Western Illino 9/28 at New Mexico	is			#79 #76		#70 :111					9/21 9/28	San Jose St Iowa				
		10/5 Bye				#91		1112						t Michigan				
		10/12 Hawaii				#98		#97					10/12	Bye				
		10/19 at Fresno St				#63		#47						t Northwestern				
		10/26 at Nevada				#109		#74					10/26	Nebraska				
		11/2 San Jose St 11/9 Utah St				#72 #101		#12 #33					11/2 at 11/9	t Indiana Penn St				
		11/16 Bye				#98		#45					11/16 at					
		11/21 at Air Force				#108		#90					11/23	Wisconsin				
		11/30 San Diego St				#86 -6		#59 -2					11/30 at	t Michigan St				
						-0	Total TO'S	-2										
Score	Net Yds FD TO's FD	Offense Comp	Yds D Pass Sks FD R		p Yds Pass Sks				Sco	re.	Net Vds FD	TO's FD	Offense	Comp YPC Att	Yds Pass Ske	Defense		np Yds t Pass Sks
at Minnesota	TUS FD TOS FL	O RI-RA IPC ALL	Pass SRS FD R	T-RA TPC ALL	. Pass SRS				UNLV	Je	TUS FD	IOS FD	KI-KA	TPC ALL	Pass SRS	FD KI-KA	TPC ALL	t Pass 3KS
Arizona								a	t N Mexico St									
C Michigan									Western Illir	nois								
Western Illinois at New Mexico									San Jose St Iowa									
Bye							GS .	a	t Michigan									
Hawaii							ge s		Bye									
at Fresno St at Nevada							Averages	af	t Northwester Nebraska	n								
San Jose St							≥ <u>₹</u>	ı a	t Indiana									
Utah St							9.9		Penn St									
Bye						0			t Bye									
at Air Force						ڲؚ		_	Wisconsin									
San Diego St						Rebels	& Tea	aı	t Michigan St									
								_										
Average						ONLV	Leaders esota G		Average									
Conference						5	Leade		Conference									
Away By Game Yardage Leaders	Passin	g	Rushing	Receivi	ing	_	S. Le		Home By Game Yard	lage Leaders		Passing			Rushing		Receiv	ving
at Minnesota							<u> </u>		UNLV									
Arizona C Michigan							eekly	at	t N Mexico St Western Illir									
Western Illinois							ĕΣ		San Jose St									
at New Mexico							≥		Iowa									
Bye								a ^r	t Michigan									
Hawaii								_	Bye									
at Fresno St at Nevada								aı	t Northwester Nebraska	п								
San Jose St								a	t Indiana									
Utah St									Penn St									
Bye at Air Force						Positi UNL	ion by Position Edg .V <u>Minnes</u>		t Bye Wisconsin									
San Diego St									t Michigan St									
-						0.08	QB/WR vs DB		-									
						0.65	RB vs LB	_			_							
UNLV Season Leaders						0.15	OL vs DL		Minnesota Sea	son Leaders								
Last Four Years Mee	tings (Last 15 years at Phil:	Steele.com)	Common Fe	es					Category	,	Team	Margir	n		PHIL'S	FORECAST	:	
2012 Rank Line		tt-Comp-Yds TO's RESUL		RESULT +PTS	S +YDS		DL vs OL 1	L.55 La	as Vegas Line									
Minnesota -8.5 UNLV 51.5	30 22 46-209 27 18 37-159	30-17-26 1	YTD: N	ONE			LB vs RB 0	0.93	.3		Min	nesota by 14		ast year was				
UNLV 51.5	27 18 37-159	35-16-11 -1			IS				as Vegas Total			51.5 Points	p	ast the Rebels	s in a 30-27	7 win that v	was only t	tied at 13
2011 Rank Line	Score FD Rush Att	t-Comp-Yds TO's			ΥS		DB vs QB/WR 0		-/- Ratings				n	it the end of ronger in the contract of the co				
					F		ST vs ST 1	+, 1.22	, namys		Minr	nesota by 15.4	a	ind Minny 16.	The Gophe	rs are 15-3	in home	e openers
1					Ž				ame Grade		Minr	nesota by 14.8	W	vhile UNLV has	s lost 22 sti	raight gam	es away f	from home
2010 Rank Line	Score FD Rush Att	t-Comp-Yds TO's			₹	0.65	K vs K	_			Pilli		M	linny only has	NMSt and	a FCS foe	on deck s	so they
					GAME ANALYSI		Coaching Staff 0		computer Yards		Minn	esota 450-351	S	hould be focu	sed for a te	am that to	ok them	to 30T LY.
					ĕ		James James		computer Points			inesota 31-20						
2000	Score FD Rush Att	t-Comp-Yds TO's				1.53	Total 5	5.10			Min	mesota 31-20						
2009 Rank Line	Score FD Rush Att																	
Rank Line	Score FD Rush Att		ack to Table o	f Content	ts		ositional Edge To: nnesota Bv 3.57		hil Steele		Min	nesota by 14		MT	NNESOT	TA 31 U	NLV 17	7

		Tulsa Go	Iden Hurri	cane				OVER 0- COM	0	ERALL: 0-0 ONF:						Bov	vling (Green Fa	lcons			
TM FOE TM FOE REC REC CONF CONF	TM +/- FOE //	AP FOE DATE	FOE	SCORE W/L		S RANK OFF	FOE DEF ST	0-		0-0	TM FOE		FOE CONF		FOE +/-	AP TM FOE		FOE	SCORE W/I	TEAM OFF DEF	PS RANK	
REC REC CONF CONF	138 133	8/29	at Bowling Green	SCORE W/L	36 74 58		49 47	2	012 FINAL RANKIN		REC REC	CONF	CONF		138		8/29	Tulsa	SCORE W/L	78 49	47 36	
		9/7 9/14 a	Colorado St at Oklahoma					Tul	sa <u>Bowli</u>	ng Gree	!							t Kent St t Indiana				
		9/21	Bye					#9	Rush Off	#66							9/21	Murray St				
		9/26 10/5	Iowa St Rice					#85 #29	Pass Off Total Off	#84 #94							9/28 10/5	Akron UMass				
			at UTEP					#31	Score Off	#95								t Miss St				
		10/19	Bye					#6	Sks Allowed	#18							10/19	Bye				
		10/26 a 10/31	UTSA					#17 #56	Rush Def Pass Def	#12 #13							10/26 11/2	Toledo Bye				
		11/9 a	at E Carolina					#25	Total Def	#6							11/5 at	Miami, OH				
		11/14 11/23 a	Marshall at La Tech					#35 #14	Score Def Sks By	#10 #31							11/12 11/23 at	Ohio E Michigan				
		11/30	North Texas					#2	Ypg Diff	#11							11/29 at					
								+3	Total TO's	+4												
Score	Net Yds FD TO's	Offense FD RY-RA	Comp YPC Att	Yds Pass Sks	Defense FD RY-RA YP	Comp 1	Yds Pass Sks					Score			Net	TO's FD	Offense RY-RA	YPC Att		Defens FD RY-RA		np Yds t Pass Sks
at Bowling Green	145 15 165	is and		1 433 333	15 K. K.		uss ons				Tulsa	ocorc .		143		103 12	KI ICA	ne au	1 455 513	15 1110	אנ	ic russ sks
Colorado St at Oklahoma											at Kent St at Indiana											
Bye											Murray S	St										
Iowa St									S S		Akron											
Rice at UTEP									ge		UMass at Miss St											
Bye								g	2 E	S	Bye											
at Tulane UTSA								ŗ	Ave	0	Toledo Bye											
at E Carolina										Falco	at Miami, O	Н										
Marshall at La Tech								Ė	eam		Ohio at E Michiga	an										
North Texas								I	Ĕ	een	at Buffalo											
								9	5 ⊗	ē												
Average								Golden Hurricane	Leaders	ច្ច	Average											
Conference								ú	ğ	ng	Conferen	ice										
Away By Game Yardage Leaders	P	Passing		Rushing		Receiving		Tilles	ž Š	owling	Home By Game Y	ardage L	.eaders			Passing			Rushing		Receiv	ving
at Bowling Green Colorado St								Ě		ó	Tulsa at Kent St											
at Oklahoma								-	eekly	Δ	at Indiana											
Bye Town St									Š		Murray S Akron	St										
Iowa St Rice									-		UMass											
at UTEP											at Miss St											
Bye at Tulane											Bye Toledo											
UTSA											Bye											
at E Carolina Marshall								Posit	tion by Position	Edges	at Miami, O Ohio	Н										
at La Tech								Tul			at E Michiga	an										
North Texas								0.40	QB/WR vs DB		at Buffalo											
								0.78	RB vs LB													
Tulsa Season Leaders								0.54	OL vs DL		Bowling L	Green Se eaders	ason									
	etings (Last 15 years a				ommon Foes				DL vs OL	1.27	Categ	gory		Team		Margin	n		PHIL'S	FORECAS	Τ:	
2012 Rank Line	Score FD Rush	Att-Comp-Yds	TO's RESULT	+PTS +YDS	Foe RESU YTD: NONE	ILT +PTS +	YDS			1.2/	Las Vegas Line	e		R	owlina	Green by 3.5	5 R	G is 0-2 in	the series wi	th the infar	nous 63-	7 bowl loss
							w	0.57	LB vs RB		Las Vegas Tot	tal					(07) and a	33-20 loss in	10. The Fa	alcons ha	ve won 12
2011 Rank Line	Score FD Rush	Att-Comp-Yds	TO's						DB vs QB/WR	0.67					48.	5 Points			eners vs non- re on offense			
Raile Line	Score PD RUSH	Acc-comp-105							ST vs ST	0.64	+/- Ratings				Tuls	sa by 2.3	W	hile BG HC	Clawson has	his most e	exp'd tear	m in his
							ANALYSI		31 VS 31	0.04	Game Grade				Tul-	n by E 2	te	enure (17 r	et st'rs). Tuls	a has the o	lear edge	e on
2010 Rank Line	Score FD Rush	Att-Comp-Yds	TO's				4	0.50	K vs K		C				luis	sa by 5.3			BG has the d to come dowr			
Bowling Green 62.5	20 18 25-41		-1				GAME		Coaching Staff		Computer Yar	uS		Во	wling G	Green 405-40		og in this o				3 3.2 1000
Tulsa -17	33 31 40-190	0 48-27-356	1				3				Computer Poir	nts			Tuls	sa 27-26						
2009 Rank Line	Score FD Rush	Att-Comp-Yds	TO's					2.79	Total	2.59	Phil Steele							TULS	SA 27 BO	WLING	GREF	N 26
			Ва	ck to Ta	ble of Cor	itents			ositional Edge 1 Tulsa Bv 0.20						Tul	lsa by 1			, 50		J.,,,	
i									i uisa DV U.ZL	,												



						Utah	St Aggies					OVER 0-	0	VERALL: 0-0							Uta	h Utes				
TM FOE	TM	FOE	TM +/· F	OE .	AP		Aggies Logs			-PS RANK		COI	0	CONF: 0-0	TM FO	E TM	FOE		FOE	AP		tes Logs		TEAM	PS RANK-	
REC REC	CONF	CONF	136 1	/- TI	4 FOE	DATE 8/29	FOE at Utah	SCORE W/L		ST OF 92 80		2	NCAA RANKING: 012 FINAL RANKI		REC RE	C CONF	CONF		+/- 1 136	TM FOE		FOE Utah St	SCORE W/L	OFF DEF 80 45	ST OFF 117 63	61 92
							at Air Force					Utal		Utah								Weber St				
						9/14	Weber St at USC					#26	Rush Off	#94								Oregon St				
							at San Jose St					#41	Pass Off	#102								BYU Bye				
						10/4	BYU					#22	Total Off	#109							10/3	UCLA				
						10/12	Boise St					#27 #30	Score Off	#76 #63								Stanford				
						10/19 i 10/26	at New Mexico Bye					#14	Sks Allowed Rush Def	#23								Arizona USC				
						11/2	Hawaii					#32	Pass Def	#67							11/2	Bye				
							at UNLV					#14	Total Def	#36								Arizona St				
						11/16 11/23	Bye Colorado St					#7 #5	Score Def Sks By	#49 #92								Oregon Wash St				
						11/30	Wyoming					#7	Ypg Diff	#42								Colorado				
												-1	Total TO's	+4												
				let		Offense		Yds	Defense		np Yds								et		Offense	Comp	Yds	Defense	Com	p Yds
at Utah	core		Yds I	ъ то	's FD	RY-RA	YPC Att	Pass Sks	FD RY-RA	PC At	t Pass Sks				Utah St	Score		Yds	FD T	O's FD	RY-RA	YPC Att	Pass Sks	FD RY-RA	YPC Att	Pass Sks
at Air Force															Weber S	St										
Weber St															Oregon	St										
at USC at San Jose S	St														at BYU Bye											
BYU													es		UCLA											
Boise St	20												ag		Stanford	i										
at New Mexic Bye													verages		at Arizona at USC											
Hawaii															Bye											
at UNLV												č	g e		Arizona	St										
Bye Colorado S	St											ï	eam	es	at Oregon at Wash St											
Wyoming													(H	Utes	Colorado											
												.														
Average													Leaders	Utah	Average											
Conference	e											?	eader	Ď	Confere	nce										
Away By Game Yar	rdage Le	aders			Passing			Rushing		Receiv	ring	Ė	o ğ		Home By Game	Yardage Le	eaders			Passing			Rushing		Receiv	ing
at Utah															Utah St											
at Air Force Weber St													eekly		Weber S Oregon											
at USC													ĕ		at BYU	50										
at San Jose S	St												>		Bye											
BYU Boise St															UCLA Stanford	1										
at New Mexic	00														at Arizona	•										
Bye															at USC											
Hawaii at UNLV															Bye Arizona	St										
Bye												Posi	tion by Position	Edges	at Oregon	JL										
Colorado S												Utal			at Wash St											
Wyoming												0.03	QB/WR vs DB		Colorado	0										
												_	RB vs LB	0.60												
Utah St Sea	ason Lea	ders										1.07	OL vs DL		Utah S	eason Lead	ders									
			ings (Last	15 year	s at PhilSte	ele.com)		c	Common Foes			1		0.07	Cate	gory		Team		Margin	1		PHIL'S	FORECAST	:	
Last	Four Yea	irs Meeti				mp-Yds	TO's RESULT			SULT +P1	rs +YDS		DL vs OL	0.07	Las Vegas Lir											
2012	Four Yea Rank	Line		D Ru		_ :_									-				lital	h by 3						
2012 Utah		Line -7	20	19 42-	96 3	9-19-229 2-22-216	1 -1		YTD: NONE			0.08	LB vs RB						Otal	,-			g with reven			
2012 Utah Utah St		Line	20 27	19 42- 16 35-:	96 3 164 3	2-22-216	-1				SIS	0.08		0.34	Las Vegas To	otal				Points	m	neetings vs l	Jtah St by ar	n avg of 36	-12 but v	vere upset
2012 Utah		Line -7	20 27	19 42-	96 3 164 3							0.08	DB vs QB/WR	0.34	Las Vegas To	otal			51 F	Points	2 b	neetings vs l 7-20 LY. The ut are much	Itah St by ar by did lose the better off the	n avg of 36 neir QB to i nis year wit	-12 but v njury in t h Travis \	vere upset hat game Wilson
2012 Utah Utah St		Line -7	20 27	19 42- 16 35-:	96 3 164 3	2-22-216	-1					0.08		0.34	+/- Ratings				51 F		m 2 b e:	neetings vs l 7-20 LY. The ut are much stablished. l	Itah St by and a did lose the better off the lose the los	n avg of 36 neir QB to nis year wit e more vet	-12 but w njury in t h Travis \ eran team	vere upset hat game Wilson n however
2012 Utah Utah St 2011	Rank	-7 50.5 Line	20 : 27 : Score I	19 42- 16 35-:	96 3 164 3 sh Att-Co	2-22-216 omp-Yds	-1 TO's					1.10	DB vs QB/WR						51 F Utah	Points	b e: w	neetings vs l 7-20 LY. The ut are much stablished. l /14 ret st'rs	Jtah St by are by did lose the better off the Jtah St is the incl QB Kee	n avg of 36 neir QB to his year wit e more vet ton but do	-12 but wnjury in the Travis Neran team	vere upset hat game Wilson n however ew HC in
2012 Utah Utah St		-7 50.5 Line	20 : 27 : Score I	19 42- 16 35-:	96 3 164 3 sh Att-Co	2-22-216	-1						DB vs QB/WR ST vs ST K vs K	0.35	+/- Ratings				51 F Utah Utah S	Points by 3.2 St by 3.7	b es W M	neetings vs l 7-20 LY. The ut are much stablished. l /14 ret st'rs latt Wells. T	Itah St by and a did lose the better off the lose the los	n avg of 36 neir QB to his year with more vet ton but do heaten the	-12 but winjury in the Travis Neran team have a nee Aggies	vere upset hat game Wilson n however ew HC in by 21.5
2012 Utah Utah St 2011	Rank	-7 50.5 Line	20 : 27 : Score I	19 42- 16 35-:	96 3 164 3 sh Att-Co	2-22-216 omp-Yds	-1 TO's						DB vs QB/WR ST vs ST	0.35	+/- Ratings Game Grade Computer Ya	rds			51 F Utah Utah S	Points by 3.2	b es W M	neetings vs l 7-20 LY. The ut are much stablished. l /14 ret st'rs latt Wells. T	Itah St by and any did lose the better off the lose the l	n avg of 36 neir QB to his year with more vet ton but do heaten the	-12 but winjury in the Travis Neran team have a nee Aggies	vere upset hat game Wilson n however ew HC in by 21.5
2012 Utah Utah St 2011	Rank	-7 50.5 Line	20 27 Score I	19 42- 16 35-: FD Ru	96 3 164 3 sh Att-Co	2-22-216 pmp-Yds pmp-Yds	-1 TO's TO's				GAME ANALYSIS		DB vs QB/WR ST vs ST K vs K	0.35	+/- Ratings Game Grade	rds			51 F Utah Utah S Utah 3	Points by 3.2 St by 3.7	b es W M	neetings vs l 7-20 LY. The ut are much stablished. l /14 ret st'rs att Wells. Ti pg in their la	Itah St by an ey did lose the better off the Itah St is the incl QB Kee ne Utes have ast 4 here an	n avg of 36 neir QB to inis year with e more vet ton but do e beaten th nd reclaim :	-12 but v njury in t h Travis \ eran team have a no e Aggies series con	vere upset hat game Wilson n however ew HC in by 21.5
2012 Utah Utah St 2011	Rank	-7 50.5 Line	20 : 27 : Score Scor	19 42- 16 35-:	96 3 164 3 sh Att-Co	2-22-216 pmp-Yds pmp-Yds	-1 TO's TO's				GAME ANALYSI	1.10	DB vs QB/WR ST vs ST K vs K Coaching Staff	0.35 7 2.25 3.61	+/- Ratings Game Grade Computer Ya	rds			51 F Utah Utah S Utah 3	Points by 3.2 St by 3.7	b es W M	neetings vs l 7-20 LY. The ut are much stablished. l /14 ret st'rs att Wells. Ti pg in their la	Itah St by and any did lose the better off the lose the l	n avg of 36 neir QB to inis year with e more vet ton but do e beaten th nd reclaim :	-12 but v njury in t h Travis \ eran team have a no e Aggies series con	vere upset hat game Wilson n however ew HC in by 21.5

			Missi	ssippi Rebe	els				OVER 0-	0 0	RALL: 0-0						Va			Commo	dores			
TM FOE TM FOE	FO	. AP		Rebels Logs		TEAM ·	PS RANK	- FOE	CON 0-		ONF: 0-0	TM FC	DE TM	FOE		FOE	AP		Commo	dores Logs		TEAM	PS RANK-	FOE
REC REC CONF CONF	: IM +/· +/	TM FC		FOE	SCORE W/L	OFF DEF	ST OFF	DEF ST		NCAA RANKINGS			EC CONF	CONF	TM +/-	+/-	TM F			FOE	SCORE W/L	OFF DEF	ST OFF	DEF ST
	158 14	5		at Vanderbilt Se Missouri St		15 15	99 57	30 15	2	012 FINAL RANKING	GS				146	158		8/2		lississippi		57 30	15 15	15 99
			9/7 9/14	at Texas					Missis	sippi Vand	derbilt							9/7 9/1		ustin Peay Carolina				
			9/21	Bye					#50	Rush Off	#58							9/2		Mass				
				at Alabama					#50	Pass Off	#82							9/2		IAB				
				at Auburn					#47	Total Off	#83							10/		lissouri				
			10/12	Texas A&M					#48	Score Off	#57							10/		ye .				
			10/19 10/26	LSU Idaho					#103 #26	Sks Allowed Rush Def	#59 #39							10/		ieorgia exas A&M				
			11/2	Bye					#84	Pass Def	#14							11/		ye				
			11/9	Arkansas					#46	Total Def	#19							11/		lorida				
			11/16	Troy					#60	Score Def	#15							11/		entucky				
			11/23	Missouri					#45	Sks By	#47							11/		ennessee				
			11/28	at Miss St					#11 -1	Ypg Diff Total TO's	#34 0							11/.	'30 at W	/ake Forest				
									-1	Total TO'S	U													
	Ne		Offens		Yds	Defense	Comp						_			Net			ffense	Comp		Defens	e Com	p Yds
Score at Vanderbilt	Yds FD	TO's FI	D RY-RA	YPC Att	Pass Sks	FD RY-RA	YPC Att	Pass Sks				Mississi	Score inni		Yds	FĎ	TO's F	רי- RY	-RA YF	PC Att	Pass Sks	FD RY-R	YPC Att	Pass Sks
Se Missouri St												Austin												
at Texas												at S Carol												
Bye												at UMass												
at Alabama										v		UAB												
at Auburn Texas A&M										e e		Missoui Bye	rı .											
LSU										verages	es	Georgia	3											
Idaho										<u> </u>	<u>.</u>	at Texas A												
Bye									<u> </u>	2 4 -	ᅙ	Bye												
Arkansas									9	E	ğ	at Florida												
Troy Missouri									Rehele	eam	E	Kentuc Tennes												
at Miss St										<u> </u>	Ε	at Wake F												
									2	_ & d	ပိ													
									- :	į v														
Average									- 1	lers		Averag												
Conference										aders		Confere												
		Passin	ıg		Rushing		Receivii	ng	- discissir	Leaders		Confere Home		Leaders			Passi	ing			Rushing		Receivi	ing
Conference Away By Game Yardage Leaders at Vanderbilt		Passin	ng		Rushing		Receivi	ng	Mississippi	y Leaders		Confere Home By Game Mississ	ence Yardage	Leaders			Passi	ing			Rushing		Receivi	ing
Conference Away By Game Yardage Leaders at Vanderbilt Se Missouri St		Passin	og		Rushing		Receivii	ng	- io	ikly Leaders		Confere Home By Game Mississi Austin	ence Yardage ippi Peay	Leaders			Passi	ing			Rushing		Receivi	ing
Conference Away By Game Yardage Leaders at Vanderbilt Se Missouri St at Texas		Passin	g		Rushing		Receivi	ng	Miccicci.	eekly Leaders	Vanderbilt (Confere Home By Game Mississi Austin at S Carol	ence Yardage ippi Peay	Leaders			Passi	ing			Rushing		Receivi	ing
Conference Away By Game Yardage Leaders at Vanderbilt Se Missouri St		Passin	g		Rushing		Receivi	ng	i.o.i.o.i.w	Weekly Leaders		Confere Home By Game Mississi Austin	ence Yardage ippi Peay	Leaders			Passi	ing			Rushing		Receivi	ing
Conference Away By Game Yardage Leaders at Vanderbilt Se Missouri St at Texas Bye		Passin	g		Rushing		Receivii	ng	Miceical	Weekly Leaders		Confere Home By Game Mississi Austin at S Carol at UMass	ence Yardage ippi Peay ina	Leaders			Passi	ing			Rushing		Receivi	ing
Conference Away By Game Yardage Leaders at Vanderbilt Se Missouri St at Texas Bye at Alabama at Auburn Texas A&M		Passin	g		Rushing		Receivii	ng	- iocioci	Weekly Leaders		Confere Home By Game Mississi Austin at S Carol at UMass UAB Missour Bye	e Yardage ippi Peay ina	Leaders			Passi	ing			Rushing		Receivi	ing
Conference Away By Game Yardage Leaders at Vanderbilt Se Missouri St at Texas Bye at Alabama at Auburn Texas A&M LSU		Passin	ng		Rushing		Receivii	ng	- iooiooi	Weekly Leaders		Confere Home By Game Mississi Austin at S Carol at UMass UAB Missour Bye Georgia	ence Yardage ippi Peay ina	Leaders			Passi	ing			Rushing		Receivi	ing
Conference Away By Game Yardage Leaders at Vanderbilt Se Missouri St at Texas Bye at Alabama at Auburn Texas A&M LSU Idaho		Passin	g		Rushing		Receivi	ng	- M	Weekly Leaders		Confere Home By Game Mississi Austin at S Carol at UMass UAB Missour Bye Georgia at Texas A	ence Yardage ippi Peay ina	Leaders			Passi	ing			Rushing		Receivi	ing
Conference Away By Game Yardage Leaders at Vanderbilt Se Missouri St at Texas Bye at Alabama at Auburn Texas A&M LSU		Passin	ig		Rushing		Receivi	ng	Miccicci.	Weekly Leaders		Confere Home By Game Mississi Austin at S Carol at UMass UAB Missour Bye Georgia	ence Yardage ippi Peay ina	Leaders			Passi	ing			Rushing		Receivi	ing
Conference Away By Game Yardage Leaders at Vanderbilt Se Missouri St at Texas Bye at Alabama at Auburn Texas A&M LSU Idaho Bye Arkansas Troy		Passin	ıg		Rushing		Receivi	ng	Posit	Weekly	Vanderbilt	Confere Home By Game Mississi Austin at S Carol at UMass UAB Missour Bye Georgia at Texas & Bye at Florida Kentuci	ence E Yardage ippi Peay ina ri A &M	Leaders			Passi	ing			Rushing		Receivi	ing
Conference Away By Game Yardage Leaders at Vanderbilt Se Missouri St at Texas Bye at Alabama at Auburn Texas A&M LSU Idaho Bye Arkansas Troy Missouri		Passin	19		Rushing		Receivi	ng		Weekly	Vanderbilt	Confere Home By Game Mississis Austin at S Carol at UMass UAB Missoul Bye Georgia at Texas A Bye at Florida Kentuci Tennes	ence Pardage ippi Peay ina A&M ky see	Leaders			Passi	ing			Rushing		Receivi	ing
Conference Away By Game Yardage Leaders at Vanderbilt Se Missouri St at Texas Bye at Alabama at Auburn Texas A&M LSU Idaho Bye Arkansas Troy		Passin	ng		Rushing		Receivi	ng	Posit	Weekly	Vanderbilt	Confere Home By Game Mississi Austin at S Carol at UMass UAB Missour Bye Georgia at Texas & Bye at Florida Kentuci	ence Pardage ippi Peay ina A&M ky see	Leaders			Passi	ing			Rushing		Receivi	ing
Conference Away By Game Yardage Leaders at Vanderbilt Se Missouri St at Texas Bye at Alabama at Auburn Texas A&M LSU Idaho Bye Arkansas Troy Missouri		Passin	eg		Rushing		Receivi	ng	Posit Missis	N Position Essippi Vand	Vanderbilt	Confere Home By Game Mississis Austin at S Carol at UMass UAB Missoul Bye Georgia at Texas A Bye at Florida Kentuci Tennes	ence Pardage ippi Peay ina A&M ky see	Leaders			Passi	ing			Rushing		Receivi	ing
Conference Away By Game Yardage Leaders at Vanderbilt Se Missouri St at Texas Bye at Alabama at Auburn Texas A&M LSU Idaho Bye Arkansas Troy Missouri at Miss St		Passin	ig		Rushing		Receivi	ng	Posit Missis	A Note that the state of the st	Vanderbilt	Confere Home By Game Mississi Austin at S Carol at UMass UAB Missour Bye Georgia at Texas A Bye at Florida Kentuci Tennes at Wake F	ence Yardage ippi Peay ina ri a aA&M ky see orest				Passi	ing			Rushing		Receivi	ing
Conference Away By Game Yardage Leaders at Vanderbilt Se Missouri St at Texas Bye at Alabama at Auburn Texas A&M LSU Idaho Bye Arkansas Troy Missouri		Passin	ig		Rushing		Receivi	ng	Posit Missis	N Position Essippi Vand	Vanderbilt	Confere Home By Game Mississi Austin at S Carol at UMass UAB Missour Bye Georgia at Texas A Bye at Florida Kentuci Tennes at Wake F	ence Pardage ippi Peay ina A&M ky see				Passi	ing			Rushing		Receivi	ing
Conference Away By Game Yardage Leaders at Vanderbilt Se Missouri St at Texas Bye at Alabama at Auburn Texas A&M LSU Idaho Bye Arkansas Troy Missouri at Miss St)	c	ommon Foes			Posit Missis 0.85	tion by Position Esippi Vand QB/WR vs DB RB vs LB OL vs DL	Vanderbilt	Confere Home By Game Mississi Austin at S Carol at UMass UAB Missour Bye Georgia at Texas A Bye at Florida Kentuci Tennes at Wake F	ence E Yardage ippi Peay ina Ti A &M ky see forest	Leaders	Team			argin				S FORECAS'		ing
Conference Away By Game Yardage Leaders at Vanderbilt Se Missouri St at Texas Bye at Alabama at Auburn Texas A&M LSU Idaho Bye Arkansas Troy Missouri at Miss St Mississippi Season Leaders Last Four Years Met 2012 Rank Line	s eetings (Last 1 Score FD	S years at Phil Rush /	ISteele.com	TO's RESULT		Foe R	Receivii		Posit Missis 0.85	tion by Position Essippi Vand QB/WR vs DB RB vs LB	Vanderbilt	Confere Home By Game Mississi Austin at S Carol at UMass UAB Missoul Bye Georgia at Texas A Bye at Florida Kentucl Tennes at Wake F	ence Yardage ippi Peay ina ri a A&M ky see forest	Leaders	Team		Ма	argin		Ola Miss I	PHILY		r:	
Conference Away By Game Yardage Leaders at Vanderbilt Se Missouri St at Texas Bye at Alabama at Auburn Texas A&M LSU Idaho Bye Arkansas Troy Missouri at Miss St Mississippi Season Leaders Last Four Years Met 2012 Rank Line Vanderbilt 50.5	s etings (Last 1 Score FP 27 17	5 years at Philli Rush / 35-92	ISteele.com htt-Comp-Yds 36-21-279	TO's RESULT	c			S +YDS	Posit Missis 0.85	tion by Position Esippi Vand QB/WR vs DB RB vs LB OL vs DL	Vanderbilt	Confere Home By Game Mississi Austin at S Carol at UMass UAB Missoul Bye Georgia at Texas A Bye at Florida Kentuci Tennes at Wake F	ence Yardage ippi Peay ina ri a A&M ky see forest	Leaders	Теат	Ole		argin			PHIL' 3	'1 yd edge	r: and appe	ared in
Conference Away By Game Yardage Leaders at Vanderbilt Se Missouri St at Texas Bye at Alabama at Auburn Texas A&M LSU Idaho Bye Arkansas Troy Missouri at Miss St Mississippi Season Leaders Last Four Years Met 2012 Rank Line	s etings (Last 1 Score FP 27 17	5 years at Philli Rush / 35-92	ISteele.com	TO's RESULT	c	Foe R		s +YDS	Posit Missis 0.85 0.85 0.98	A STATE OF THE PROPERTY OF T	Vanderbilt	Confere Home By Game Mississi Austin at S Carol at UMass UAB Missoul Bye Georgia at Texas A Bye at Florida Kentuci Tennes at Wake F	ence Yardage ippi Peay ina ri a A&M ky ssee orest lit Season	Leaders	Team		Ма	argin	con	ntrol all ga	PHIL' 3 nad a 458-37 me (led 23-1	'1 yd edge 6) before a	r: and appea	ared in td drive
Conference Away By Game Yardage Leaders at Vanderbilt Se Missouri St at Texas Bye at Alabama at Auburn Texas A&M LSU Idaho Bye Arkansas Troy Missouri at Miss St Mississippi Season Leaders Last Four Years Me 2012 Rank Line Vanderbilt Sy Gasson Line Vanderbilt So.5	s etings (Last 1 Score FP 27 17	S years at Phil Rush / 35-92 50-55	ISteele.com htt-Comp-Yds 36-21-279	TO's RESULT	c	Foe R		s +YDS	Posit Missis 0.85 0.85 0.98	tion by Position Esippi Vand QB/WR vs DB RB vs LB OL vs DL DL vs OL	Vanderbilt	Confere Home By Game Mississ Austin at S Carol at UMass UAB Missour Bye Georgia at Texas / Bye at Florida Kentuc Tennes at Wake F	ence a Yardage ippi Peay ina ri a A&M ky see forest lit Season regory ine	Leaders	Team		Ma Miss by 3	argin	con	ntrol all ga h :52 left.	PHIL' 3	'1 yd edge 6) before a Franklin is 9	F: and appe: l'g a GW -4 at hon	ared in td drive ne and LY
Conference Away By Game Yardage Leaders at Vanderbilt Se Missouri St at Texas Bye at Alabama at Auburn Texas A&M LSU Idaho Bye Arkansas Troy Missouri at Miss St Mississippi Season Leaders Last Four Years Mer 2012 Rank Line Vanderbilt Sio.5 Mississippi -2.5 2011 Rank Line Mississippi 7 47	setings (Last 1 Score FD 27 17 26 26 24 Score FD 7 13	5 years at Phill Rush / 35-95 50-55 Rush / 32-85		TO's RESULT -1 1 TO's -2	c	Foe R		s +YDS	Posit Missis 0.85 0.85 0.98	tion by Position Essippi Vand QB/WR vs DB RB vs LB OL vs DL DL vs OL LB vs RB DB vs QB/WR	Edges derbilt	Confere Home By Game Mississ Australia Australia Bye Georgia At Texas A Bye At Florida Kentuc Tennes at Wake F	ence a Yardage ippi Peay ina ri a A&M ky see forest lit Season regory ine	Leaders	Team	53.	Ma Miss by 3	argin	con wit alm edg	ntrol all ga h :52 left. nost upset ge while O	PHIL'9 nad a 458-37 me (led 23-1 Vandy HC F : #9 SC in th lle Miss has a	71 yd edge 6) before a Franklin is 9 e opener. N a decent ed	r: and appea Il'g a GW '-4 at hom 'andy has ge on offe	ared in td drive ne and LY : a large ST ense and a
Conference Away By Game Yardage Leaders at Vanderbilt Se Missouri St at Texas Bye at Alabama at Auburn Texas A&M LSU Idaho Bye Arkansas Troy Missouri at Miss St Mississippi Season Leaders Last Four Years Mer 2012 Rank Line Vanderbilt 50.5 Mississippi - 2.5 2011 Rank Line	setings (Last 1 Score FD 27 17 26 24 Score FD FD FD FD FD FD FD F	5 years at Phill Rush / 35-95 50-55 Rush / 32-85	Steele.com Nati-Comp-Yds 36-21-279 50-31-403	TO's RESULT -1 1 TO's -2	c	Foe R		s +YDS	Posit Missis 0.85 0.85 0.98	A STATE OF THE PROPERTY OF T	Vanderbilt	Confere Home By Game Mississ Austin at S Carol at UMass UAB Missour Bye Georgia at Texas / Bye at Florida Kentuc Tennes at Wake F	ence Yardage ippi Peay ina ri a A&M ky see Forest ilt Season regory ine	Leaders	Team	53. Ole l	Ma Miss by 3 5 Points Miss by 8	argin 3	con wit alm edg slig	ntrol all ga h :52 left. nost upset ge while O ght defens	PHIL's anad a 458-37 ame (led 23-1 Vandy HC F : #9 SC in th live Miss has a ive edge. I ti	71 yd edge 6) before a Franklin is 9 e opener. N a decent ec hink Ole Mi	i: and appe: I'g a GW -4 at hom /andy has ge on offe ss also has	ared in td drive ne and LY : a large ST ense and a is a large
Conference Away By Game Yardage Leaders at Vanderbilt Se Missouri St at Texas Bye at Alabama at Auburn Texas A&M LSU Idaho Bye Arkansas Troy Missouri at Miss St Mississippi Season Leaders Last Four Years Mer 2012 Rank Line Vanderbilt Mississippi 7 47 Vanderbilt 8 -4.5	s eetings (Last 1 Score FD 27 17 26 24 Score FD 7 13 30 19	S years at Phill Rush / 35-92 50-55 Rush / 32-85 49-281	ISteele.com; 18t-Comp-Yds 36-21-279 50-31-403 30-15-149 22-14-106	-1 1 1 TO's RESULT -1 1 -1 2 -2 2	c	Foe R		S +YDS	Posit Missis 0.85 0.85 0.98	tion by Position Essippi Vand QB/WR vs DB RB vs LB OL vs DL DL vs OL LB vs RB DB vs QB/WR	Edges derbilt	Confere Home By Game Mississ Austin at S Carol at UMass UAB Missour Bye Georgia at Texas & Bye at Florida Kentuci Tennes at Wake F	ence Yardage ippi Peay ina ri a A&M ky see Forest ilt Season regory ine	Leaders	Теат	53. Ole l	Ma Miss by 3 5 Points	argin 3	con wit alm edg slig edg	ntrol all ga h :52 left. nost upset ge while O ght defens ge at the O	PHIL's me (led 23-1 Vandy HC F : #9 SC in th lle Miss has a ive edge. I ti QB spot as w	71 yd edge 6) before a ranklin is 9 e opener. V a decent ec hink Ole Mi rell and Var	r: and appea ll'g a GW -4 at hom /andy has ge on offe ss also ha dy will be	ared in td drive ne and LY s a large ST ense and a us a large s w/out one
Conference Away By Game Yardage Leaders at Vanderbilt Se Missouri St at Texas Bye at Alabama at Auburn Texas A&M LSU Idaho Bye Arkansas Troy Missouri at Miss St Mississippi Season Leaders Last Four Years Mer 2012 Rank Line Vanderbilt Sio.5 Mississippi -2.5 2011 Rank Line Mississippi 7 47	setings (Last 1 Score FD 27 17 26 26 24 Score FD 7 13	5 years at Phill Rush / 35-95 50-55 Rush / 32-85 49-281		TO's RESULT -1 1 TO's -2 2 TO's	c	Foe R		S +YDS	Posit Missis 0.85 0.85 0.98	Album by Position Essippi Vand QB/WR vs DB RB vs LB OL vs DL DL vs OL LB vs RB DB vs QB/WR ST vs ST K vs K	Edges derbitt 0.28	Confere Home By Game Mississ Austin at S Carol at UMass UAB Missour Bye Georgia at Texas & Bye at Florida Kentuci Tennes at Wake F	ence Yardage ippi Peay ina ri a A&M ky see forest ilt Season eggory ine	Leaders	Team	Ole I	Ma Miss by 3 5 Points Miss by 8	argin 3 8	con wit alm edg slig edg of t	ntrol all gath:52 left. In ost upset upset while Out the fensive at the Catheir best	PHIL's and a 458-37 ime (led 23-i Vandy HC F #9 SC in th ile Miss has a ive edge. I ti QB spot as players in W	71 yd edge 6) before a Franklin is 9 e opener. N a decent ec hink Ole Mi rell and Var 'R Boyd. I N	r: and appea ll'g a GW -4 at hom /andy has ge on offe ss also ha dy will be	ared in td drive ne and LY s a large ST ense and a us a large s w/out one
Conference	s etings (Last 1 Score F0 27 17 26 24 Score F0 30 19 Score F0 28 12 28 12 12 13 13 14 14 14 14 14 14	5 years at Phil Rush / 35-92 50-55 Rush / 32-85 49-281 Rush / 41-227		TO'S RESULT -1 1 TO'S -2 2 TO'S 2	c	Foe R		S +YDS	Posit Missis 0.85 0.85 0.98	A ST vs ST	Edges derbitt 0.28	Confere Home By Game Mississ Austin at S Carol at UMass UAB Missour Bye Georgia at Texas / Bye at Florida Kentuc Tennes at Wake F Vanderbi Cat Las Vegas L Las Vegas T +/- Ratings Game Grade Computer Y	ence a Yardage ippi Peay ina ri a A&M ky see forest lit Season regory ine cotal	Leaders	Team	Ole I	Mais by 3 5 Points Miss by 8	argin 3 8	con wit alm edg slig edg of t	ntrol all gath:52 left. In ost upset upset while Out the fensive at the Catheir best	PHIL's me (led 23-1 Vandy HC F : #9 SC in th lle Miss has a ive edge. I ti QB spot as w	71 yd edge 6) before a Franklin is 9 e opener. N a decent ec hink Ole Mi rell and Var 'R Boyd. I N	r: and appea ll'g a GW -4 at hom /andy has ge on offe ss also ha dy will be	ared in td drive ne and LY s a large ST ense and a us a large s w/out one
Conference	setings (Last 1 Score F0 27 17 26 24 Score F0 7 13 30 19 Score F0 28 12 14 18	5 years at Phill Rush		TO'S RESULT -1 1 TO'S -2 2 TO'S -2 2	c	Foe R		s +YDS	Positi Missis 0.85 	tion by Position Essippi Vand QB/WR vs DB RB vs LB OL vs DL DL vs OL LB vs RB DB vs QB/WR ST vs ST K vs K Coaching Staff	######################################	Confere Home By Game Mississ Austin at S Carol at UMass UAB Missoul Bye Georgia at Texas / Bye at Florida Kentuci Tennes at Wake F	ence a Yardage ippi Peay ina ri a A&M ky see forest lit Season regory ine cotal	Leaders	Team	53. Ole I Vand	Mais by 3 5 Points Miss by 8	argin 3 8 8 7	con wit alm edg slig edg of t	ntrol all gath:52 left. In ost upset upset while Out the fensive at the Catheir best	PHIL's and a 458-37 ime (led 23-i Vandy HC F #9 SC in th ile Miss has a ive edge. I ti QB spot as players in W	71 yd edge 6) before a Franklin is 9 e opener. N a decent ec hink Ole Mi rell and Var 'R Boyd. I N	r: and appea ll'g a GW -4 at hom /andy has ge on offe ss also ha dy will be	ared in td drive ne and LY s a large ST ense and a us a large s w/out one
Conference	setings (Last 1 Score FD 26 24 Score FD 30 19 Score FD 28 12 14 18 Score FD Core FD Core	5 years at Phil Rush / 35-92 50-55 Rush / 32-85 49-281 Rush / 41-227 44-195	ISteele.com Ntt-Comp-Yds 36-21-279 50-31-403 30-15-149 22-14-106 Ntt-Comp-Yds 19-9-73 35-19-190 Ntt-Comp-Yds	TO's RESULT -1 1 TO's -2 2 TO's -2 -7 TO's	C +PTS +YDS	: Foe RI	ESULT +PTS	GAME ANALYSIS	Positi Missis 0.85 0.85 0.98 0.98 0.11	Altion by Position Essippi Vand QB/WR vs DB RB vs LB OL vs DL DL vs OL LB vs RB DB vs QB/WR ST vs ST K vs K Coaching Staff	0.89 1.50 0.40 3.07	Confere Home By Game Mississ Austin at S Carol at UMass UAB Missour Bye Georgia at Texas / Bye at Florida Kentuc Tennes at Wake F Vanderbi Cat Las Vegas L Las Vegas T +/- Ratings Game Grade Computer Y	ence a Yardage ippi Peay ina ri a A&M ky see forest lit Season regory ine cotal	Leaders	Team	53. Ole I Vand Ole Mi	Maiss by 5 5 Points Miss by 6 dy by 1.7 dss 428-3	argin 3 8 8 7 7	con wit alm edg slig edg of t	ntrol all ga h :52 left. nost upset ge while O ght defens ge at the O their best pels to gra	PHIL's and a 458-37 ime (led 23-i Vandy HC F #9 SC in th ile Miss has a ive edge. I ti QB spot as players in W	71 yd edge 6) before a rranklin is 9 e opener. V a decent ec hink Ole Mi ell and Var 'R Boyd. I v road win.	r: and appea I'g a GW ' -4 at hom /andy has ge on offe ss also ha dy will be vill call for	ared in td drive ne and LY a a large ST ense and a ness a large w/out one the
Conference	Score	5 years at Phil Rush / 35-92 50-55 Rush / 32-85 49-281 Rush / 41-227 44-195		TO'S RESULT -1 1 1 TO'S -2 2 TO'S -2 -2 TO'S -2 -2 -2 TO'S	C +PTS +YDS	Foe R	ESULT +PTS	GAME ANALYSIS	Positi Missis 0.85 0.85 0.98 0.98 0.11	tion by Position Essippi Vand QB/WR vs DB RB vs LB OL vs DL DL vs OL LB vs RB DB vs QB/WR ST vs ST K vs K Coaching Staff	######################################	Confere Home By Game Mississ Austin at S Carol at UMass UAB Missour Bye Georgia at Texas & Bye at Florida Kentuc Tennes at Wake F Vanderbit Las Vegas L Las Vegas T +/- Ratings Game Grade Computer P	ence a Yardage ippi Peay ina ri a A&M ky see forest lit Season regory ine cotal	Leaders	Теат	53. Ole li Vand Ole Mi	Maiss by 3 5 Points Miss by 8 dy by 1.7.	argin 3 8 8 7 7	con wit alm edg slig edg of t	ntrol all ga h :52 left. nost upset ge while O ght defens ge at the O their best pels to gra	PHIL'9 mad a 458-37 me (led 23-i vandy HC : #9 SC in th ile Miss has a ive edge. I ti QB spot as w players in W ab a key SEC	71 yd edge 6) before a rranklin is 9 e opener. V a decent ec hink Ole Mi ell and Var 'R Boyd. I v road win.	r: and appea I'g a GW ' -4 at hom /andy has ge on offe ss also ha dy will be vill call for	ared in td drive ne and LY a a large ST ense and a ness a large w/out one the

Rutgers Scarlet Knights Scarlet Knights Logs	OVERALL: OVERALL: 0-0 0-0 CONF: CONF:	Fresno St Bulldogs Bulldogs Logs
TM FOE TM FOE TM FOE AP TEAMPS RANK FOE	0-0 0-0	_ TM FOE TM FOE FOE AP TEAMPS RANK FOE
REC REC CONF CONF +/- TM FOE DATE FOE SCORE W/L OFF DEF ST OFF DEF ST #N/A 136 8/29 at Fresno St 47 53 83 34 41 57		REC REC CONF CONF CONF 1997 +/- TM FOE DATE FOE SCORE W/L OFF DEF ST OFF DEF ST 136 129 8/29 Rutgers 34 41 57 47 53 83
9/7 Norfolk St	Rutgers Fresno St	9/7 Cal Poly
9/14 E Michigan 9/21 Arkansas	#107 Rush Off #70	9/14 at Colorado 9/20 Boise St
9/28 at Bye	#89 Pass Off #13	
10/5 SMU 10/12 at Louisville	#108 Total Off #17 #99 Score Off #18	
10/19 Bye	#9 Sks Allowed #85	10/19 UNLV
10/26 Houston 11/2 Temple	#6 Rush Def #73 #39 Pass Def #2	10/26 at San Diego St 11/2 Nevada
11/9 Cincinnati	#10 Total Def #22	11/9 at Wyoming
11/16 Bye 11/21 at UCF	#4 Score Def #37 #61 Sks By #6	11/16 Bye 11/23 New Mexico
11/30 at Connecticut	#59 Ypg Diff #9	11/29 at San Jose St
12/7 USF	+10 Total TO's +15	
Net Offense Comp Yds Defense Comp Yds Score Yds FD TO's FD RY-RA YPC Att Pass Sks FD RY-RA YPC Att Pass Sks		Net Offense Comp Yds Defense Comp Yds Score Yds FD TO's FD RY-RA YPC Att Pass Sks FD RY-RA YPC Att Pass Sks
at Fresno St		Rutgers
Norfolk St E Michigan		Cal Poly at Colorado
Arkansas		Boise St
at Bye SMU	S	at Hawaii at Idaho
at Louisville	5	Bye
Bye Houston	jhts vera	UNLV at San Diego St
Temple	ig A Av gs	Nevada
Cincinnati Bye	<u> </u>	at Wyoming Bye
at UCF	Scarlet Knights ers & Team Avera o St Bulldogs	New Mexico
at Connecticut USF	arle R T	at San Jose St
USF	s 8 St	
Average		Average
Conference Away	Rutgers kly Lead	Conference Home
By Game Yardage Leaders Passing Rushing Receiving at Fresno St		By Game Yardage Leaders Passing Rushing Receiving Rutgers
Norfolk St	Rut eekly	Cal Poly
E Michigan Arkansas		at Colorado Boise St
at Bye	≥	at Hawaii
SMU at Louisville		at Idaho Bye
Bye		UNLV
Houston		at San Diego St
Temple Cincinnati		Nevada at Wyoming
Bye	Position by Position Edges	Bye Nou Movins
at UCF at Connecticut	Rutgers Fresno St	at San Jose St
USF	QB/WR vs DB 0.19	
	— 0.35 RB vs LB	
Rutgers Season Leaders	0.84 OL vs DL	Fresno St Season Leaders
Last Four Years Meetings (Last 15 years at PhilSteele.com) Common Foes 2012 Rank Line Score FD Rush Att-Comp-Yds TO's RESULT +PTS +YDS Foe RESULT +PTS +YDS	0.27 DL vs OL	Category Team Margin PHIL'S FORECAST:
YTD: NONE	0.79 LB vs RB	Las Vegas Line Fresno St by 10 Only previous meeting was '08 ssn opener, a Fresno 24-
SI		7 win. FSU has won 13 of 14 home openers. The last time the Scarlet Knights traveled west of Notre Dame
2011 Rank Line Score FD Rush Att-Comp-Yds TO's	DB vs QB/WR 2.20	was in 1999 (at Cal). Rutgers has a slight edge on
2011 Rank Line Score FD Rush Att-Comp-Yds TO's	ST vs ST 0.30	Fresno St by 10.9 detense but Fresno has the offense, S1 and home field edges and only has Cal Poly on deck. RII has just 10 ret
Z	K vs K 0.35	Fresno St by 12.1 st'rs while Fresno has 16 including QB Derek Carr. The
2010 Rank Line Score FD Rush Att-Comp-Yds TO's	K V5 K 0.33	Bulldogs are my No. 1 Non-AQ team and they start off
2010 Rank Line Score FD Rush Att-Comp-Yds TO's	Coaching Staff 0.10	Computer Points
2009 Rank Line Score FD Rush Att-Comp-Yds TO's	2.25 Total 3.15	Fresno St 31-21
Back to Table of Contents	Positional Edge To:	Phil Steele Fresno St by 10 FRESNO ST 31 RUTGERS 21
Back to Table of Contents	Fresno St Bv 0.90	

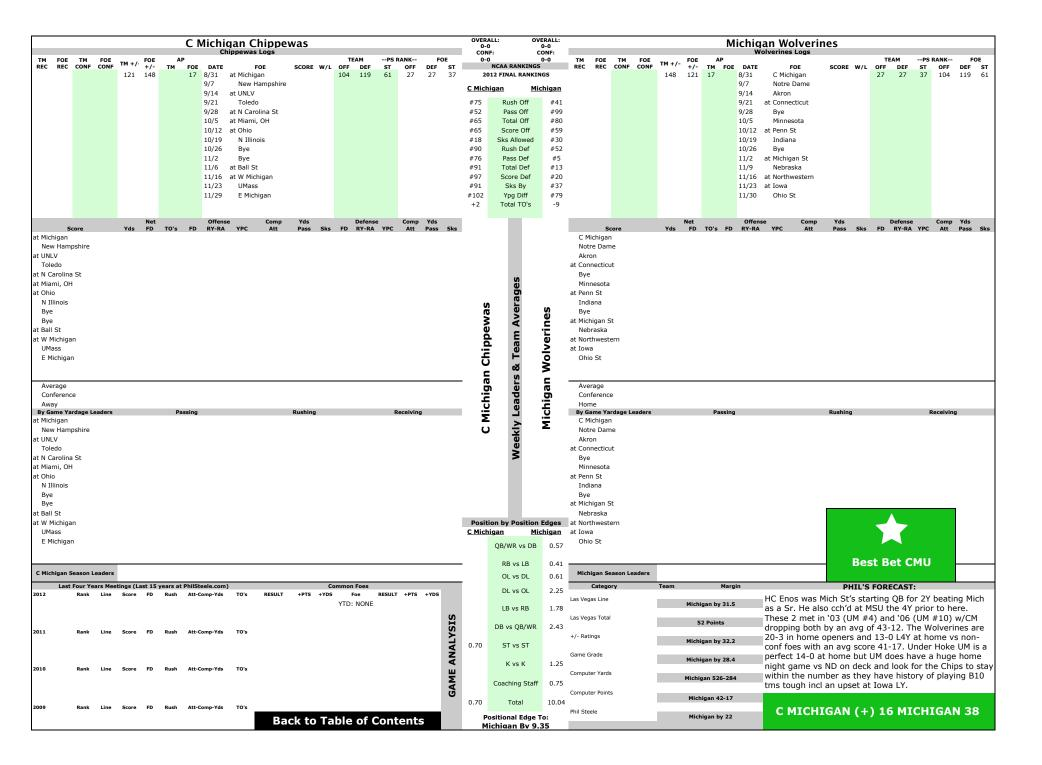
		USC Trojans			OVERALL: 0-0	OVERALL: 0-0				Hav	waii Warrior	s		
TM FOE TM FOE	TM +/· FOE AP		TEAMPS	RANK FOE	CONF: 0-0	CONF: 0-0	TM FOE TN	M FOE	TM +/- FOE	AP	Warriors Logs		TEAM -	PS RANK FOE
REC REC CONF CONF	145 125 24	FOE DATE FOE 8/29 at Hawaii	SCORE W/L OFF DEF ST 9 5 4	OFF DEF ST 109 75 18		A RANKINGS NAL RANKINGS	REC REC COM	NF CONF	125 145	TM FOE DATE 24 8/29	FOE USC	SCORE W/L		ST OFF DEF ST 18 9 5 4
		9/7 Wash St			USC	<u>Hawaii</u>				9/7	at Oregon St			
		9/14 Boston College 9/21 Utah St				tush Off #116				9/14 9/21	Bye at Nevada			
		9/28 at Arizona St				Pass Off #103				9/28	Fresno St			
		10/5 Bye				otal Off #123				10/5	San Jose St			
		10/10 Arizona 10/19 at Notre Dame				core Off #103 s Allowed #120				10/12 10/19				
		10/19 at Notice Dame				ush Def #88				10/19				
		11/1 at Oregon St				ass Def #11				11/2	Utah St			
		11/9 at California 11/16 Stanford				otal Def #41 core Def #108				11/9 11/16	at Navy San Diego St			
		11/23 at Colorado				Sks By #106				11/23				
		11/30 UCLA				pg Diff #46				11/30				
					-2 To	otal TO's -14								
Score	Net Yds FD TO's	Offense Comp FD RY-RA YPC Att	Yds Defense Pass Sks FD RY-RA YPC	Comp Yds Att Pass Sks			Score		Net Yds FD	Offe TO's FD RY-R	nse Comp A YPC Att	Yds Pass Sks	Defense FD RY-RA	Comp Yds YPC Att Pass Sks
at Hawaii							USC							
Wash St Boston College							at Oregon St Bye							
Utah St							at Nevada							
at Arizona St Bye						v)	Fresno St San Jose St							
Arizona						g	at UNLV							
at Notre Dame						Averages	Bye							
Utah at Oregon St						Š	Colorado St Utah St							
at California							at Navy							
Stanford					us	Team	San Diego St							
at Colorado UCLA					ā	ar Te	at Wyoming Army							
OCLA					USC Trojans	త ≥	Ailly							
Average					်ပ္က	Leaders Hawaii	Average							
Conference					ns	ğ A	Conference							
Away By Game Yardage Leaders	Pas	ssing	Rushing I	Receiving	_	r F	Home By Game Yardage	e Leaders		Passing		Rushing		Receiving
at Hawaii						<u>></u>	USC							
Wash St Boston College						X	at Oregon St Bye							
Utah St						Veekly	at Nevada							
at Arizona St						>	Fresno St							
Bye Arizona							San Jose St at UNLV							
at Notre Dame							Bye							
Utah							Colorado St							
at Oregon St at California							Utah St at Navy							
Stanford						y Position Edges	San Diego St							
at Colorado UCLA					USC		at Wyoming							
OCLA					1.69 QB/	WR vs DB	Army							
					- 1.25 RI	B vs LB								
USC Season Leaders					2.61 0	DL vs DL	Hawaii Season	Leaders						
Last Four Years Mee 2012 Rank Line	tings (Last 15 years at	PhilSteele.com) Att-Comp-Yds TO's RESULT	Common Foes +PTS +YDS Foe RESULT	r +PTS +YDS	2.48 DI	L vs OL	Category		Team	Margin		PHIL'S	FORECAST:	
Hawaii 63 USC 1 -42	10 19 32-56 49 20 23-81	39-24-208 -3 41-24-394 3	YTD: NONE		2.49 LE	B vs RB	Las Vegas Line		US	C by 22	USC is a perfect	8-0 in this serie	es winning by	35 ppg. LY USC
				SIS		vs QB/WR	Las Vegas Total		53.	5 Points	jumped out to a	35-0 halftime l	lead with a 32	8-83 yd edge and won r than `12 but unlike
2011 Rank Line	Score FD Rush	Att-Comp-Yds TO's		ANALYSIS		* '	+/- Ratings		US	C by 15	last year is unde	rrated. Hawaii i	is a much stro	nger team in Chow's
				Ž		T vs ST	Game Grade			by 22.5	2nd season going of their OC prior	g from 9 ret st'i	rs to 16, but h	and the shocking loss & 45 pt home losses
2010 Rank Line	Score FD Rush	Att-Comp-Yds TO's		₹	0.75 H	K vs K	Computer Yards				to the two tough	est foes they fa	aced LY and U	SC while they could
USC 14 -21 Hawaii 52.5	49 31 35-246 36 25 29-129	27-20-278 -1 49-27-459 1		GAME	1.15 Coac	ching Staff			USC	467-292	let their foot off	tne gas are full	y capable of a	n easy win.
2009 Rank Line	Score FD Rush			B	13.43	Total 0.00	Computer Points		US	C 40-17				
Kank Line	ocore ro Kush		ck to Table of Con		Positio	nal Edge To:	Phil Steele		US	C by 24		USC 41 I	HAWAII	17
		Ба	ek to rable of coll	CIIC	USC	Bv 13.43								


Second S	63 110 90 69
122 143	63 110 90 69
9/7 Nicholis St 9/1 4 Nicholis St 9/1 4 Nicholis St 9/2 4 Nicholis St 9/2 4 Nicholis St 9/2 4 Nicholis St 9/2 8 Nicholis St 9/2	e Comp Yds
1	
9,28 Kert St 10/5 at Toledo 10/12 Buffalo 10/15 at Toledo 10/15 at Tol	
10/12 Buffalo 10/19 Ball St 10/19 Ba	
10/19 Ball St 10/26 at UMass 11/2 Bye 11/3 Bye 11/2 Bye 11/3 Bye 11/4 Bye 11/5 Bye	
11/2 Bye 11/9 at E Michigan 11/16 C Michigan 11/16 T C Michigan 11/17 Bye #49 Sks By #22 11/17 at Northwestern 11/10 Michigan 11/10 At Nebraska 11/10 At Nebraska 11/10 At Nebraska 11/10 At Nebraska 11/10 Michigan 11/10 At Nebraska 11/10 At Neb	
#63 Total Def #4 #4 #4 #4 #4 #4 #4 #4 #4 #4 #4 #4 #4	
11/16 C Michigan 11/23 Bye 11/26 C Michigan 11/27 Bye 11/28 Bye 11/29 Bye 11/20 Bye	
#63 Ypg Diff #86	
Score Yds FD TO's FD Offense Comp Yds Sks FD RY-RA YPC Att Pass Sks FD	
Score Vds PD TO's FD RY-RA VPC Att Pass Sks	
Score Yds FD TO's FD RY-RA YPC Att Pass Sks	
Nicholls St at Northwestern at Iowa Kent St at Toledo Buffalo Ball St at UMass Bye at E Michigan C Michigan Bye Bye A Wichigan Bye	
at Northwestern at Norwa Kent St at Toledo Buffalo Ball St at UMass Bye at E Michigan C Michigan Bye Bye C Michigan Bye Bye C Michigan Bye	
Kent St at Toledo Buffalo Ball St at UMass Bye C Michigan Bye Bye C Michigan Bye C Michigan Bye C Michigan Bye Bye Bye Michigan at Nebraska at Nebraska at Northwestern	
at Toledo Buffalo Ball St at UMass Bye C Michigan Bye C Michigan Bye C Michigan Bye Michigan Bye C Michigan Bye Michigan Bye C Michigan Bye Michigan Bye A K Mebraska at Nethwestern Minnesota	
Buffalo Ball St at UMass Bye C Michigan Bye	
at UMass Bye C Michigan Bye Bye C Michigan Bye	
C Michigan Bye at Nebraska at Nebraska at Nebraska Minnesta	
C Michigan Bye at Nebraska at Nebraska at Nebraska Minnesta	
Average Conference Away By Game Yardage Leaders Passing Rushing Receiving Average Conference Home By Game Yardage Leaders Passing Rushing Receiving Average Conference Home By Game Yardage Leaders Passing Rushing Rushing	
Average Conference Away By Game Yardage Leaders At Michigan St Mic	
Away By Game Yardage Leaders Passing Rushing Receiving Home By Game Yardage Leaders Passing Rushing Rushing	Receiving
at Michigan St Nicholls St at Northwestern at Northwestern at Northwestern at Northwestern	
de total	
Kent St at Toledo Bye at Iowa	
Buffalo Indiana	
Ball St Purdue	
at UMass Bye Michigan	
at E Michigan Bye	
C Michigan Bye Position by Position Edges at Nebraska W Michigan Michigan St at Northwestern	
QB/WR vs DB 1.13 Minnesota	
RB vs LB 1.87	
W Michigan Season Leaders OL vs DL 1.67 Michigan St Season Leaders	
Last Four Years Meetings (Last 15 years at PhiliSteele.com) Common Foes 2012 Rank Line Score FD Rush Att-Comp-Yds TO's RESULT +PTS +YDS Foe RESULT +PTS +YDS DL vs OL 2.45	
WMU has dropped the L/8 vs Mich Si YTD: NONE 0.23 LB vs RB WMU has dropped the L/8 vs Mich Si straight yr WM's 1st road gm is vs a	
Las Vegas Total MSU has won 14 str home openers to	by 22 ppg. Both
2011 Rank Line Score FD Rush Att-Comp-Yds TO's DB vs QB/WR 1.01 teams are off disappointing yrs but \ +/- Ratings HC and just 12 ret st'rs while Mich S	
Ty Radings Wichigan St by 25.4 Michigan St by 25.4 MSU was 7-0 at home in '11b ut just	
Game Grade Michigan St by 19.9 Dantonio will want to re-establish th	nat home dominance
2010 Rank Line Score FD Rush Att-Comp-vds To's W Michigan 50 14 16 32-85 53-30-238 -1	
W Michigan 50 14 16 32-85 53-30-228 -1 Coaching Staff 2.60 Michigan St 478-231 deck.	
Computer Points Michigan St 31-10	a roungstown St Of
	a roungstown 50 of
2009 Rank Line Score FD Rush Att-Comp-Yds TO's W Michigan ST 14 11 16-94 16-16-117 -1 W Michigan St by 24 Back to Table of Contents 0.23 Total 10.80 MICHIGAN ST 34 W MI Phil Steele Michigan St by 24 Michigan St by 24	•


Part	TM FOE TM F	FOE TM +	/· FOE /· +/- 148	TM FOE	DATE 8/30 at M 9/7 at E	FOE	SCORE W/L		DC DANK		CONF														
124 148	REC REC COMP CO	124	148		8/30 at M 9/7 at E		SCORE W/L						0-0			FOE									
Column C														REC REC	CONF	CONF						SCORE W/L			
Market M					0/14						FAU	. <u>.</u>	1iami												
1973 18 18 1975 18 1975 18 1975 1																					,				
101/12 Merchall 101/																									
March Marc																					-				
11/2 Table Table 11/2 Table Table 11/2 Table Table 11/2 Table Table 11/2 Table 11					10/19 B	Sye					#80	Sks Allowed	#30							10/17	at N Carolina				
11/15 2 11/1																									
## 11/23 Newco St Newco St 11/23 Newco St					11/9 B	Sye					#72									11/9	Virginia Tech				
11/29 FU 11/																									
## Source Vide 10 10 /r 10 10 10 10 10 10 10 10												Ypg Diff													
March Marc											-2	Total TO's	+7												
at Memor, File and Coordinate of Coordinate	Score	Vds		TO's FD											Score				O's FD						
## Modifier Term ## ## ## Modifier Term ## ## Modifier Term ## ## ## Modifier Term ## ## Modifier Term ## ## ## ## ## ## Modifier Term ## ## ## ## ## ## ## ## ## ## ## ## ##	at Miami, Fl	Tua		103 10	KI-KA II	re Au	F 433 3K3	ID KI-KA	ire at	.t F835 3K5				FAU	Score		143	10 10	03 12	KI-KA	ire au	rass Sks	ID KI-KA	ire A	LC F433 3K3
Model Trom at Nice at Nice at Nice at Nice at Nice at Adumn Tutune Upe Nice Arrange Confirmatic Arrange Arrang																									
Machall Bye St Allury Machall Bye St Allury Machall Bye St Allury Bye St S Hiss N Mexico St S FIU Average Conference Average Conference Average Conference By Genery By G														Savannal	h State										
Bye at S Hiss S N Mexico St Fill Fi												Ś			Tock										
Bye at S Hiss S N Mexico St Fill Fi												ge			recit										
Bye at S Hiss S N Mexico St Fill Fi												<u> </u>													
Bye at S Miss S N Mexico St FIU Average Conference Avay By Game Yardage Leaders Passing Rushing Receiving at Mami, Florage Conference Avay By Care Yardage Leaders Passing Rushing Receiving at E Carolina at C												Ž	Ś												
FIU Average Conference Home By Game Yardage Leaders Passing Receiving By Game Yardage Leaders Virginia a Pittsburgh Average Conference Average Conference By Game Yardage Leaders By Game Yardage Leaders Virginia a Pittsburgh Average Conference By Game Yardage Leaders By Game Yardage Leaders Virginia a Pittsburgh Average Conference By Game Yardage Leaders By Game Yardage Leaders Virginia a Pittsburgh Average Conference Average Conference By Game Yardage Leaders By Game Yardage Leaders Virginia a Pittsburgh Average Conference By Game Yardage Leaders Virginia a Pittsburgh Average Conference By Game Yardage Leaders Virginia a Pittsburgh Average Conference By Game Yardage Leaders Virginia a Pittsburgh Average Conference Average Conference By Game Yardage Leaders Virginia a Pittsburgh Average Conference Average Conference By Game Yardage Leaders Virginia a Pittsburgh Average Conference Average Conference By Game Yardage Leaders Virginia a Pittsburgh Average Conference By Game Yardage Leaders Virginia a Pittsburgh Average Conference By Game Yardage Leaders Virginia a Pittsburgh Average Conference Conference Average Conference By Game Yardage Leaders Virginia a Pittsburgh Average Conference Conference Conference Conference Conference Conference Conference Co	Bye													Virginia T											
FIU Average Conference Home By Game Yardage Leaders Passing Receiving By Game Yardage Leaders Virginia a Pittsburgh Average Conference Average Conference By Game Yardage Leaders By Game Yardage Leaders Virginia a Pittsburgh Average Conference By Game Yardage Leaders By Game Yardage Leaders Virginia a Pittsburgh Average Conference By Game Yardage Leaders By Game Yardage Leaders Virginia a Pittsburgh Average Conference Average Conference By Game Yardage Leaders By Game Yardage Leaders Virginia a Pittsburgh Average Conference By Game Yardage Leaders Virginia a Pittsburgh Average Conference By Game Yardage Leaders Virginia a Pittsburgh Average Conference By Game Yardage Leaders Virginia a Pittsburgh Average Conference Average Conference By Game Yardage Leaders Virginia a Pittsburgh Average Conference Average Conference By Game Yardage Leaders Virginia a Pittsburgh Average Conference Average Conference By Game Yardage Leaders Virginia a Pittsburgh Average Conference By Game Yardage Leaders Virginia a Pittsburgh Average Conference By Game Yardage Leaders Virginia a Pittsburgh Average Conference Conference Average Conference By Game Yardage Leaders Virginia a Pittsburgh Average Conference Conference Conference Conference Conference Conference Conference Co											<u>8</u>	ä	g												
Average Conference Away By Game Yardage Leaders Passing Rushing Receiving at Miami, Fl at E Carolina at USF Middle Tenn at Rice at Rice By Bye											≥	Ĕ	Έ		h										
Average Conference Away By Game Yardage Leaders Passing Rushing Receiving at Miami, Fi at E Carolina at USF Middle Tenn at Rice at LUAB Marshall Bye at Valurun Tudane Bye at S Miss TEU FAU FAU FAU FAU Research Leaders FAU Research Leaders FAU Research Leaders FAU Research Leaders FAU Rushing Receiving Rushing Receiving Receiving Receiving Rushing Receiving Receiving Rocelving Receiving Raveling Raveling Raveling Receiving Raveling Raveli											٦	∞	₹												
Away Yerdage Leaders Passing Rushing Receiving at Home, Fl at E Carolina at Carolina at Carolina at Rice at UAB Marchail Bye at Auburn Tuline Bye at S Miss N Mexico St FIU FAU Season Leaders FAU Season Leaders FAU Season Leaders Last Four Years Meetlings (Last 15 years at Philisteele.com) FAU Season Leaders Comment Fees RESULT +PTS +YDS Fore RESULT +PTS +YDS Fore RESULT +PTS +YDS TYD: NONE LB vs RB 2.39 Miaml, Fly 32.5 First meeting between these two schools whose campuses are only 47 miles aparts. FAU has only played	Average										₹	<u>9</u>		Average											
at E Carolina at USF Middle Tenn at Rice at Rice at Rice At Alba Marshall Bye at Auburn Tuliane Bye at S Miss N Mexico St FAU S Mexico St FAU S Miss N Miss N Mexico St FAU S Miss N Mexico St FAU S Miss N Mexico St FAU S Miss N Miss N Mexico St FAU S Miss N Miss N Mexico St FAU S Miss N Miss											ш	ad	Ē		ice										
at USF Middle Tenn at USF Middle Tenn at UAB Marshall Bye at Auburn Tuliane Bye at Auburn Tuliane Bye at S Miss N Mexico St FIU FAU FAU FAU Marshall Bye At S Miss N Mexico St FIU FAU FAU Marshall FIU FAU Marshall Bye At Forest At Florida St Virginia Tech at Florida St Virginia Tech at Plorida St Virginia Tech at Plorida Bye At Rordina Wake Forest At R	By Game Yardage Lead	ders		Passing			Rushing		Receiv	ring		P	Ξ	By Game Y	'ardage L	Leaders			Passing			Rushing		Recei	ving
at Rice at UAB Marshall Bye at Auburn Tulane Bye at S Miss N Mexico St FIU FAU Season Leaders Last Four Years Meetings (Last 15 years at Philisteele.com) Last Four Years Meetings (Last 15 years at Philisteele.com) Last Four Years Meetings (Last 15 years at Philisteele.com) TUD: NONE YD: NONE At USF Georgia Tech Bye at USF Georgia Tech Bye at NCarolina Wake Forest at Florida St Virginia Tech at Virginia Tech at Virginia At Pritisburgh Miami QB/WR vs DB QL vs OL Question Water At Florida St Virginia Tech at Outgrid Tech at Outgrid Tech at Florida St Virginia Tech at Outgrid Tech at Florida St Virginia Tech at Outgrid Tech at Florida St Virgi												>	_												
at Rice at UAB Marshall Bye at Auburn Tulane Bye at S Miss N Mexico St FIU FAU Season Leaders Last Four Years Meetings (Last 15 years at Philisteele.com) Last Four Years Meetings (Last 15 years at Philisteele.com) Last Four Years Meetings (Last 15 years at Philisteele.com) TUD: NONE FAU Season Leaders Position by Position Edges At Duke At Virginia At Pirtsburgh At Pittsburgh Miami Season Leaders DL vs OL LB vs RB 2.39 Miami, Fi by 32.5 First meeting between these two schools whose campuses are only 47 miles apart. FAU has only played	at USF											ğ		Bye											
at Auburn Tulane Bye at Auburn Tulane Bye at Sins N Mexico St FIU FAU Season Leaders Last Four Years Meetings (Last 15 years at PhilSteele.com) Last Four Years Meetings (Last 15 years at PhilSteele.com) VID: NONE Last Four Years Meetings (Last 15 years at PhilSteele.com) VID: NONE LB vs RB 2.39 Miami Season Leaders LB vs RB 2.39 Miami, Fib y 32.5 First meeting between these two schools whose campuses are only 47 miles apart. FAU has only played at N Carolina Wake Forest at Al Circlina Wake Forest at Florida St Virginia Tech at Virginia at Virginia at Pittsburgh Miami Season Leaders DL vs OL 2.76 Category Team Margin PHIL'S FORECAST: Last Vegas Inle Last Vegas Total Last Vegas Total Last Vegas Total												š			h State										
Bye at Auburn Tulane Bye at Silvis N Mexico St FIU FAU Season Leaders Last Four Years Meetings (Last 15 years at PhilSteele.com) Last Four Years Meetings (Last 15 years at PhilSteele.com) Tulane Bye at Nilvis At Florida St Virginia Tech at Virginia at Virginia at Virginia at Virginia at Pittsburgh RB vs LB 2.00 OL vs DL 1.29 Miami Season Leaders DL vs OL 2.76 LB vs RB 2.39 Miami Season Leaders LB vs RB 2.39 Miami Season Leaders LB vs RB 2.39 Miami Fiby 32.5 First meeting between these two schools whose campuses are only 47 miles apart. FAU has only played las Vegas Total At N Carolinia Wake Forest At Florida St Virginia Tech at Virginia at Pittsburgh Miami Season Leaders DL vs OL 2.76 LB vs RB 2.39 Miami Fiby 32.5 First meeting between these two schools whose campuses are only 47 miles apart. FAU has only played															Tech										
at Auburn Tulane Bye at S Miss N Mexico St FIU FAU Season Leaders Last Four Years Meetings (Last 15 years at PhilSteele.com) Last Four Years Meetings (Last 15 years at PhilSteele.com) Vide Forest at Florida St Virginia Tech at Duke at Virginia QB/WR vs DB QB/WR vs D																									
Bye at S Miss N Mexico St FIU FAU Season Leaders Last Four Years Meetings (Last 15 years at PhilSteele.com) Last Four Years Meetings (Last 15 years at PhilSteele.com) Virginia Tech at Duke At Virginia at Pittsburgh RB vs LB 2.00 OL vs DL 1.29 Miami Season Leaders DL vs OL 2.76 LB vs RB 2.39 LB vs RB 2.30 LB vs RB 2.30 LB vs RB 2.30 Miami Season Leaders LB vs RB 2.30 Miami Season Leaders LB vs RB 2.30 LB vs RB 2.30 Miami Season Leaders LB vs RB 2.30 Miami Season Leaders LB vs RB 2.30 Miami Season Leaders LB vs RB 2.30 Miami Fl vy 32.5 First meeting between these two schools whose campuses are only 47 miles apart. FAU has only played las vegas Total LB vs RB 2.30 Miami Season Leaders LB vs RB 2.30 LB vs RB 2.30 Miami Fl vy 32.5 First meeting between these two schools whose campuses are only 47 miles apart. FAU has only played las vegas Total														Wake For	rest										
at S Miss N Mexico St FIU FAU Season Leaders Last Four Years Meetings (Last 15 years at PhilSteele.com) Last Four Years Meetings (Last 15 years at PhilSteele.com) YTD: NONE LB vs RB LB vs RB																									
N Mexico St FIU FAU Season Leaders FAU Season Leaders Last Four Years Meetings (Last 15 years at PhilSteele.com) Last Four Years Meetings (Last 15 years at PhilSteele.com) YTD: NONE LB vs RB YTD: NONE LB vs RB LB vs	· ·										Positi	on by Position	Edges	_	ecn										
FAU Season Leaders Last Four Years Meetings (Last 15 years at PhilSteele.com) Last Four Years Meetings (Last 15 years at PhilSteele.com) Common Foes DL vs DL DL vs DL DL vs DL Last Four Years Meetings (Last 15 years at PhilSteele.com) YTD: NONE LB vs RB LB	N Mexico St													at Virginia											
FAU Season Leaders OL vs DL Last Four Years Meetings (Last 15 years at PhilSteele.com) Rank Line Score FD Rush Att-Comp-Yds TO's RESULT +PTS +YDS FOR RESULT +PTS +YDS YTD: NONE LB vs RB LB vs RB OL vs DL 1.29 Miami Season Leaders DL vs OL 2.76 Category Team Margin PHIL'S FORECAST: Las Vegas Line LB vs RB 2.39 LB vs RB LB vs RB LB vs RB LB vs RB And Line Score FD Rush Att-Comp-Yds TO's RESULT +PTS +YDS FOR RESULT +PTS +YDS YTD: NONE LB vs RB LB vs RB Alticomp-Yds To's Result +PTS +YDS FOR RESULT +PTS +YDS Las Vegas Line Las Vegas Total And Line Score FD Rush Att-Comp-Yds TO's RESULT +PTS +YDS FOR RESULT +PTS +YDS YTD: NONE LB vs RB LB vs RB LB vs RB LB vs RB Alticomp-Yds Total Att-Comp-Yds Total Att-	FIU											QB/WR vs DB	2.00	at Pittsburgi	п										
Last Four Years Meetings (Last 15 years at PhilSteele.com) Rank Line Score FD Rush Att-Comp-Yds TO's RESULT +PTS +YDS Foe RESULT +PTS +YDS YTD: NONE LB vs RB Last Four Years Meetings (Last 15 years at PhilSteele.com) PHIL'S FORECAST: Category Team Margin PHIL'S FORECAST: Last Yegas Line Last Four Years Meetings (Last 15 years at PhilSteele.com) PHIL'S FORECAST: Last Yegas Line Last Yegas Line Last Yegas Line Last Yegas Total Last Yegas Total Accompany According to Part of Par											-	RB vs LB	2.00												
2012 Rank Line Score FD Rush Att-Comp-Yds TO's RESULT +PTS +YDS Foe RESULT +PTS +YDS YTD: NONE Sync FD Rush Att-Comp-Yds TO's RESULT +PTS +YDS Foe RESULT +PTS +YDS Has Vegas Line Las Vegas Line Campuses are only 47 miles apart. FAU has only played Las Vegas Total Las Vegas Line Las Vegas Line Campuses are only 47 miles apart. FAU has only played	FAU Season Leaders	s										OL vs DL	1.29	Miami Se	eason Lea	aders									
Las Vegas Line Las Ve												DL vs OL	2.76	Categ	gory		Team		Margi	in		PHIL'S	FORECAST		
Las Vegas Total Carp NCC transvers a conson propried loss in 1916 vs.	2012 Rank L	Line Scor	e FD	Rush Att-Co	omp-Yds TO	D's RESULT	+PTS +YDS		SULT +P1	TS +YDS				Las Vegas Line	e		,	Miami, F	Fl by 32.5		First meeting l	between the	ese two sch	ools wh	ose
										S		LB vs RB	2.39	Las Vegas Tota	al						campuses are	only 47 mil	es apart. F	AU has	only played
ST vs ST ST vs	2011 Rank L	Line Scor	e FD	Rush Att-Co	omp-Yds TO	D's						DB vs QB/WR	2.49					53.5	Points						
Canes have 18 ret st'rs with much better depth. FAU is										Ę		ST vs ST	0.95	+/- Ratings				Miami, F	Fl by 27.5		bowls are 14-2	2 s/'04 vs n	on-conf in-	state pr	ograms. The
Game Grade Miami, Fi by 14.3 in the 2nd year under Carl Pelini and has 15 ret st'rs.										Ž				Game Grade			,	Miami, F	Fl by 14.3						
2010 Rank Line Score FD Rush Att-Comp-Yds TO's K vs K 0.95 Computer Yards Miami does have a huge game on deck vs Florida but	2010 Rank L	Line Scor	e FD	Rush Att-Co	omp-Yds TO	D's				EA		K vs K	0.95	Computer Yarr	rds										
Coaching Staff 1.35 Miami, FI 582-283 have the significant talent edges to win comfortably.										Σ		Coaching Staff	1.35				M	1iami, Fl	FI 582-283						
0.00 Total 16.18 Miami, Fi 43-14										Ö	0.00	Total	16 19	Computer Poir	nts			Miami,	FI 43-14						
2009 Rank Line Score FD Rush Att-Comp-Yds TO's	2009 Rank L	Line Scor	e FD	Rush Att-Co	omp-Yds TO									Phil Steele							N	1IAMI, F	L 42 F	U 14	
Positional Edge To: Miami, Fl by 28						Ba	ck to Ta	ble of Co	nten	ts		sitional Edge i iami Bv 16.1						Miami,	ri by 28						

				1	Гехаѕ	Tech Re	d Raio	ders					OVER/	0	VERALL: 0-0								SM	1U Musta Mustangs Lo	angs				
TM FOE	TM FO	- TM . /	FOE	AP					TEAM	PS R		DE	CON 0-0	0	CONF: 0-0	TM	FOE	тм	FOE	TM +/	, FOE	AP					TEAM	PS RANI	
REC REC C	CONF CON	F '''' +/	134	TM	FOE DA 8/3		DE	SCORE W/L	OFF DEF 25 47	ST 29	OFF DEF 68 85	ST 22		NCAA RANKING 112 FINAL RANKI	•	REC	REC	CONF	CONF	134	-7-	TM F	OE DAT 8/30			SCORE W/L	OFF DEF 68 85	ST OF 22 2	FF DEF ST 5 47 29
		133	134		9/7		in		25 4/	29	00 03									134	133		9/7	Montana			00 03	22 2	5 47 29
					9/1								exas		<u>SMU</u>								9/14	Bye					
					9/2		St						#89	Rush Off	#96								9/21		.&M				
					9/2 10/								#3 #14	Pass Off Total Off	#63 #93								9/28 10/5						
					10/		:						#21	Score Off	#55								10/3						
					10/		rginia						#37	Sks Allowed	#103								10/19		s				
					10/								#76	Rush Def	#16								10/26						
					11/ 11/								#15 #38	Pass Def Total Def	#115 #64								11/2 11/9		ati				
					11/		50						#93	Score Def	#54								11/16						
					11/	23 Bye							#8	Sks By	#87								11/23						
					11/	28 at Texas							#94	Ypg Diff	#71								11/29		1				
													-13	Total TO's	+14								12/7	UCF					
			Net			fense	Comp	Yds	Defense		Comp Yds										Net		Offe		Comp	Yds	Defens		mp Yds
at SMU	re	Yds	FD	TO's	FD RY	-RA YPC	Att	Pass Sks	FD RY-RA	YPC	Att Pass	Sks				Tov	Sco as Tech			Yds	FD	TO's F	FD RY-R	A YPC	Att	Pass Sks	FD RY-RA	A YPC A	tt Pass Sks
SF Austin																	tana St												
TCU																Bye													
Texas St																at Texa													
at Bye at Kansas														S		at TCU													
Iowa St														ge		Ruto Bye													
at West Virgini	ia												ý			at Men													
at Oklahoma													Raiders	9		Tem													
Oklahoma S Kansas St	St												.⊒	A	S	Bye at Cinc													
Baylor													2	eam	ng		necticut	t											
Bye													_	, e	ā	USF													
at Texas													Red	-	st	at Hou													
													-	- 8	Mustai	UCF													
Average													Tech	ers	_	Ave	rage												
Conference													ř	ž <u>Š</u>	Σ		ference	!											
Away By Game Yard	ago I oadon			Pas	olna			Rushina		D.	eceiving		v	Lead	ร	Hom	ne a me Yar	daga La	andara			Passi	ina			Rushing		Recei	luina
at SMU	age Leauer	5		ras	silig			Rusining		K	eceiving		Texas				as Tech		eauers			Passi	ilig			Rusining		Recei	villg
SF Austin													و	eekly		Mon	tana St	:											
TCU														Ge		Bye													
Texas St at Bye														Š		at Texa at TCU													
at Kansas																Rutg													
Iowa St																Bye													
at West Virgini	ia															at Men													
at Oklahoma Oklahoma S	:+															Tem Bye													
Kansas St																at Cinc													
Baylor														ion by Position		Con	necticut	t											
Bye												I	exas	Tech	<u>SMU</u>	USF													
at Texas												1	1.32	QB/WR vs DB		at Hou													
													1 21	DR vc I R															
Texas Tech Se	seon Lood	re											1.21	RB vs LB		611	IU Seaso	on Lond	lore										
													1.34	OL vs DL					1613										
	our Years M				hilSteele.		RESULT	+PTS +YDS	ommon Foes	DEC!!! -	+PTS +YDS	1	1.27	DL vs OL			Categor	у		Team		Ma	argin				FORECAS		
2012	Rank Line	e Score	FU	Kusn	Act-Comp-	rus IU'S	KESULI	TPIS TYDS	Foe YTD: NONE	RESULT	+715 +YDS					Las Veg	as Line				Texas	Tech by	5.5				ght in this		
												S		LB vs RB	0.00	Las Veg	as Total												getting to last 3 road
														DB vs QB/WR	1.12	Las veg	ua IUIdi				59	.5 Points							L/5 home
2011	Rank Line	e Score	FD	Rush	Att-Comp-	Yds TO's						¥.		/		+/- Rati	ngs				64	MU by 2.8		openers	. Both tr	ms have F	CS teams	on deck	and TT
												ANALYSI	0.17	ST vs ST							51	-1J DY 2.8		returns	13 st'rs	while SML	J has just :	11. These	e two teams
												Z		K vs K	0.55	Game G	rade				Texas	Tech by	7.6				nd TT has		
	Rank Line		FD	Rush		-Yds TO's						Щ		K VS K	0.55	Comput	er Yards										ol's #2 ca		s leader. ded on the
SMU Texas Tech	57 -13		24	31-72	53-34							GAME		Coaching Staff	f 2.25						Texas	Tech 450-	-385	final pos			c game be	ing decic	aca on the
Texas Tech	-13.	s 2/	18	27-109	38-21	-218 -3										Comput	er Points				Texas	s Tech 34-	-28						
2009	Rank Line	Score	FD	Rush	Att-Comp-	Yds TO's						5	5.32	Total	3.93	Phil Stee	ole.								TEV	AS TE	CH 31 S	MII 2	R
							Bac	k to Ta	ble of C	ont	ents			ositional Edge		riii stee	eie e				Texa	s Tech by	/ 3		I L	AS IE	511 31 3)-1U Z	•
													Te	xas Tech Bv	1.39														

					UMa	ss Minutem	nen				OVER 0- COM	0	OVERALL: 0-0 CONF:						,	Wisco	nsin Bad	dgers	5			
TM FOE REC REC	TM FOI	E TM +/	FOE +/-	AP TM F	OE DATI		SCORE W/I	TEAM L OFF DEF	PS R/	NK FOE OFF DEF ST	0-		0-0	TM FOE		FOE CONF		FOE +/-	AP	E DATE	FOE		SCORE W/L	TEAM OFF DEF	PS RAI	NK FOE OFF DEF S
NEC NEC			151		23 8/31	at Wisconsin	SCORE W/	125 124	106	31 33 5		012 FINAL RANK					151			8/31	UMass		SCORE W/E	31 33		125 124 10
					9/7 9/14	Maine at Kansas St					UMa	iss W	<u>lisconsin</u>							9/7 9/14	Tennessee at Arizona St					
					9/21	Vanderbilt					#120 #105	Rush Off Pass Off	#13 #117							9/21 9/28	Purdue at Ohio St					
					9/28 10/5	Bye at Bowling Greer	1				#105	Total Off	#117							10/5	Bye					
					10/12						#126	Score Off	#61 #80							10/12	Northwest	tern				
					10/19 10/26						#98 #118	Sks Allowed Rush Def	#25							10/19 10/26	at Illinois Bye					
					11/2 11/9	N Illinois Bye					#69 #105	Pass Def Total Def	#18 #15							11/2 11/9	at Iowa BYU					
					11/9						#103	Score Def	#17							11/16	Indiana					
						at C Michigan at Ohio					#125 #119	Sks By Ypg Diff	#29 #34							11/23 11/30	at Minnesota Penn St					
					11/20	at Onio					-9	Total TO's	+3							11/30	reilli St					
			Net		Offer			Defense		Comp Yds								et		Offens		Comp	Yds	Defens		omp Yds
at Wisconsin	ore	Yds	FD	TO's	FD RY-R	A YPC Att	Pass Sks	s FD RY-RA	YPC	Att Pass Sk	S			UMass	Score		Yds	FD T	O's FD	RY-RA	YPC	Att	Pass Sks	FD RY-RA	A YPC	Att Pass Sk
Maine														Tenness												
at Kansas St Vanderbilt														at Arizona S Purdue	5t											
Bye												v		at Ohio St												
at Bowling Gr Miami, OH												ages		Bye Northwe	estern											
at Buffalo												<u> </u>		at Illinois												
W Michiga N Illinois	1										9	; Š	ร	Bye at Iowa												
Bye											9	٦	ger	BYU												
Akron at C Michigan											Minitemen	eam	Bad	Indiana at Minnesot	ta											
at Ohio											=	Ė		Penn St												
											Ξ	න ග	sin													
Average													Wisconsin	Average												
Conference Away											N N	aac aac	ŠČ	Conferer Home												
By Game Yar at Wisconsin	dage Leader	s		Pass	ing		Rushing		Re	ceiving	_		⋚	By Game \	Yardage I	Leaders			Passin	g			Rushing		Rec	eiving
Maine												eekly	-	Tenness												
at Kansas St Vanderbilt												ě		at Arizona : Purdue	St											
Bye												>		at Ohio St												
at Bowling Gr Miami, OH														Bye Northwe	estern											
at Buffalo														at Illinois												
W Michiga N Illinois	1													Bye at Iowa												
Bye											B*	ion by Desiri	n Ed	BYU												
Akron at C Michigan											Posit UMa	ion by Positio <u>ss</u> <u>W</u>		Indiana at Minnesol	ta											
at Ohio												QB/WR vs DE		Penn St												
											_	RB vs LB	1.56													
UMass Sea	son Leaders											OL vs DL	2.21	Wisconsin	Season I	Leaders										
Last	our Years M	eetings (L	ast 15 y	ears at Ph	nilSteele.co	m)		Common Foes						Cate	gory		Team		Mar	gin			PHIL'S	FORECAS	T:	
2012	Rank Line	e Score	FD	Rush	Att-Comp-Yd	s TO's RESUL			RESULT	+PTS +YDS		DL vs OL	2.81	Las Vegas Lin				Viecon-	in by 44				Mass is 0-	4 vs B10 1	oes losi	ing by an av
								TID: NONE		v		LB vs RB	3.50	Las Vegas To	stal		W	viscons	ып ву 44.	.5	49-14 but					
2011	Pank !:	e Score	FD	Rush	Att-Comp-Yd	s TO's						DB vs QB/WF	R 1.87	Las vegas 10	ridi			52.5	Points		2 B10 tms					of 334 ypg [.] Randall
2311	NOIN LINE	. score	יטי	vasu 1	-c-comp-fa	. 105				>		ST vs ST	0.71	+/- Ratings			W	Viscons	in by 49	.7						first game h St team
										ON AN A				Game Grade			VA.	Viscone	in by 42.	.6	into Madis	son LY	and nearly	y upset th	e Badge	ers. First
2010	Rank Line	e Score	FD	Rush	Att-Comp-Yd	s TO's				ш		K vs K	0.60	Computer Yai	rds						game for	a new	HC, physi	cal domina	ation up	front and
										AMAR		Coaching Stat	ff 0.75				W	/isconsi	in 609-1	81	FCS Tenn Badgers.	recn (лі иеск ес	quais an ea	asy WIN	ior the
1																										
										ď	0.00	Total	14 74	Computer Poi	ints			Wiscon	nsin 49-3	3						
2009	Rank Line	e Score	FD	Rush .	Att-Comp-Yd		ack to Ta				0.00	Total	14.24	Phil Steele	ints				nsin 49-3 Isin by 40			WIS	CONSI	N 49 U	MASS	3



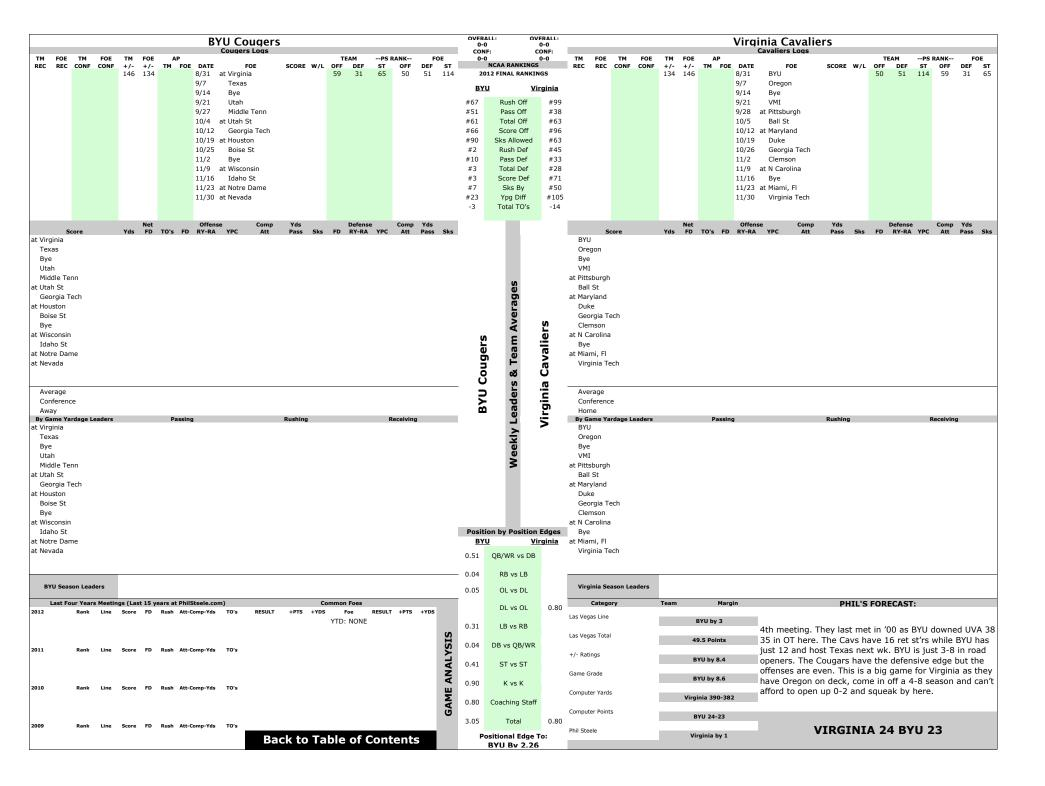




FIU Golden Panthers Golden Panthers Logs	OVERALL: OVERALL: 0-0 0-0 CONF: CONF:	Maryland Terrapins Terrapins Logs
TM FOE TM FOE AP TEAMPS RANK FOE	0-0 0-0	TM FOE TM FOE TM FOE AP TEAMPS RANK FOE
REC REC CONF CONF +/- +/- TM FOE DATE FOE SCORE W/L OFF DEF ST OFF DEF ST	NCAA RANKINGS	REC REC CONF CONF +/- +/- TM FOE DATE FOE SCORE W/L OFF DEF ST OFF DEF ST
120 136 8/31 at Maryland 112 113 101 92 57 84	2012 FINAL RANKINGS	136 120 8/31 FIU 92 57 84 112 113 101
9/7 UCF	FIU Maryland	9/7 Old Dominion
9/14 Bethune-Cookma		9/14 at Connecticut
9/21 at Louisville	#83 Rush Off #117	
9/28 Bye 10/5 at S Miss	#57 Pass Off #106 #78 Total Off #125	
10/12 UAB	#85 Score Off #110	
	#109 Sks Allowed #115	
10/26 La Tech	#37 Rush Def #27	
	#101 Pass Def #30	
11/9 at Middle Tenn	#68 Total Def #21	
11/16 at UTEP	#92 Score Def #56	
11/23 Marshall	#79 Sks By #97	
11/29 at FAU	#76 Ypg Diff #46	
	-4 Total TO's -10	
Net Offense Comp Yds Defense Comp Yds		Net Offense Comp Yds Defense Comp Yds
Score Yds FD TO's FD RY-RA YPC Att Pass Sks FD RY-RA YPC Att Pass Sks at Maryland		Score Yds FD TO's FD RY-RA YPC Att Pass Sks FD RY-RA YPC Att Pass Sks FIU
ac na year		Old Dominion
Bethune-Cookma		at Connecticut
at Louisville		West Virginia
Bye		Bye
at S Miss	S	at Florida St
UAB	ğ	Virginia
Bye	erages	at Wake Forest
La Tech	S <u>e</u> S	Clemson
E Carolina	A A	at Bye
at Middle Tenn	the n A	Syracuse
at UTEP	eam eam	at Virginia Tech
Marshall	Panthers Team Ave errapins	Boston College
at FAU		at N Carolina St
	- w	
	de la de	
Average	a e	Average
Conference	:U Golden Leaders & laryland T	Conference
Away By Game Yardage Leaders Passing Rushing Receiving	ar Le	Home By Game Yardage Leaders Passing Rushing Receiving
at Maryland	FIU Iy Le Mar	FIU
UCF	FI Weekly M	Old Dominion
Bethune-Cookmi	Ť	at Connecticut
at Louisville	Ð	West Virginia
Bye	>	Bye
at S Miss		at Florida St
UAB		Virginia
Вуе		at Wake Forest
La Tech		Clemson
E Carolina		at Bye
at Middle Tenn		Syracuse
at UTEP	Position by Position Edges	
Marshall	FIU Maryland	
at FAU	0.26 QB/WR vs DB	at N Carolina St
	0.48 RB vs LB	
FIU Season Leaders	01 1 07	Maryland Season Leaders
	OL vs DL 1.87	
Last Four Years Meetings (Last 15 years at PhilSteele.com) Common Foes	DL vs OL 0.02	Category Team Margin PHIL'S FORECAST:
2012 Rank Line Score FD Rush Att-Comp-Yds TO's RESULT +PTS +YDS Foe RESULT +PTS +YDS	2235 62 0.02	Las Venas Line
YTD: NONE	LB vs RB 1.33	Maryland by 20 Tour til file Lot. On is 3-0 file a 42-20 will in
v	1.55	their L/gill (10). On is 14-1 in nome openers with 7 st
I II.	DB vs QB/WR 1.75	49.5 Points Wins by 16 ppg. MD came up 2 wins short or a bowl but
2011 Rank Line Score FD Rush Att-Comp-Yds TO's		+/- Ratings Should be one of the most improved teams in the country
FIU 44.5 28 28 40-117 58-35-355 -2	0.66 ST vs ST	Maryland by 19.3 this year as they were down to a LB playing QB their last
Maryland -12 42 15 28-169 27-18-250 2		Game Grade 4 games of `12. FIU has a new HC and just 8 ret st'rs as
2010 Rank Line Score FD Rush Att-Comp-Yds TO's	K vs K 1.06	they are one of the least exp'd teams in the country.
2010 Rank Line Score FD Rush Att-Comp-Yds TO's		Computer Yards Look for the Terps to make a statement in the opener
<u> </u>	Coaching Staff 1.55	that they are a bowl contender.
4		
Name		Computer Points Maryland 38-17
2009 Rank Line Score FD Rush Att-Comp-Yds TO's	1.41 Total 7.58	Maryland 38-17
2009 Rank Line Score FD Rush Att-Comp-Yds TO's	1.41 Total 7.58	Maryland 38-17 Phil Steele MARYLAND 38 FTIL 14
		Maryland 38-17

N Illinois Huskies Huskies Logs	0-0	ERALL: 0-0	Iowa Hawkeyes	
TM FOE TM FOE TM FOE AP		ONF: 0-0 TM FOE TM FOE	Hawkeyes Logs E TM FOE AP TEAMPS RAI	NK FOE
REC REC CONF CONF +/- +/- TM FOE DATE FOE SCORE W/L		REC REC CONF CONF	IF +/- +/- TM FOE DATE FOE SCORE W/L OFF DEF ST C	OFF DEF ST
137 137 8/31 at Iowa 9/7 Bye	46 79 9 93 50 31 2012 FINAL RANKIN	iGS		46 79 9
9/7 Bye 9/14 at Idaho	N Illinois I	owa	9/7 Missouri St 9/14 at Iowa St	
9/21 E Illinois	#12 Rush Off	#105	9/21 W Michigan	
9/28 at Purdue	#64 Pass Off	#104	9/28 at Minnesota	
10/5 at Kent St	#21 Total Off	#119	10/5 Michigan St	
10/12 Akron	#14 Score Off	#114	10/12 Bye	
10/19 at C Michigan	#27 Sks Allowed	#51	10/19 at Ohio St	
10/26 E Michigan 11/2 at UMass	#48 Rush Def #50 Pass Def	#64 #45	10/26 Northwestern 11/2 Wisconsin	
11/2 at Olliass 11/9 Bye	#40 Total Def	#50	11/9 at Purdue	
11/13 Ball St	#21 Score Def	#33	11/16 Bye	
11/20 at Toledo	#17 Sks By	#104	11/23 Michigan	
11/26 at W Michigan	#9 Ypg Diff	#116	11/29 at Nebraska	
	+7 Total TO's	+12		
Net Offense Comp Yds	Defense Comp Yds		Net Offense Comp Yds Defense Co	omp Yds
Score Yds FD TO's FD RY-RA YPC Att Pass Sks	FD RY-RA YPC Att Pass Sks	Score	Yds FD TO's FD RY-RA YPC Att Pass Sks FD RY-RA YPC	
at Iowa Bye		N Illinois Missouri St		
at Idaho		at Iowa St		
E Illinois		W Michigan		
at Purdue		at Minnesota		
at Kent St	S	Michigan St		
Akron	б	Bye		
at C Michigan		at Ohio St		
E Michigan at UMass	es Averages	Northwestern Wisconsin		
Bye	<u> </u>	at Purdue		
Ball St	Ž Ē			
at Toledo	Huski	Bye Michigan		
at W Michigan	로 트	at Nebraska		
	<u>.თ</u> ფ			
Average	Receiving Receiving	Average		
Conference	트	10		
Away	ğ 🗏	Conference Home		
By Game Yardage Leaders Passing Rushing	N Illinois Huskies Leaders & Team Av	By Game Yardage Leaders	s Passing Rushing Reco	eiving
at Iowa	l eekly	N Illinois		
Bye at Idaho	¥	Missouri St at Iowa St		
	9	W Michigan		
	Š	•		
E Illinois		at Milliesota		
		at Minnesota Michigan St		
E Illinois at Purdue at Kent St Akron		Michigan St Bye		
E Illinois at Purdue at Kent St Akron at C Michigan		Michigan St Bye at Ohio St		
E Illinois at Purdue at Kent St Akron at C Michigan E Michigan		Michigan St Bye at Ohio St Northwestern		
E Illinois at Purdue at Kent St Akron at C Michigan E Michigan at UMass		Michigan St Bye at Ohio St Northwestern Wisconsin		
E Illinois at Purdue at Kent St Akron at C Michigan E Michigan at UMass Bye	Position by Position	Michigan St Bye at Ohio St Northwestern Wisconsin at Purdue		
E Illinois at Purdue at Kent St Akron at C Michigan E Michigan at UMass	Position by Position N Illinois I	Michigan St Bye at Ohio St Northwestern Wisconsin at Purdue		
E Illinois at Purdue at Kent St Akron at C Michigan E Michigan at UMass Bye Ball St	N Illinois I	Michigan St Bye at Ohio St Northwestern Wisconsin at Purdue Edges Bye	*	
E Illinois at Purdue at Kent St Akron at C Michigan E Michigan at UMass Bye Ball St at Toledo		Michigan St Bye at Ohio St Northwestern Wisconsin at Purdue Edges Bye Michigan	*	
E Illinois at Purdue at Kent St Akron at C Michigan E Michigan at UMass Bye Ball St at Toledo	N Illinois I	Michigan St Bye at Ohio St Northwestern Wisconsin at Purdue Edges Bye Michigan	Best Bet UI	
E Illinois at Purdue at Kent St Akron at C Michigan E Michigan at UMass Bye Ball St at Toledo	N Illinois I. 1.22 QB/WR vs DB RB vs LB	Michigan St Bye at Ohio St Northwestern Wisconsin at Purdue Edges Bye OWA Michigan at Nebraska	Best Bet UI	
E Illinois at Purdue at Kent St Akron at C Michigan E Michigan at UMass Bye Ball St at Toledo at W Michigan	N Illinois I 1.22 QB/WR vs DB RB vs LB 0.99 OL vs DL	Michigan St Bye at Ohio St Northwestern Wisconsin at Purdue Edges Bye Michigan at Nebraska 1.18 Iowa Season Leaders		
E Illinois at Purdue at Kent St Akron at C Michigan E Michigan at UMass Bye Ball St at Toledo at W Michigan N Illinois Season Leaders Last Four Years Meetings (Last 15 years at PhilSteele.com) Co	N. Illinois I.	Michigan St Bye at Ohio St Northwestern Wisconsin at Purdue Edges Bye Michigan at Nebraska 1.18 Iowa Season Leaders Category	Team Margin PHIL'S FORECAST:	L
E Illinois at Purdue at Kent St Akron at C Michigan E Michigan at UMass Bye Ball St at Toledo at W Michigan N Illinois Season Leaders Last Four Years Meetings (Last 15 years at PhilSteele.com) Co	N. Illinois I.	Michigan St Bye at Ohio St Northwestern Wisconsin at Purdue Bye Michigan at Nebraska 1.18 Iowa Season Leaders Category Las Vegas Line	Team Margin PHIL'S FORECAST: LY after Iowa's come from behind win, the so	
E Illinois at Purdue at Kent St Akron at C Michigan E Michigan at UMass Bye Ball St at Toledo at W Michigan N Illinois Season Leaders Last Four Years Meetings (Last 15 years at PhilSteele.com) Co 2012 Rank Line Score FD Rush Att-Comp-Yds TO's RESULT +PTS +YDS	N Illinois I	Michigan St Bye at Ohio St Northwestern Wisconsin at Purdue Bye owa Michigan at Nebraska 1.18 Iowa Season Leaders Category Las Vegas Line 1.11	Team Margin PHIL'S FORECAST: LY after Iowa's come from behind win, the se in opposite directions for the tms as NIU end	led up in the
E Illinois at Purdue at Kent St Akron at C Michigan E Michigan at UMass Bye Ball St at Toledo at W Michigan N Illinois Season Leaders Last Four Years Meetings (Last 15 years at PhilSteele.com) Col 2012 Rank Line Score FD Rush Att-Comp-Yds TO's RESULT +PTS +YDS Iowa -9 18 23 49-139 33-21-129 1 N Illinois 49.5 17 12 36-147 16-6-54 -1	NIIII S	Michigan St Bye at Ohio St Northwestern Wisconsin at Purdue Bye Michigan at Nebraska 1.18 Iowa Season Leaders Category Las Vegas Line	Team Margin PHIL'S FORECAST: LY after Iowa's come from behind win, the sin opposite directions for the tms as NIU end 53 Points Orange Bowl and Iowa missed a bowl for the	ed up in the first time
E Illinois at Purdue at Kent St Akron at C Michigan E Michigan at UMass Bye Ball St at Toledo at W Michigan N Illinois Season Leaders Last Four Years Meetings (Last 15 years at PhilSteele.com) Co 2012 Rank Line Score FD Rush Att-Comp-Yds T0's RESULT +PTS +YDS Iowa -9 18 23 49-139 33-21-129 1	NIIII S	Michigan St Bye at Ohio St Northwestern Wisconsin at Purdue Bye OWA Michigan at Nebraska 1.18 Iowa Season Leaders Category Las Vegas Line 1.11 Las Vegas Total	Team Margin PHIL'S FORECAST: LY after Iowa's come from behind win, the sin opposite directions for the tms as NIU end Orange Bowl and Iowa missed a bowl for the s/'07. They've played 3 times s/'06 with NIU	led up in the first time losing by
E Illinois at Purdue at Kent St Akron at C Michigan E Michigan At UMass Bye Ball St at Toledo at W Michigan N Illinois Season Leaders Last Four Years Meetings (Last 15 years at PhilSteele.com) Co Column	NIIII S	Michigan St Bye at Ohio St Northwestern Wisconsin at Purdue Bye owa Michigan at Nebraska 1.18 Iowa Season Leaders Category Las Vegas Line 1.11	Team Margin PHIL'S FORECAST: LY after Iowa's come from behind win, the set in opposite directions for the tms as NIU end 53 Points Orange Bowl and Iowa missed a bowl for the s/'07. They've played 3 times s/'06 with NIU Iowa by 4.4 10, 13 and 1 pt. The Hawkeyes have won 12	ed up in the first time losing by straight ssn
E Illinois at Purdue at Kent St Akron at C Michigan E Michigan At UMass Bye Ball St at Toledo at W Michigan N Illinois Season Leaders Last Four Years Meetings (Last 15 years at PhilSteele.com) Co Column	NIIII S	Michigan St Bye at Ohio St Northwestern Wisconsin at Purdue Bye OWA Michigan at Nebraska 1.18 Iowa Season Leaders Category Las Vegas Line 1.11 Las Vegas Total	Team Margin PHIL'S FORECAST: LY after Iowa's come from behind win, the se in opposite directions for the tms as NIU enc 53 Points Orange Bowl and Iowa missed a bowl for the s/'07. They've played 3 times s/'06 with NIU 10wa by 4.4 10, 13 and 1 pt. The Hawkeyes have won 12 openers. This is a Big Ten team that will play	ed up in the first time losing by straight ssn
E Illinois at Purdue at Kent St Akron at C Michigan E Michigan at UMass Bye Ball St at Toledo at W Michigan N Illinois Season Leaders Last Four Years Meetings (Last 15 years at PhilSteele.com) 2012 Rank Line Score FD Rush Att-Comp-Yds TO's RESULT +PTS +YDS Iowa -9 18 23 49-139 33-21-129 1 N Illinois 49.5 17 12 36-147 16-6-54 -1 2011 Rank Line Score FD Rush Att-Comp-Yds TO's	NIIII S	Michigan St Bye at Ohio St Northwestern Wisconsin at Purdue Bye OWA Michigan at Nebraska 1.18 Iowa Season Leaders Category Las Vegas Line 1.11 Las Vegas Total +/- Ratings Game Grade	Team Margin PHIL'S FORECAST: LY after Iowa's come from behind win, the se in opposite directions for the tms as NIU end 53 Points Orange Bowl and Iowa missed a bowl for the s/'07. They've played 3 times s/'06 with NIU Iowa by 4.4 10, 13 and 1 pt. The Hawkeyes have won 12 openers. This is a Big Ten team that will play game against a MAC foe with only Missouri S	led up in the first time losing by straight ssn van "A" of on deck. It
E Illinois at Purdue at Kent St Akron at C Michigan E Michigan at UMass Bye Ball St at Toledo at W Michigan N Illinois Season Leaders Last Four Years Meetings (Last 15 years at PhilSteele.com) 2012 Rank Line Score FD Rush Att-Comp-Yds TO's RESULT +PTS +YDS Iowa -9 18 23 49-139 33-21-129 1 N Illinois 49.5 17 12 36-147 16-6-54 -1 2011 Rank Line Score FD Rush Att-Comp-Yds TO's	NIIII S	Michigan St Bye at Ohio St Northwestern Wisconsin at Purdue Bye OWA Michigan at Nebraska 1.18 Iowa Season Leaders Category Las Vegas Line 1.11 Las Vegas Total +/- Ratings	Team Margin PHIL'S FORECAST: LY after Iowa's come from behind win, the so in opposite directions for the tms as NIU enc. 53 Points Orange Bowl and Iowa missed a bowl for the s/'07. They've played 3 times s/'06 with NIU 10, 13 and 1 pt. The Hawkeyes have won 12 openers. This is a Big Ten team that will play game against a MAC foe with only Missouri S will also be Northern's "A" game with a bye of the signal of the si	ed up in the first time losing by straight ssn an "A" on deck. It on deck and
E Illinois at Purdue at Kent St Akron at C Michigan E Michigan at UMass Bye Ball St at Toledo at W Michigan N Illinois Season Leaders Last Four Years Meetings (Last 15 years at PhilSteele.com) 2012 Rank Line Score FD Rush Att-Comp-Yds TO's RESULT +PTS +YDS Iowa -9 18 23 49-139 33-21-129 1 N Illinois 49.5 17 12 36-147 16-6-54 -1 2011 Rank Line Score FD Rush Att-Comp-Yds TO's	NIIII S	Michigan St Bye at Ohio St Northwestern Wisconsin at Purdue Bye OWA Michigan at Nebraska 1.18 Iowa Season Leaders Category Las Vegas Line 1.11 Las Vegas Total +/- Ratings Game Grade Computer Yards	Team Margin PHIL'S FORECAST: LY after Iowa's come from behind win, the srin opposite directions for the tms as NIU end orange Bowl and Iowa missed a bowl for the s/'07. They've played 3 times s/'06 with NIU Iowa by 4.4 10, 13 and 1 pt. The Hawkeyes have won 12 openers. This is a Big Ten team that will play Iowa by 5.6 will also be Northern's "A" game with a bye will also be Northern's "A" game with a bye Iowa 439-379 no other big game until 4 wks from now. Iow	ed up in the first time losing by straight ssn / an "A" it on deck. It on deck and // a has the
E Illinois at Purdue at Kent St Akron at C Michigan E Michigan at UMass Bye Ball St at Toledo at W Michigan N Illinois Season Leaders Last Four Years Meetings (Last 15 years at PhilSteele.com) 2012 Rank Line Score FD Rush Att-Comp-Yds TO's RESULT +PTS +YDS Iowa -9 18 23 49-139 33-21-129 1 N Illinois 49.5 17 12 36-147 16-6-54 -1 2011 Rank Line Score FD Rush Att-Comp-Yds TO's	NIIII S	Michigan St Bye at Ohio St Northwestern Wisconsin at Purdue Bye OWA Michigan at Nebraska 1.18 Iowa Season Leaders Category Las Vegas Line 1.11 Las Vegas Total +/- Ratings Game Grade Computer Yards 1.90	Team Margin PHIL'S FORECAST: LY after Iowa's come from behind win, the se in opposite directions for the tms as NIU end 53 Points Orange Bowl and Iowa missed a bowl for the s/'07. They've played 3 times s/'06 with NIU 10wa by 4.4 10, 13 and 1 pt. The Hawkeyes have won 12 openers. This is a Big Ten team that will play game against a MAC foe with only Missouri S will also be Northern's "A" game with a bye of the sig game until 4 wks from now. Iow better defense and the home edge and look	led up in the first time losing by straight ssn an "A" to n deck. It on deck and a has the for them to
E Illinois at Purdue at Kent St	N. Illinois 1.22 QB/WR vs DB	Michigan St Bye at Ohio St Northwestern Wisconsin at Purdue Bye OWA Michigan at Nebraska 1.18 Iowa Season Leaders Category Las Vegas Line 1.11 Las Vegas Total +/- Ratings Game Grade Computer Yards 1.90 Computer Points	Iowa by 3 LY after Iowa's come from behind win, the so in opposite directions for the tms as NIU end of the solution of the s	led up in the first time losing by straight ssn an "A" to n deck. It on deck and a has the for them to
E Illinois at Purdue at Kent St Akron at C Michigan E Michigan at UMass Bye Ball St at Toledo at W Michigan N Illinois Season Leaders Last Four Years Meetings (Last 15 years at PhilSteele.com) 2012 Rank Line Score FD Rush Att-Comp-Yds TO's RESULT +PTS +YDS Iowa -9 18 23 49-139 33-21-129 1 N Illinois 49.5 17 12 36-147 16-6-54 -1 2011 Rank Line Score FD Rush Att-Comp-Yds TO's	NIIII S	Michigan St Bye at Ohio St Northwestern Wisconsin at Purdue Bye OWA Michigan at Nebraska 1.18 Iowa Season Leaders Category Las Vegas Line 1.11 Las Vegas Total +/- Ratings Game Grade Computer Yards 1.90 Computer Points 4.56	Team Margin PHIL'S FORECAST: LY after Iowa's come from behind win, the se in opposite directions for the tms as NIU end Orange Bowl and Iowa missed a bowl for the s/'07. They've played 3 times s/'06 with NIU Iowa by 4.4 10, 13 and 1 pt. The Hawkeyes have won 12 openers. This is a Big Ten team that will play Iowa by 5.6 game against a MAC foe with only Missouri S will also be Northern's "A" game with a bye of the big game until 4 wks from now. Iow better defense and the home edge and look bounce back from a poor season with a big work.	led up in the first time losing by straight ssn an "A" it on deck. It on deck and wa has the for them to vin.
E Illinois at Purdue at Kent St Akron at C Michigan E Michigan at UMass Bye Ball St at Toledo at W Michigan N Illinois Season Leaders Last Four Years Meetings (Last 15 years at Philisteele.com) Co 2012 Rank Line Score FD Rush Att-Comp-Yds TO's RESULT +PTS +YDS Iowa -9 18 23 49-139 33-21-129 1 N Illinois 49.5 17 12 36-147 16-6-54 -1 2011 Rank Line Score FD Rush Att-Comp-Yds TO's 2010 Rank Line Score FD Rush Att-Comp-Yds TO's	NIIIInois 1	Michigan St Bye at Ohio St Northwestern Wisconsin at Purdue Bye OWA Michigan at Nebraska 1.18 Iowa Season Leaders Category Las Vegas Line 1.11 Las Vegas Total +/- Ratings Game Grade Computer Yards 1.90 Computer Points 4.56 Phil Steele	Iowa by 3 LY after Iowa's come from behind win, the so in opposite directions for the tms as NIU end of the solution of the s	led up in the first time losing by straight ssn an "A" it on deck. It on deck and wa has the for them to vin.
E Illinois at Purdue at Kent St Akron at C Michigan E Michigan at UMass Bye Ball St at Toledo at W Michigan N Illinois Season Leaders Last Four Years Meetings (Last 15 years at PhilSteele.com) Co 2012 Rank Line Score FD Rush Att-Comp-Yds T0's RESULT +PTS +YDS N Illinois 49.5 17 12 36-147 16-6-54 -1 2011 Rank Line Score FD Rush Att-Comp-Yds T0's	NIIIInois 1	Michigan St Bye at Ohio St Northwestern Wisconsin at Purdue Bye OWA Michigan at Nebraska 1.18 Iowa Season Leaders Category Las Vegas Line 1.11 Las Vegas Total +/- Ratings Game Grade Computer Yards 1.90 Computer Points 4.56 Phil Steele	Team Margin PHIL'S FORECAST: LY after Iowa's come from behind win, the se in opposite directions for the tms as NIU end Orange Bowl and Iowa missed a bowl for the s/'07. They've played 3 times s/'06 with NIU 10, 13 and 1 pt. The Hawkeyes have won 12 openers. This is a Big Ten team that will play ame against a MAC foe with only Missouri's will also be Northern's "A" game with a bye of the will also be Northern's "A" game with a bye of the will also be no other big game until 4 wks from now. Iow better defense and the home edge and look bounce back from a poor season with a big will low 27-23	led up in the first time losing by straight ssn an "A" it on deck. It on deck and wa has the for them to vin.

		Temple					OVERA 0-0		ERALL: 0-0						Not	re Da	ame Figh	nting Iris	h				
TM FOE TM FO		AP			RANK	FOE	CONF 0-0		ONF: 0-0	TM FO		FOE	тм		AP					TEAM	PS RAN		FOE
REC REC CONF COR	IF +/- +/- TM 125 148	FOE DATE F 14 8/31 at Notre		OFF DEF ST 120 108 124		EF ST 6 54		NCAA RANKINGS 12 FINAL RANKIN		REC RE	C CONF	CONF	+/- 148		TM FOE	8/31	FOE Temple	SCORE	W/L OI	FF DEF .8 6			EF ST 08 124
		9/7 Houst														9/7	at Michigan						
		9/14 Fordha	am				Temp		e Dame							9/14	at Purdue						
		9/21 Bye 9/28 at Idaho					#31 #122	Rush Off Pass Off	#38 #73							9/21 9/28	Michigan S Oklahoma	St					
		10/5 Louisv	ille				#111	Total Off	#55							10/5	Arizona St						
		10/11 at Cincin	nati				#87	Score Off	#81							10/12							
		10/19 Army					#43	Sks Allowed	#30							10/19							
		10/26 at SMU 11/2 at Rutger	's				#103 #70	Rush Def Pass Def	#11 #25							11/2	at Air Force Navy						
		11/9 Bye					#93	Total Def	#7							11/9	at Pittsburgh						
		11/16 UCF					#89	Score Def	#2							11/16							
		11/23 Conne 11/30 at Memp					#116 #63	Sks By Ypg Diff	#15 #23							11/23	BYU at Stanford						
		11/30 at Hemp	115				-2	Total TO's	+8							11/30	at Stariloru						
Score	Net Yds FD TO's	Offense s FD RY-RA YPC	Comp Yds Att Pass Sks	Defense FD RY-RA YPC		'ds ass Sks					Score			Net FD	TO's FD	Offen RY-RA		omp Yds Att Pass	Sks F	Defense D RY-RA		omp Yd Att Pa:	ds ss Sks
at Notre Dame										Temple													
Houston Fordham										at Michigar at Purdue	1												
Bye										Michigar	n St												
at Idaho								"		Oklahon													
Louisville								<u>8</u>	_	Arizona St													
at Cincinnati Army								9	동	Bye USC													
at SMU								Averages	Irish	at Air Force	е												
at Rutgers								ĕ	_	Navy													
Bye UCF							<u> </u>	E	_⊑′	at Pittsburg	gh												
Connecticut							Owls	eam	Fighting	Bye BYU													
at Memphis							0	Ĕ	<u>6</u>	at Stanford	i												
							emple																
Average							5	. <u>S</u>	၅	Average	1												
Conference							e		a	Confere													
Away		Passing	Rushing		Receiving		-	Leaders	۵	Home	V				Passin	_		Rushing			D	eiving	
By Game Yardage Leade at Notre Dame	s	Passing	Kusning		Receiving				อ	By Game ' Temple	rardage i	Leaders			Passin	ig		Kusning			Rece	eiving	
Houston								eekly	0	at Michigan	n												
Fordham Bye								G	ž	at Purdue Michigar	. C+												
at Idaho								Š		Oklahon													
Louisville										Arizona St													
at Cincinnati										Bye													
Army at SMU										USC at Air Force	۵												
at Rutgers										Navy	-												
Bye										at Pittsburg	gh												
UCF Connecticut							Position Temp	on by Position I	Edges e Dame	Bye BYU													
at Memphis							remp			at Stanford	i												
·								QB/WR vs DB	1.91														
	_							RB vs LB	2.22														
Temple Season Leaders								OL vs DL	2.02	Notre Dam	e Season	Leaders											
Last Four Years Med	tings (Last 15 years	at PhilSteele com)		ommon Foes				OL 13 DL		Cate	gory		Team		Mar	ain		P.I.	III'E EA	RECAST:			
2012 Rank Lin			RESULT +PTS +YDS		T +PTS +	YDS		DL vs OL	2.36				realli		mar	9.11		PH	IL 5 FC	RECAST:			
				YTD: NONE				LB vs RB	0.96	Las Vegas Lir	ie			Notre	Dame by 3	30		g. LY in ND's					
						S				Las Vegas To	tal				3 Points			Bend was 23 a td or less.					
2011 Rank Lin	e Score FD Rush	h Att-Comp-Yds TO's				SI		DB vs QB/WR						53	FUIATS			a to or less. ne in 5 yrs th					
						בַ		ST vs ST	0.98	+/- Ratings			ı	Notre D	Dame by 2	6.9	Villanova. T	Γemple has g	one 0-4	away vs r	anked t	teams l	losing
						Z Z		31 48 31		Game Grade			-					and outgaine at is switchin					
2010 Rank Lin	e Score FD Rust	h Att-Comp-Yds TO's				₹		K vs K	1.95					votre D	Dame by 3	1.6	more passii	ng into a teai	n that h	as lived o	n the g	round.	He will
						GAME ANALYSIS				Computer Ya	rds		N	otre D	ame 558-:	171		against one e most storie					
						Ă		Coaching Staff		Computer Po	ints						pernaps the	= most storie	u biace i	iii coilege	IUULDAII	١.	
						G	0.00	Total	17.85	computer P0	iiit5			Notre	Dame 40-	-6							
2009 Rank Lin	Score FD Rush	h Att-Comp-Yds TO's								Phil Steele				N-7	D 1	16	N	NOTRE D	AME	42 TE	MPL	E 6	
			Back to Ta	ble of Con	tents			sitional Edge T e Dame Bv 1	o:					Notre	Dame by 3	36							
							.,,	- Dunie DV I.	. 103														



	Virgin	nia Tech Ho	kies				0)-O	ERALL: 0-0					Al		na Crims		le			
	TM FOE AP	Hokies Logs		TEAM	PS RANK	FOE)-O	ONF: 0-0	TM FOE	TM FO	Е ТМ	FOE	AP	Cr	imson Tide L	.ogs		TEAM	PS RAI	NK FO
REC REC CONF CONF +/	-/- +/- TM FOE DATE	FOE	SCORE W/L	OFF DEF #N/A #N/A	ST OF		ST 21 2	NCAA RANKINGS 2012 FINAL RANKIN		REC REC	CONF CON	IF +/-	+/-	TM FOE		FOE Virginia Tech		RE W/L	OFF DEF		OFF DEF 43 8
# IN	N/A 159 1 8/31 9/7	Alabama W Carolina		#N/A #N/A	#N/A 3	3 3 3						159	144	1	8/31 9/7	Bye Sirginia rech	l		3 3	21 '	43 8
		at E Carolina					Virgin	ia Tech Ala	abama							at Texas A&M	I				
	9/21	Marshall					#82		#16						9/21	Colorado S	it				
		at Georgia Tech					#66		#77						9/28	Mississippi					
	10/5 10/12	N Carolina Pittsburgh					#84 #84	Total Off Score Off	#32 #13						10/5	Georgia St at Kentucky					
	10/12	Bye					#63		#55						10/12	Arkansas					
	10/26	Duke					#30	Rush Def	#1						10/26	Tennessee					
		at Boston College					#24		#7						11/2	Bye					
		at Miami, Fl					#18		#1						11/9	LSU					
	11/16 11/23	Maryland Bye					#32 #48	Score Def Sks By	#1 #2						11/23	at Miss St Chattanoog	па				
		at Virginia					#17	Ypg Diff	#17							at Auburn	5 -				
							-5	Total TO's	+14												
	Net Offens	se Comp	Yds	Defense	Cor	mp Yds							Net		Offens	se Co	omp Yd:	le	Defens	e Co	omp Yds
	ds FD TO's FD RY-RA			FD RY-RA		tt Pass S	ks				core	Yds		TO's FD				ss Sks	FD RY-R		Att Pass
Alabama										Virginia Ted	h										
W Carolina at E Carolina										Bye at Texas A&	м										
Marshall										Colorado											
at Georgia Tech								10		Mississipp	i										
N Carolina								es		Georgia S	it										
Pittsburgh Bye								ag	_	at Kentucky Arkansas											
Duke									용	Tennesse	e										
at Boston College								Š Š	Ē	Bye											
at Miami, Fl							-	Š =		LSU											
Maryland Bye								Hokies eam Ave	son	at Miss St Chattano	nga										
at Virginia							-	ੁ ⊭	Ĕ	at Auburn	ogu										
								lech s & Te	Crim												
Average Conference								Virginia I y Leaders	פ	Average Conferen	-0										
Away								E ĕ	Alabam	Home	.e										
By Game Yardage Leaders	Passing		Rushing		Receiv	ving		5 a	قِ		ardage Leader	s		Passin	g		Rush	ning		Rece	eiving
Alabama W Carolina							5	⋝ ≥	<u> </u>	Virginia Teo Bye	h										
at E Carolina								VI eekly	4	at Texas A&	М										
Marshall								ě		Colorado											
at Georgia Tech								≥		Mississipp											
N Carolina Pittsburgh										Georgia S at Kentucky	it										
Bye										Arkansas											
Duke										Tennesse	e										
at Boston College										Bye											
at Miami, Fl							Do-	ition by Position	Edgas	LSU at Miss St											
Maryland Bye									Eages abama	Chattano	oga										
at Virginia								QB/WR vs DB		at Auburn	-										
								QD/ WK VS DB	1.00												
								RB vs LB	1.65			_									
Virginia Tech Season Leaders								OL vs DL	0.77	Alabama S	eason Leaders	•									
	(Last 15 years at PhilSteele.com	ım)		ommon Foes			_	32 V3 DE	5.,,	Categ	orv	Team		Marg	nin			DUT! IC	EODECAC	т.	
	core FD Rush Att-Comp-Yds		+PTS +YDS		RESULT +P	TS +YDS	0.61	DL vs OL				ream		març	9-41			PHIL'S	FORECAS		
				YTD: NONE				LB vs RB	0.71	Las Vegas Line			Alaba	ma by 19.	5	Georgia Dor					
							SO TO	23 10 1.0	0.71	Las Vegas Tota	ıl			E D-1 1		in Atlanta w					
2011 Rank Line Sco	core FD Rush Att-Comp-Yds	TO's					SI	DB vs QB/WR	0.28				45	.5 Points		won 11 stra 14, LY) and					
							<u>ر</u> د	CT CT		+/- Ratings			Alaba	ma by 15.	8	favorite her	e and will	have the	e crowd ed	ige. They	may hold
							0.06	ST vs ST		Game Grade						little back w					
							0.60	K vs K		June Orace			Alaba	ma by 24.		that was the will be on th					
							ш			Computer Yard	ls			400.04		on offense I					
2010 Rank Line Sco	core FD Rush Att-Comp-Yds	TO's											Alaha								JL some fit
2010 Rank Line Sco	core FD Rush Att-Comp-Yds	TO's					Σ	Coaching Staff	1.15				Alaba	ma 403-26		early keepir					JL some fit
2010 Rank Line Sco	core FD Rush Att-Comp-Yds	TO's					0.00 0.00 0.00			Computer Poin	ts										ol some fit
2010 Rank Line Sco							1.27		1.15 5.56		ts			ma 403-26 ama 28-13		early keepir	ng this gar	me close	until the	2H.	
2009 Rank Line Sco † Virginia Tech 7 37 24		то's 0 Ва	ck to Ta	ble of C	`onter		1.27		5.56 Го:	Computer Point	ts		Alab		:	early keepir	ng this gar	me close	until the	2H.	CH 13

UAB Blazers		OVERA 0-0	0-0	D					Tı	roy Tr	ojans					
Blazers Logs TM FOE TM FOE TM FOE AP TEAMPS RANK	FOE	CONF 0-0	0-0		TM FOE T		TM FOE	AP		Trojans					-PS RANK	
REC REC CONF CONF +/- +/- TM FOE DATE FOE SCORE W/L OFF DEF ST OFF 124 122 8/31 at Troy 96 116 11 114	DEF ST 114 36		NCAA RANKINGS L2 FINAL RANKINGS	;	REC REC CO	ONF CONF	+/- +/- 122 124	TM FOE	8/31	UAB	FOE	SCORE W			ST OF 96	
9/7 at LSU		UAB							9/7		nah State					
9/14 Bye				#57					9/12	at Arkan						
9/21 Northwestern St 9/28 at Vanderbilt		#114 #20	Rush Off Pass Off	#9					9/21 9/28	at Miss S at Duke	ot.					
10/5 FAU		#51	Total Off	#12					10/5	S Alab	oama					
10/12 at FIU		#70		#54						at Georg	ia St					
10/19 Bye 10/26 at UTSA		#122 #82		#18 #84					10/19	Bye at WKU						
11/2 Middle Tenn		#81		#99					10/31							
11/9 at Marshall		#87		#99						at Louisia						
11/16 at E Carolina 11/21 Rice		#115 #77		#85 #41					11/16	at Missis: Bye	sippi					
11/30 S Miss		#86		#116					11/29		St					
		-9	Total TO's	-7												
Net Offense Comp Yds Defense Comp	Yds						Net		Offen		Comp	Yds		Defense	Com	p Yds
Score Yds FD TO's FD RY-RA YPC Att Pass Sks FD RY-RA YPC Att at Troy	Pass Sks				UAB Score	•	Yds FD	TO's FD	RY-RA	YPC	Att	Pass S	ks FD	RY-RA	PC Att	Pass Sks
at LSU					Savannah Sta	ate										
Bye Northwestern St					at Arkansas St											
Northwestern St at Vanderbilt					at Miss St at Duke											
FAU			es		S Alabama											
at FIU			Averages		at Georgia St											
Bye at UTSA			ē		Bye at WKU											
Middle Tenn			&		ULM											
at Marshall		w	- 4		at Louisiana											
at E Carolina Rice		9	Team		at Mississippi Bye											
S Miss		Ň	& Tea	Ś	Texas St											
		<u> </u>	જ <u>ે</u>													
Average		UAB Blazers	eekly Leaders Trov ⁻		Average											
Conference		₹	를 <u>유</u>		Conference											
Away By Game Yardage Leaders Passing Rushing Receiving	•		ea –	•	Home By Game Yarda	ne l'eaders		Passin				Rushing			Receiv	ing
at Troy	9		7		UAB	ge Leauers		Passiii	ig			Rusining			Receiv	ilig
at LSU			茎		Savannah Sta	ate										
Bye Northwestern St			Ge		at Arkansas St at Miss St											
at Vanderbilt			≥		at Duke											
FAU					S Alabama											
at FIU Bye					at Georgia St Bye											
at UTSA					at WKU											
Middle Tenn					ULM											
at Marshall at E Carolina		Positio	on by Position Ed	lase	at Louisiana at Mississippi											
Rice				3-3	· · · · · · · · · · · · · · · · · ·											
		UAB	<u>Tro</u>	у	Bye											
S Miss			QB/WR vs DB	р¥	Bye Texas St											
S Miss		1.83	QB/WR vs DB	Þ¥												
S Miss UAB Season Leaders		1.83	QB/WR vs DB RB vs LB	Σ¥		Leaders										
UAB Season Leaders		1.83 - 1.52 0.10	QB/WR vs DB RB vs LB OL vs DL	ÞΥ	Texas St Troy Season		Геат	Моч	nin			DUF	'S FOR	ECAST-		
	+YDS	1.83	QB/WR vs DB RB vs LB	рy	Texas St Troy Season Category		F eam	Març	gin				'S FOR			
UAB Season Leaders Last Four Years Meetings (Last 15 years at PhilSteele.com) Common Foes 2012 Rank Line Score FD Rush Att-Comp-Yds TO's RESULT +PTS +YDS Foe RESULT +PTS Troy -6.5 39 19 45-262 22-13-191 2 YTD: NONE	+YDS	1.83 - 1.52 0.10	QB/WR vs DB RB vs LB OL vs DL DL vs OL	о.4 5	Texas St Troy Season			Marg Troy by 5	gin			this seri	es from	`02-′10		by has won
UAB Season Leaders Last Four Years Meetings (Last 15 years at PhilSteele.com) Common Foes 2012 Rank Line Score FD Rush Att-Comp-Yds TO's RESULT +PTS +YDS Foe RESULT +PTS		1.83 - 1.52 0.10	QB/WR vs DB RB vs LB OL vs DL DL vs OL LB vs RB	0.45	Texas St Troy Season Category		1		gin	the L/2	2. The H	this seri	es from nd Troy	1 `02-′10 7 had wo	n 24 st	raight
UAB Season Leaders Last Four Years Meetings (Last 15 years at PhilSteele.com) Common Foes		1.83 - 1.52 0.10	QB/WR vs DB RB vs LB OL vs DL DL vs OL	0.45	Troy Season Category Las Vegas Line Las Vegas Total		6	roy by 5	gin	the L/2 home of Southy	2. The HT openers ward ran	this seri is 4-1 a pefore LY for a car	es from nd Troy 's loss beer-high	1 `02-'10 r had wo to UL. L' h 204 yo	n 24 st Y Troy I Is but U	raight RB JAB QB
Last Four Years Meetings (Last 15 years at PhilSteele.com) Common Foes		1.83 - 1.52 0.10	QB/WR vs DB RB vs LB OL vs DL DL vs OL LB vs RB	0.45	Texas St Troy Season Category Las Vegas Line		6	roy by 5	gin	the L/2 home of Southy Jonath	2. The Hi openers ward ran an Perry	this seri is 4-1 a pefore LY for a car hit 18-3	es from nd Troy 's loss i eer-higi 3-317.	1 `02-'10 1 had wo to UL. L' h 204 yo It was 2	on 24 st Y Troy I ds but U 5-23 in	raight RB JAB QB the 4Q
UAB Season Leaders Last Four Years Meetings (Last 15 years at PhilSteele.com) Common Foes		1.83 - 1.52 0.10 0.22	QB/WR vs DB RB vs LB OL vs DL DL vs OL LB vs RB DB vs QB/WR ST vs ST	0.45	Troy Season Category Las Vegas Line Las Vegas Total		1 6 Ti	roy by 5 3.5 Points roy by 1.6	gin	the L/2 home of Southy Jonath before	2. The Hi openers vard ran an Perry Troy ext	this seri is 4-1 a pefore LY for a car hit 18-33 ended it	es from nd Troy 's loss t eer-high 3-317. I to 39-2	had wo to UL. L' h 204 yo It was 2	on 24 st Y Troy I ds but U 5-23 in e UAB g	raight RB JAB QB the 4Q ot a late
Last Four Years Meetings (Last 15 years at PhilSteele.com) Common Foes		1.83 - 1.52 0.10 - 0.22	QB/WR vs DB RB vs LB OL vs DL DL vs OL LB vs RB DB vs QB/WR	0.45	Troy Season Category Las Vegas Line Las Vegas Total +/- Ratings Game Grade		6 T	Troy by 5 3.5 Points roy by 1.6 roy by 9.9		the L/2 home of Southy Jonath before td. Tro	2. The Hillopeners ward ran an Perry Troy extends on the hillopens of the	this seri is 4-1 a pefore LY for a can hit 18-3 ended it st 9 ret si	es from nd Troy 's loss eer-high 3-317. It to 39-2	o '02-'10 o had wo to UL. L' h 204 yo It was 2 3 before B2B losi	on 24 st Y Troy I ds but U 5-23 in e UAB g ng seas	raight RB IAB QB the 4Q ot a late ons while
Last Four Years Meetings Last 15 years at PhilSteele.com Common Foes		1.83 - 1.52 0.10 - 0.22 - 0.71 0.50	QB/WR vs DB RB vs LB OL vs DL DL vs OL LB vs RB DB vs QB/WR ST vs ST	0.45 1.63	Texas St Troy Season Category Las Vegas Line Las Vegas Total +/- Ratings		6 T	roy by 5 3.5 Points roy by 1.6		the L/2 home of Southy Jonath before td. Tro UAB ha	2. The Hill openers ward ran an Perry Troy extends to the proof the proof to the pr	this seri is 4-1 a pefore LY for a can hit 18-3 ended it st 9 ret si	es from nd Troy 's loss t eer-high 3-317. I to 39-2 'rs off l vn and	o '02-'10 o had wo to UL. L' h 204 yo It was 2 3 before B2B losi	on 24 st Y Troy I ds but U 5-23 in e UAB g ng seas	raight RB JAB QB the 4Q ot a late
Last Four Years Meetings Last 15 years at PhilSteele.com Common Foes	GAME ANALYSIS	1.83 - 1.52 0.10 0.22 0.71 0.50	QB/WR vs DB RB vs LB OL vs DL DL vs OL LB vs RB DB vs QB/WR ST vs ST K vs K Coaching Staff	0.45 1.63	Troy Season Category Las Vegas Line Las Vegas Total +/- Ratings Game Grade		6 Ti Ti	7roy by 5 3.5 Points roy by 1.6 roy by 9.9		the L/2 home of Southy Jonath before td. Tro UAB ha	2. The Hill openers ward ran an Perry Troy extends to the proof the proof to the pr	this seri is 4-1 a pefore LY for a can hit 18-3: ended it st 9 ret st I QB Brov	es from nd Troy 's loss t eer-high 3-317. I to 39-2 'rs off l vn and	o '02-'10 o had wo to UL. L' h 204 yo It was 2 3 before B2B losi	on 24 st Y Troy I ds but U 5-23 in e UAB g ng seas	raight RB IAB QB the 4Q ot a late ons while
Last Four Years Meetings Last 15 years at PhilSteele.com Common Foes		1.83 - 1.52 0.10 - 0.22 - 0.71 0.50	QB/WR vs DB RB vs LB OL vs DL DL vs OL LB vs RB DB vs QB/WR ST vs ST K vs K Coaching Staff	0.45 1.63	Texas St Troy Season Category Las Vegas Line Las Vegas Total +/- Ratings Game Grade Computer Yards Computer Points		6 Ti Ti	Troy by 5 3.5 Points roy by 1.6 roy by 9.9		the L/2 home of Southy Jonath before td. Tro UAB ha	2. The Hill openers ward ran an Perry Troy extends to the last section of the last sec	this seri is 4-1 a pefore LY for a car hit 18-3: ended it it 9 ret si I QB Brow to the win	es from nd Troy 's loss eer-hig 3-317. I to 39-2 t'rs off l vn and ee.	o '02-'10 o had wo to UL. L' h 204 yo It was 2 3 before B2B losi RB Reav	on 24 st Y Troy I ds but U 5-23 in e UAB g ng seas yes. Thi	raight RB IAB QB the 4Q ot a late ons while
Last Four Years Meetings Last 15 Years at PhilSteele.com Common Foes	GAME ANALYSIS	1.83 - 1.52 0.10 0.22 0.71 0.50	QB/WR vs DB RB vs LB OL vs DL DL vs OL LB vs RB DB vs QB/WR ST vs ST K vs K Coaching Staff	0.45 1.63 1.70 3.78	Troy Season Category Las Vegas Line Las Vegas Total +/- Ratings Game Grade Computer Yards		6 T Tre	7roy by 5 3.5 Points roy by 1.6 roy by 9.9		the L/2 home of Southy Jonath before td. Tro UAB ha	2. The Hill openers ward ran an Perry Troy extends to the last section of the last sec	this seri is 4-1 a pefore LY for a can hit 18-3: ended it st 9 ret st I QB Brov	es from nd Troy 's loss eer-hig 3-317. I to 39-2 t'rs off l vn and ee.	o '02-'10 o had wo to UL. L' h 204 yo It was 2 3 before B2B losi RB Reav	on 24 st Y Troy I ds but U 5-23 in e UAB g ng seas yes. Thi	raight RB IAB QB the 4Q ot a late ons while

Purdue Boilermakers	OVERALI 0-0	0-0	_							Ci	nci			Bear	cats						
Boilermakers Logs TM FOE TM FOE TM FOE AP TEAMPS RANK FOE	CONF: 0-0	0-0		TM FOE	тм і	OE	гм го		AP				rcats					ГЕАМ	PS R		FOE
REC REC CONF CONF +/- +/- TM FOE DATE FOE SCORE W/L OFF DEF ST OFF DEF ST 128 139 8/31 at Cincinnati 103 69 67 54 48 27		ICAA RANKINGS 2 FINAL RANKINGS		REC REC	CONF C		-/- +, 39 12		1 FO				rurdue	Ε	SC	ORE W/	/L OFF 54		ST 27		DEF ST 69 67
9/7 Indiana St	Purdue		nati								/7		llinois								
9/14 Notre Dame 9/21 at Wisconsin	#59		#30								/14 /21		Iorthw Iiami,	estern S	St						
9/28 N Illinois	#56		#55								/28		iiaiiii, Bye	υп							
10/5 Bye	#59		#37								0/5	at U									
10/12 Nebraska	#66		#40								0/11		emple								
10/19 at Michigan St 10/26 Bye	#63 #80		#18 #31								0/19 0/26		Connec Bye	ticut							
11/2 Ohio St	#63		#93										1emph	s							
11/9 Iowa	#79		#56								1/9		MU								
11/16 at Penn St 11/23 Illinois	#90 #78		#14 #42										lutgers loustoi								
11/23 Initios 11/30 at Indiana	#78 #79		#42 #34								1/30		ioustoi Bye								
	-2		+9								2/5		ouisvil	le							
Net Offense Comp Yds Defense Comp Yds							Na				Offen			Comm		'ds		Defense		Comp	Vda
Score Yds FD TO's FD RY-RA YPC Att Pass Sks FD RY-RA YPC Att Pass Sks					core	,	ds F	D TO	's FC				РС	Comp Att			s FD	RY-RA	YPC	Att	Pass Sks
at Cincinnati Indiana St			ā	at Purdue Illinois																	
Notre Dame				Northwest	ern St																
at Wisconsin			ā	at Miami, OF																	
N Illinois		S		Bye																	
Bye Nebraska		ges	ā	at USF Temple																	
at Michigan St		<u>6</u>		Connectic	ut																
Bye	ร	Avera		Bye																	
Ohio St	ê	n Av cat	ā	at Memphis																	
Iowa at Penn St	<u> </u>	된 2		SMU at Rutgers																	
Illinois	E	Team Bearc		at Houston																	
at Indiana	<u> </u>			Bye																	
	Boilermakers	s & ati		Louisville																	
Average	Ω	ers na		Average																	
Conference	<u>P</u>	sade		Conference	e																
Away By Game Yardage Leaders Passing Rushing Receiving	Purdue	Weekly Leaders Cincinna		Home By Game Ya	rdane Lear	ers			Passi	na					Ru	shing			Re	ceiving	
at Cincinnati	5	y Le	ā	at Purdue	iruage Leac	cis			r a331	g					Ru	Jillig			· ·	cerving	
Indiana St	_	호		Illinois																	
Notre Dame at Wisconsin		9		Northwest at Miami, OF																	
N Illinois		Š	•	Bye																	
Bye			ā	at USF																	
Nebraska				Temple																	
at Michigan St				Connectic	ut																
			ā		ut																
at Michigan St Bye Ohio St Iowa				Connectic Bye at Memphis SMU	ut																
at Michigan St Bye Ohio St Iowa at Penn St		n by Position Edg	ges a	Connectic Bye at Memphis SMU at Rutgers	ut																
at Michigan St Bye Ohio St Iowa	Purdue	e <u>Cincinn</u>	ges a	Connectic Bye at Memphis SMU	ut																
at Michigan St Bye Ohio St Iowa at Penn St Illinois	Purdue		ges a	Connectic Bye at Memphis SMU at Rutgers at Houston	ut																
at Michigan St Bye Ohio St Iowa at Penn St Illinois	Purdue	e Cincinn QB/WR vs DB	ges a	Connectic Bye at Memphis SMU at Rutgers at Houston Bye	ut																
at Michigan St Bye Ohio St Iowa at Penn St Illinois	0.01 (e <u>Cincinn</u> QB/WR vs DB RB vs LB 1	ges a	Connectic Bye at Memphis SMU at Rutgers at Houston Bye		ers															
at Michigan St Bye Ohio St Iowa at Penn St Illinois at Indiana	Purdue	QB/WR vs DB RB vs LB 1 OL vs DL	ges a nati	Connectic Bye at Memphis SMU at Rutgers at Houston Bye Louisville	eason Lead		nam		Мэн	rain						рити	'S FOR	PECACT			
at Michigan St Bye Ohio St Iowa at Penn St Illinois at Indiana	0.01 (QB/WR vs DB RB vs LB 1 OL vs DL	ges a nati a	Connectic Bye at Memphis SMU at Rutgers at Houston Bye Louisville Cincinnati S	eason Leac		eam		Mai									RECAST			
at Michigan St Bye Ohio St Iowa at Penn St Illinois at Indiana Purdue Season Leaders Last Four Years Meetings (Last 15 years at PhilSteele.com) Common Foes	0.01 (QB/WR vs DB RB vs LB 1 OL vs DL DL vs OL 1	ges a nati a 1.24 -	Connectic Bye at Memphis SMU at Rutgers at Houston Bye Louisville	eason Leac			ncinna								ing wa	s a Cir	ncinnat	i 19-1		in 2001
at Michigan St Bye Ohio St Iowa at Penn St Illinois at Indiana Purdue Season Leaders Last Four Years Meetings (Last 15 years at PhilSteele.com) Common Foes 2012 Rank Line Score FD Rush Att-Comp-Yds TO's RESULT +PTS +YDS FOE RESULT +PTS +YDS YTD: NONE	0.01 (0.55	QB/WR vs DB RB vs LB 1 OL vs DL DL vs OL 1 LB vs RB 0	1.24 -	Connectic Bye at Memphis SMU at Rutgers at Houston Bye Louisville Cincinnati S	eason Lead				i by 10	0.5		whi	ich w	as also	o the	ing wa last tir	s a Cir ne the	ncinnat Bearca	i 19-1 ats hav	e dro	pped a
at Michigan St Bye Ohio St Iowa at Penn St Illinois at Indiana Purdue Season Leaders Last Four Years Meetings (Last 15 years at PhilSteele.com) Common Foes 2012 Rank Line Score FD Rush Att-Comp-Yds TO's RESULT +PTS +YDS FOE RESULT +PTS +YDS YTD: NONE	0.01 (0.55	QB/WR vs DB RB vs LB 1 OL vs DL DL vs OL 1	1.24 = 1.64 L D.06 L D.18	Connectic Bye at Memphis SMU at Rutgers at Houston Bye Louisville Cincinnati S Catege Las Vegas Tota	eason Lead					0.5		whi hor Thi	ich w ne op s is T	as also ener. ommy	o the Purd Tub	ing wa last tir ue has erville's	is a Cir ne the dropp s in his	ncinnat Bearca ed 5 st s home	i 19-14 ats hav raight opene	e dro road r has	pped a openers. 13 ret
at Michigan St Bye Ohio St Iowa at Penn St Illinois at Indiana Purdue Season Leaders Last Four Years Meetings (Last 15 years at PhilSteele.com) Common Foes 2012 Rank Line Score FD Rush Att-Comp-Yds TO's RESULT +PTS +YDS FOE RESULT +PTS +YDS YTD: NONE	0.01 (0.55	Cincinn QB/WR vs DB RB vs LB 1 OL vs DL 1 DL vs OL 1 LB vs RB 0 DB vs QB/WR 0	1.24 = 1.64 L D.06 L D.18	Connectic Bye at Memphis SMU at Rutgers at Houston Bye Louisville Cincinnati S Catege Las Vegas Line	eason Lead		Cir		i by 10 Points	0.5		whi hor This	ich w ne op s is T s incl	as also ener. ommy uding	o the Purd Tub a vel	ting wa last tir ue has erville's teran C	is a Cir ne the dropp s in his)L. Pur	ncinnat Bearca ed 5 st home due ha	i 19-14 ats hav raight opene s a ne	re dro road r has w HC	pped a openers. 13 ret n Darrell
at Michigan St Bye Ohio St Iowa at Penn St Illinois at Indiana Purdue Season Leaders Last Four Years Meetings (Last 15 years at PhilSteele.com) Common Foes 2012 Rank Line Score FD Rush Att-Comp-Yds TO's RESULT +PTS +YDS FOE RESULT +PTS +YDS YTD: NONE	0.01 (0.55	Cincinn QB/WR vs DB RB vs LB 1 OL vs DL 1 DL vs OL 1 LB vs RB 0 DB vs QB/WR 0	1.24 = 1.64	Connectic Bye at Memphis SMU at Rutgers at Houston Bye Louisville Cincinnati S Catege Las Vegas Tota	eason Lead		Cir	50.5 ncinna	i by 10 Points i by 14	0.5 4.5		whi hor This st'r Haz	ich w ne op s is T s incl zell a	as also ener. ommy uding nd will	o the Purd Tub a vet I have	ting wa last tir ue has erville's teran C	is a Cir ne the dropp s in his OL. Pur d repla	ncinnat Bearca ed 5 st s home due ha acemen	i 19-14 ats have raight opene s a ne ats for	re dro road r has w HC their l	pped a openers. 13 ret in Darrell eading
at Michigan St Bye Ohio St Iowa at Penn St Illinois at Indiana Purdue Season Leaders Last Four Years Meetings (Last 15 years at PhilSteele.com) Common Foes 2012 Rank Line Score FD Rush Att-Comp-Yds TO's RESULT +PTS +YDS FOE RESULT +PTS +YDS YTD: NONE	0.01 (0.55	Cincinn QB/WR vs DB RB vs LB 1 OL vs DL 1 DL vs OL 1 LB vs RB 0 DB vs QB/WR 0 ST vs ST 0	ges a a a a a a a a a a a a a a a a a a a	Connectic Bye at Memphis SMU at Rutgers at Houston Bye Louisville Cincinnati S Categr Las Vegas Tota +/- Ratings Game Grade	eason Leac ory		Cir	50.5	i by 10 Points i by 14	0.5 4.5		whi hor This st'r Haz pas	ich w me op s is T s incl zell a sser,	as also ener. ommy uding nd will rusher	o the Purd Tub a vel I have r and	ting wa last tir ue has erville's teran C e to fin- receive	is a Cir ne the dropp s in his OL. Pur d repla er from	ncinnat Bearca ed 5 st s home due ha acemen n LY. Ci	i 19-14 ats have raight opene s a ne its for incy is	re dro road r has w HC their I the st	pped a openers. 13 ret n Darrell
at Michigan St Bye Ohio St Iowa at Penn St Illinois at Indiana Purdue Season Leaders Last Four Years Meetings (Last 15 years at PhilSteele.com) Common Foes 2012 Rank Line Score FD Rush Att-Comp-Yds TO's RESULT +PTS +YDS FOE RESULT +PTS +YDS YTD: NONE	0.01 (0.55)	G Cincinn QB/WR vs DB 1 RB vs LB 1 OL vs DL 1 DL vs OL 1 LB vs RB 0 DB vs QB/WR 0 ST vs ST 0 K vs K 0	ges a a a a a a a a a a a a a a a a a a a	Connectic Bye at Memphis SMU at Rutgers at Houston Bye Louisville Cincinnati S Catege Las Vegas Tota Las Vegas Tota	eason Leac ory		Cir	50.5 ncinna	oints to by 14	0.5 4.5 3.5		whi hor This st'r Haz pas tea woo	ich w me op s is T s incl zell a sser, m on uld b	as also ener. ommy uding nd will rusher Off, D	o the Purd Tuba a vet I have r and Def ar	ting wa last tir ue has erville's teran C e to fin- receive nd ST's	is a Cir ne the dropp s in his OL. Pur d repla er from	ncinnat Bearca ed 5 st s home due ha acemen n LY. Ci	i 19-14 ats have craight opened s a ne ats for incy is ats a se	re dro road r has w HC their I the st	oped a openers. 13 ret on Darrell eading ronger
at Michigan St Bye Ohio St Iowa at Penn St Illinois at Indiana Purdue Season Leaders Last Four Years Meetings (Last 15 years at PhilSteele.com) Common Foes 2012 Rank Line Score FD Rush Att-Comp-Yds TO's RESULT +PTS +YDS FOE RESULT +PTS +YDS YTD: NONE	0.01 (0.55)	Cincinn QB/WR vs DB RB vs LB 1 OL vs DL 1 DL vs OL 1 LB vs RB 0 DB vs QB/WR 0 ST vs ST 0	ges a a a a a a a a a a a a a a a a a a a	Connectic Bye at Memphis SMU at Rutgers at Houston Bye Louisville Cincinnati S Categet Las Vegas Tota Las Vegas Tota 4/- Ratings Game Grade Computer Yard	ceason Leac Dry		Cir	50.5 ncinna	oints to by 14	0.5 4.5 3.5		whi hor This st'r Haz pas tea	ich w me op s is T s incl zell a sser, m on uld b	as also ener. ommy uding nd will rusher Off, D	o the Purd Tuba a vet I have r and Def ar	ting wa last tir ue has erville's teran C e to fin- receive nd ST's	is a Cir ne the dropp s in his OL. Pur d repla er from	ncinnat Bearca ed 5 st s home due ha acemen n LY. Ci	i 19-14 ats have craight opened s a ne ats for incy is ats a se	re dro road r has w HC their I the st	opped a oppeners. 13 ret on Darrell eading ronger and that
at Michigan St Bye Ohio St Iowa at Penn St Illinois at Indiana Purdue Season Leaders Last Four Years Meetings (Last 15 years at PhilSteele.com) Common Foes 2012 Rank Line Score FD Rush Att-Comp-Yds TO's RESULT +PTS +YDS Foe RESULT +PTS +YDS YTD: NONE SS YTD: NONE	0.01 (Cincinn QB/WR vs DB RB vs LB 1 OL vs DL 1 LB vs RB 0 DB vs QB/WR 0 ST vs ST 0 K vs K 0 Coaching Staff 0	ges a a a a a a a a a a a a a a a a a a a	Connectic Bye at Memphis SMU at Rutgers at Houston Bye Louisville Cincinnati S Categr Las Vegas Tota +/- Ratings Game Grade	ceason Leac Dry		Cir Cir	50.5 ncinna	oints i by 14 ii by 14 ii by 8 428-3	0.5 4.5 3.5		whi hor This st'r Haz pas tea woo	ich w me op s is T s incl zell a sser, m on uld b	as also ener. ommy uding nd will rusher Off, D	o the Purd Tuba a vet I have r and Def ar	ting wa last tir ue has erville's teran C e to fin- receive nd ST's	is a Cir ne the dropp s in his OL. Pur d repla er from	ncinnat Bearca ed 5 st s home due ha acemen n LY. Ci	i 19-14 ats have craight opened s a ne ats for incy is ats a se	re dro road r has w HC their I the st	opped a oppeners. 13 ret on Darrell eading ronger and that
at Michigan St Bye Ohio St Iowa at Penn St Illinois at Indiana Purdue Season Leaders Last Four Years Meetings (Last 15 years at PhilSteele.com) Common Foes 2012 Rank Line Score FD Rush Att-Comp-Yds TO's RESULT +PTS +YDS YTD: NONE 2011 Rank Line Score FD Rush Att-Comp-Yds TO's 2010 Rank Line Score FD Rush Att-Comp-Yds TO's 2010 Rank Line Score FD Rush Att-Comp-Yds TO's	0.01 (0.55) (1.50) (1.5	Cincinn QB/WR vs DB RB vs LB 1 OL vs DL 1 LB vs RB 0 DB vs QB/WR 0 ST vs ST 0 K vs K 0 Coaching Staff 0 Total 4	ges a a a a a a a a a a a a a a a a a a a	Connectic Bye at Memphis SMU at Rutgers at Houston Bye Louisville Cincinnati S Categet Las Vegas Tota Las Vegas Tota 4/- Ratings Game Grade Computer Yard	ceason Leac Dry		Cir Cir Cir	50.5 ncinna ncinna cinnat	i by 10 Points i by 14 ti by 8 428-3	0.5 4.5 3.41		whi hor This st'r Haz pas tea woo	ich w me op s is T s incl zell a sser, m on uld be 24).	as also bener. ommy uding nd will rusher Off, D	o the Purd Tub a vet I have and Def ar their	ting wa last tir ue has erville's teran Ce to fine receive nd ST's 22nd i	is a Cir me the dropp s in his DL. Pur d repla er from Cincy n Nipp	ncinnat Bearca ed 5 st s home due ha acemen n LY. Ci	i 19-1- ats have raight opened so a new stancy is a second dium I	re dro road r has w HC their I the st ell out nistory	pped a openers. 13 ret in Darrell eading ronger and that (built in
at Michigan St Bye Ohio St Iowa at Penn St Illinois at Indiana Purdue Season Leaders Last Four Years Meetings (Last 15 years at PhilSteele.com) Common Foes 2012 Rank Line Score FD Rush Att-Comp-Yds TO's RESULT +PTS +YDS FOE RESULT +PTS +YDS YTD: NONE SSAINT STORMS ATT-Comp-Yds TO'S SSAINT STORMS FOE RESULT PTS +YDS YTD: NONE SSAINT STORMS FOE RESULT PTS STORMS TO'S WHICH STORMS FOE RESULT PTS STORMS TO'S SSAINT STORMS FOE RESULT PTS STORMS TO'S	0.55	Cincinn QB/WR vs DB RB vs LB 1 OL vs DL 1 LB vs RB 0 DB vs QB/WR 0 ST vs ST 0 K vs K 0 Coaching Staff 0	ges a a a a a a a a a a a a a a a a a a a	Connectic Bye at Memphis SMU at Rutgers at Houston Bye Louisville Cincinnati S Categr Las Vegas Tota +/- Ratings Game Grade Computer Yard	ceason Leac Dry		Cir Cir Cir	50.5 ncinna ncinna	i by 10 Points i by 14 ti by 8 428-3	0.5 4.5 3.41		whi hor This st'r Haz pas tea woo	ich w me op s is T s incl zell a sser, m on uld be 24).	as also bener. ommy uding nd will rusher Off, D	o the Purd Tub a vet I have and Def ar their	ting wa last tir ue has erville's teran Ce to fine receive nd ST's 22nd i	is a Cir me the dropp s in his DL. Pur d repla er from Cincy n Nipp	ncinnat Bearca ed 5 st s home due ha acemen n LY. Ci y expec ert Sta	i 19-1- ats have raight opened so a new stancy is a second dium I	re dro road r has w HC their I the st ell out nistory	pped a openers. 13 ret in Darrell eading ronger and that (built in

					U Hillto		rs					(OVERAI 0-0	(RALL: 0-0								Ke	entu	icky \	Wildo	cats	;					
TM FOE TM	FOE	TM F	DE AP		Hilltoppers	Logs		TE.	AM ·	PS RAN	NK	OE	CONF 0-0		ONF: 0-0	TM	FOE	тм	FOE	тм	FOE	AP		V	Wildcats	s Logs				TEAM	PS	RANK	FOE
REC REC CONF	CONF	+/- +		OE DATE	FOE	E	SCORE W				OFF DEF			NCAA RANKINGS		REC	REC C	CONF	CONF			TM FO				FOE	sc	CORE W				OFF	DEF S
		121 1	30	8/29	Kentucky			100	83	40	88 67	32	201	2 FINAL RANKIN	GS					130	121		8/:		WKU	OII				88 67	7 32	100	83 4
				9/7 9/14	at Tennesse at S Alaban								WKL	J <u>Ken</u>	tucky								9/		Miami, Louisv								
				9/21	Morgan S							#	45	Rush Off	#90								9/:		Bye	ille							
				9/28	Navy								93	Pass Off	#108								9/:		Florida	a							
				10/3	at ULM							#	÷76	Total Off	#117								10	/5 a	at S Card	olina							
				10/12									71	Score Off	#120									/12	Alabar	ma							
				10/15		a							63	Sks Allowed	#69									/19	Bye								
				10/26		C.							35	Rush Def	#63										at Miss S								
					at Georgia : at Army	St							±34 ±26	Pass Def Total Def	#59 #61								11 11		Alabar Missou								
				11/16									50	Score Def	#88										at Vande								
					at Texas St	:							52	Sks By	#107										at Georgi								
				11/30								#	÷30	Ypg Diff	#54								11	/30	Tenne	ssee							
													-1	Total TO's	-4																		
						_																				_						_	
Score		Yds F	et D TO's F	Offen D RY-RA		Comp	Yds Pass Sk		Defense RY-RA		Comp Yds Att Pass	Sks					Sco	re		Yds	Net FD	TO's FE		Offense Y-RA		Comp Att		Yds Pass S	Sks	Defei FD RY-		Comp Att	Yds Pass S
Kentucky																WKU																	
at Tennessee																	mi, OH																
at S Alabama																	isville																
Morgan St																Bye Flor																	
Navy at ULM														S		at S Ca																	
Bye														ge			oama																
Louisiana														rages		Bye																	
Troy														Ø	10	at Miss																	
at Georgia St													Ŋ	 €	Wildcats	Alab	oama St																
at Army													ē	Ē	Ö		souri																
Bye at Texas St													ğ	Team	Ď	at Van																	
Arkansas St													ㅁ	e	5	at Geo	rgia nessee																
AI Kalisas St													프	-24		Tell	Hessee																
													≡	6	>																		
Average													I	5	Ď	Ave	rage																
													_			_	£																
Conference														<u> </u>	ᆵ	Con	ference																
Conference Away													¥	ead	Ĭ	Hon	ne																
Conference Away By Game Yardage Lo	_eaders		Pass	sing			Rushing			Rece	eiving		WKU Hilltoppers	Leaders	(entr	Hon By Ga		dage Lea	aders			Passi	ing				Ru	ıshing				Receivin	g
Conference Away By Game Yardage Lo Kentucky	_eaders		Pass	sing			Rushing			Rece	eiving		WK	ly Lead	Kentucky	Hon By Ga WKU	ne ame Yard	dage Lea	aders			Passi	ing				Ru	ushing				Receivin	g
Conference Away By Game Yardage Lo	eaders.		Pass	sing	_		Rushing			Rece	eiving		WKI	ekly Lead	Kent	Hon By Ga WKU Mian	ne	dage Lea	aders			Passi	ing				Ru	ushing				Receivin	g
Conference Away By Game Yardage Lo Kentucky at Tennessee	_eaders		Pass	sing			Rushing			Reco	eiving	_	WKL	leekly Lead	Kentı	Hon By Ga WKU Mian	ne ame Yard mi, OH isville	dage Lea	aders			Passi	ing				Ru	ushing				Receivin	g
Conference Away By Game Yardage Lo Kentucky at Tennessee at S Alabama	eaders.		Pass	sing		_	Rushing			Rece	eiving	_	WKI	Weekly Lead	Kentı	Hon By Ga WKU Miar Loui	ne ame Yard mi, OH isville	dage Lea	aders			Passi	ing				Ru	ushing				Receivin	g
Conference Away By Game Yardage Lo Kentucky at Tennessee at S Alabama Morgan St Navy at ULM	eaders.	_	Pass	sing			Rushing			Rece	eiving	_	WKI	Weekly Lead	Kentı	Hom By Ga WKU Miar Loui Bye Flor at S Ca	ne ame Yard mi, OH isville ida arolina	dage Lea	aders			Passi	ing				Ru	ushing				Receivin	g
Conference Away By Game Yardage Le Kentucky at Tennessee at S Alabama Morgan St Navy at ULM Bye	eaders.		Pass	sing			Rushing			Rece	eiving	_	WKI	Weekly Lead	Kentı	Hom By Ga WKU Mian Loui Bye Flor at S Ca	ne ame Yard mi, OH isville iida arolina pama	dage Lea	aders			Passi	ing				Ru	ushing				Receivin	g
Conference Away By Game Yardage Le Kentucky at Tennessee at S Alabama Morgan St Navy at ULM Bye Louisiana	eaders.		Pass	sing			Rushing			Rece	eiving	_	WKI	Weekly Lead	Kentı	Hom By Ga WKU Mian Loui Bye Flor at S Ca Alab Bye	ne ame Yard mi, OH isville ida arolina pama	dage Lea	aders			Passi	ing				Ru	ushing				Receivin	9
Conference Away By Game Yardage Le Kentucky at Tennessee at S Alabama Morgan St Navy at ULM Bye Louisiana Troy	eaders.		Pass	sing			Rushing			Reco	eiving		WKI	Weekly Lead	Kentı	Hom By Ga WKU Miar Loui Bye Flor at S Ca Alat Bye at Miss	me mi, OH isville ida arolina bama		aders			Passi	ing				Ru	ushing				Receivin	g
Conference Away By Game Yardage Li Kentucky at Tennessee at S Alabama Morgan St Navy at ULM Bye Louisiana Troy at Georgia St	eaders.		Pass	sing			Rushing			Rece	eiving		WKI	Weekly Lead	Kentı	Hom By Ga WKU Miar Loui Bye Flor at S Ca Alab Bye at Miss Alab	ne ame Yard mi, OH isville ida arolina pama		aders			Passi	ing				Ru	ushing			_	Receivin	g
Conference Away By Game Yardage Le Kentucky at Tennessee at S Alabama Morgan St Navy at ULM Bye Louisiana Troy	eaders.		Pass	ing			Rushing			Rece	eiving			Meekly Lead		Hom By Ga WKU Mian Loui Bye Flor at S Ca Alab Bye at Miss Alab Miss	me mi, OH isville ida arolina pama st satu satu satu satu satu satu satu		aders			Passi	ing				Ru	ushing				Receivin	9
Conference Away By Game Yardage Li Kentucky at Tennessee at S Alabama Morgan St Navy at ULM Bye Louisiana Troy at Georgia St at Army Bye at Texas St	eaders.		Pass	iing			Rushing			Rece	eiving	F		A Position	Edges	Hom By Ga WKU Mian Loui Bye Flor at S Ca Alab Bye at Miss Alab Miss	me mi, OH isville iida arolina pama St pama St souri derbilt		aders			Passi	ing				Ru	ushing				Receivin	9
Conference Away By Game Yardage Lo Kentucky at Tennessee at S Alabama Morgan St Navy at ULM Bye Louisiana Troy at Georgia St at Army Bye	eaders.		Pass	iing			Rushing			Reco	eiving		Positic WKL	On by Position	Edges	Hom By Ga WKU Miar Loui Bye Flor at S Ca Alat Bye at Miss Alat Miss at Vana at Geo	me mi, OH isville iida arolina pama St pama St souri derbilt		aders			Passi	ing				Ru	ushing				Receivin	g
Conference Away By Game Yardage Li Kentucky at Tennessee at S Alabama Morgan St Navy at ULM Bye Louisiana Troy at Georgia St at Army Bye at Texas St	eaders.		Pass	ing			Rushing			Reco	eiving		Positic WKL	A Position	Edges	Hom By Ga WKU Miar Loui Bye Flor at S Ca Alat Bye at Miss Alat Miss at Vana at Geo	ne mi, OH isville irida arolina bama s St bama St souri derbilt		aders			Passi	ing				Ru	ushing				Receivin	g
Conference Away By Game Yardage Li Kentucky at Tennessee at S Alabama Morgan St Navy at ULM Bye Louisiana Troy at Georgia St at Army Bye at Texas St	eaders		Pass	ing			Rushing			Rece	eiving	0	Positic WKL	On by Position	Edges	Hom By Ga WKU Miar Loui Bye Flor at S Ca Alat Bye at Miss Alat Miss at Vana at Geo	ne mi, OH isville irida arolina bama s St bama St souri derbilt		aders			Passi	ing				Ru	ushing				Receivin	g
Conference Away By Game Yardage Li Kentucky at Tennessee at S Alabama Morgan St Navy at ULM Bye Louisiana Troy at Georgia St at Army Bye at Texas St			Pass	ing			Rushing			Reco	eiving	0	Positic WKL	on by Position L Wen QB/WR vs DB RB vs LB	Edges stucky	Hon By Gz WKU Mian Loui Bye Flor at S Cz Alat Bye at Miss Alat Miss at Vand at Geo Teni	ne mi, OH isville irida arolina bama s St bama St souri derbilt	:				Passi	ing				Ru	ushing				Receivin	9
Conference Away By Game Yardage Le Kentucky at Tennessee at S Alabama Morgan St Navy at ULM Bye Louisiana Troy at Georgia St at Army Bye at Texas St Arkansas St WKU Season Leace	iders						Rushing			Reco	eiving	0	Positic WKL	On by Position I	Edges	Hon By Gz WKU Mian Loui Bye Flor at S Ca Alat Bye at Miss Alat Miss at Van at Geo Teni	mi, OH isville ida arolina oama s St oama St souri derbilt irgia nessee	son Lea	aders								Ru	ushing				Receivin	g
Conference Away By Game Yardage Le Kentucky at Tennessee at S Alabama Morgan St Navy at ULM Bye Louisiana Troy at Georgia St at Army Bye at Texas St Arkansas St WKU Season Leac	nders rs Meeting		5 years at Pi	hilSteele.ca		DESCULT.	Rushing	Common		Reco	eiving	0 1	Positic WKL	on by Position L Wen QB/WR vs DB RB vs LB	Edges stucky	Hon By Gz WKU Mian Loui Bye Flor at S Ca Alat Bye at Miss Alat Miss at Van at Geo Teni	mi, OH isville ida arolina arolina bas St ba	son Lea	aders	Team			ing argin				Ru	PHII	L'S F¢	ORECA		Receivin	g
Conference Away By Game Yardage Le Kentucky at Tennessee at S Alabama Morgan St Navy at ULM Bye Louisiana Troy at Georgia St at Army Bye at Texas St Arkansas St Last Four Years 2012 Rank	iders Line	Score F	5 years at PI D Rush A:	hilSteele.cc	TO's	RESULT	Rushing +PTS +YI	DS F	oe Ri	Rece	eiving	0 1	Positic WKL	On by Position L Wentle Manager (Manager) (Ma	Edges stucky 0.47 1.09	Hon By Gz WKU Mian Loui Bye Flor at S Ca Alat Bye at Miss Alat Miss at Van at Geo Teni	mi, OH isville irida arrolina bama St boama St b	son Lea	aders	Team	Ken⁵	Mai	urgin			I Nach-	Ru				ST:		
Conference Away By Game Yardage Le Kentucky at Tennessee at S Alabama Morgan St Navy at ULM Bye Louisiana Troy at Georgia St at Army Bye Arkansas St WKU Season Leac Last Four Years 2012 Rank	rs Meeting Line 49.5	Score F	5 years at Pl D Rush Ai 1 51-163	hilSteele.cc tt-Comp-Yds 22-16-160	TO's	RESULT	Rushing +PTS +YI	DS F		Recei	eiving	0 1	Positic WKL	on by Position Id. Wentle Company of the Company o	Edges atucky	Hom By Ga WKU Mian Loui Bye Flor at S Ca Alat Bye at Miss Alat Miss Alat Ten Kente	mi, OH isville ida arolina bama s St bama St souri derbilt orgia nessee ucky Sea	son Lea	aders	Team	Kente		urgin					ΓN. Ker	ntuck	y is 3-1	ST: but LY	WKU j	umped c
Conference Away By Game Yardage Le Kentucky at Tennessee at S Alabama Morgan St Navy at ULM Bye Louisiana Troy at Georgia St at Army Bye at Texas St Arkansas St Last Four Years 2012 Rank	iders Line	Score F	5 years at Pl D Rush Ai 1 51-163	hilSteele.cc	TO's	RESULT	Rushing +PTS +YI	DS F	oe Ri	Rece	eiving	0 1	WKU .31 .09	On by Position L Ween QB/WR vs DB RB vs LB OL vs DL DL vs OL LB vs RB	0.47 1.09 0.06	Hon By Gz WKU Miar Loui Bye Flor at S Cz Alat Bye at Miss Alast Miss at Van at Geo Ten	mi, OH isville ida arolina bama s St bama St souri derbilt orgia nessee ucky Sea	son Lea	aders	Team		Mai	ırgin	t	to a 17-	-0 lead.	. UK d	「N. Ker drove 7	ntuck 77/12	y is 3-1 pl and	ST: but LY got a 22	WKU j 2 yd td	umped c pass wii
Conference Away By Game Yardage Le Kentucky at Tennessee at S Alabama Morgan St Navy at ULM Bye Louisiana Troy at Georgia St at Army Bye Arkansas St WKU Season Leac Last Four Years 2012 Rank	rs Meeting Line 49.5	Score F 32 2 31 2	5 years at Pi D Rush Ai 1 51-163 8 19-41	hilSteele.cc tt-Comp-Yds 22-16-160	70's 2 -2	RESULT	*PTS +Yi	DS F	oe Ri	Recei	eiving +PTS +YD:	0 1	WKU .31 .09	On by Position L Wentle Manager (Manager) (Ma	0.47 1.09 0.06	Honn By GE WKU Mian Loui Bye Flor Flor Flor Flor Alala Bye at Misss at Van at Geo Ten Kentu	me m	son Lea	aders	Team		Mai ucky by 4	ırgin	: t	to a 17- :24 left a trick 2	-0 lead. to forc 2 pt cor	. UK on the or	TN. Ker drove 7 . Each in the 32	ntuck 77/12 team 2-31	y is 3-1 pl and o scored upset. I	ST: but LY got a 2; a td in t is rare	WKU j y d td 2 yd td OT and	umped c pass wil d WKU g n SEC
Conference Away By Game Yardage Le Kentucky at Tennessee at S Alabama Morgan St Navy at ULM Bye Louisiana Troy or t Georgia St at Army Bye at Texas St Arkansas St WKU Season Leac Last Four Years 2012 Rank WKU Kentucky 2011 Rank + WKU	iders Line 49.5 -6.5 Line 48.5	Score F 32 2 31 2 Score F 3 1	5 years at P! 1 S1-163 8 19-41 D Rush Ai 1 42-141	hilSteele.cc tt-Comp-Yds 27-9-93 tt-Comp-Yds 27-9-93	TO's 2 -2 TO's -1	RESULT	Rushing +PTS +YI	DS F	oe Ri	Reco	eiving	0 1	Positic WKU .31	On by Position I Went of the Control	0.47 1.09 0.06	Hom By Ga WKU Mian Loui Bye Flor at S Ca Alat Bye at Miss Alat Miss Alat Ten Kente	me m	son Lea	aders	Team	56	Mai ucky by 4	ergin 4.5	t : :	to a 17- :24 left a trick 2 team to	-0 lead. to forc 2 pt cor have a	. UK on the or of the or o	TN. Ker drove 7 . Each i the 32 " game	ntuck 77/12 team 2-31 e vs a	y is 3-1 pl and scored upset. I Sun Be	ST: but LY got a 22 a td in it is rare ellt foe b	WKU j yd td OT ann ei ot this i	umped c pass wii d WKU g d WKU sEC i s it. Ne
Conference Away By Game Yardage Le Kentucky at Tennessee at S Alabama Morgan St Navy at ULM Bye Louisiana Troy at Georgia St at Army Bye Arkansas St WKU Season Leac Last Four Years 2012 WKU Kentucky 2011 Rank	ris Meeting Line 49.5 -6.5 Line	Score F 32 2 31 2 Score F 3 1	5 years at PI D Rush A: 1 51-163 8 19-41 D Rush A:	hilSteele.cc tt-Comp-Yds 22-16-160 61-37-332 tt-Comp-Yds	TO's 2 -2 TO's -1	RESULT	*PTS +YI	DS F	oe Ri	Rece	eiving	0 1	WKU .31 .09	On by Position L Ween QB/WR vs DB RB vs LB OL vs DL DL vs OL LB vs RB	0.47 1.09 0.06	Honn By GG WKU Miant Loui Miant Loui By GR Flor Alak Bye at Misss Alak Misss at Van at Geo Ten Kent Las Veg +/- Rati	me me me yard mi, OH isisville isisville ida ararolina abama St St abama St souri derbilt rgia nessee uucky Sea Lucky Sea as Line as Total	son Lea	aders	Team	56. Kenti	Mai Lucky by 4 -5 Points Lucky by 9	argin i	t :	to a 17- :24 left a trick 2 team to coach M	-0 lead. to forc 2 pt cor have a 1ark Sto	. UK on the or of the or o	IN. Ker drove 7 . Each the 32 " game is tryin	ntuck 77/12 team 2-31 e vs a	y is 3-1 pl and e scored upset. I Sun Be excite t	ST: but LY a t d in t is rare t for be	WKU j 2 yd td OT and e for ant this	umped c pass wii d WKU g n SEC is it. Ne loss her
Conference Away By Game Yardage Li Kentucky at Tennessee at S Alabama Morgan St Navy at ULM Bye Louisiana Troy at Georgia St at Army Bye at Texas St Arkansas St WKU Season Leac Last Four Years 2012 Rank WKU Kentucky 2011 Rank † WKU † Kentucky	iders Line 49.5 -6.5 Line 48.5 -16.5	Score F 32 2 31 2 Score F 3 1 14 1	5 years at Pl D Rush A' 1 51-163 8 19-41 D Rush A' 1 42-141 3 33-93	hilSteele.cc tt-Comp-Yds 22-16-160 61-37-332 tt-Comp-Yds 27-9-93 18-7-97	TO's 2 -2 TO's -1 1	RESULT	+PTS +YI	DS F	oe Ri	Reco	eiving +PTS +YD:	0 1	Positic WKU .31	On by Position I Went of the Control	0.47 1.09 0.06	Honn By GE WKU Mian Loui Bye Flor Flor Flor Flor Alala Bye at Misss at Van at Geo Ten Kentu	me me me yard mi, OH isisville isisville ida ararolina abama St St abama St souri derbilt rgia nessee uucky Sea Lucky Sea as Line as Total	son Lea	aders	Team	56. Kenti	Mai ucky by 4 .5 Points	argin i	t : : t	to a 17- :24 left a trick 2 team to coach M would d	-0 lead. to force 2 pt core have a Mark Sto leflate h	. UK on the order of the order	IN. Ker drove 7 . Each the 32 " game is tryin alloon.	ntuck 77/12 team 2-31 e vs a ng to WKU	y is 3-1 pl and e scored upset. I Sun Be excite t also ha	ST: but LY got a 22 a td in t is rare lt foe b he fans s a new	WKU j 2 yd td OT and e for ar uut this and a y HC in	umped c pass wit d WKU g n SEC is is it. Ne loss hen Bobby
Conference Away By Game Yardage Le Kentucky at Tennessee at S Alabama Morgan St Navy at ULM Bye Louisiana Troy at Georgia St at Army Bye at Texas St Arkansas St WKU Season Leat Last Four Years WKU Kentucky 2011 Rank † WKU † Kentucky 2010 Rank	iders Line 49.5 -6.5 Line 48.5 -16.5 Line	Score F 32 2 31 2 Score F 3 1 14 1 Score F	5 years at PP D Rush A 1 51-163 8 19-41 D Rush A 1 42-141 3 33-93 D Rush A	hilSteele.cc tt-Comp-Ydi 22-16-160 61-37-332 tt-Comp-Yds 27-9-93 18-7-97	TO's 2 -2 TO's -1 1	RESULT	+PTS +Y	DS F	oe Ri	Received the Recei	eiving	0 1	Positic WKU .31	On by Position Men QB/WR vs DB RB vs LB OL vs DL DL vs OL LB vs RB DB vs QB/WR ST vs ST	0.47 1.09 0.06	Honn By GG WKU Miant Loui Miant Loui By GR Flor Alak Bye at Misss Alak Misss at Van at Geo Ten Kent Las Veg +/- Rati	me m	son Lea	aders		56 Kentu Kentu	Mai 5 Points ucky by 9	argin 4.5 3.2	t : : t	to a 17- :24 left a trick 2 team to coach M would d Petrino the Cats	-0 lead. to force pt core have a lark Sto leflate h who wa s so thi	. UK on the or t	IN. Ker drove 7 . Each : the 32 " game is tryin alloon. e head ne is ju	ntuck 77/12 team 2-31 e vs a ng to WKU I man ust as	y is 3-1 pl and y scored upset. I Sun Be excite t also ha at L'vill	ST: but LY got a 2.2 a td in t is rare elt foe b e fans s a new e when	WKU j v dtd OT ann e for ar and a v HC in in. Lo	umped c pass wii d WKU g n SEC is it. Ne loss her
Conference Away By Game Yardage Le Kentucky at Tennessee at S Alabama Morgan St Navy at ULM Bye Louislana Troy at Georgia St at Army Bye at Texas St Arkansas St WKU Season Leac Last Four Years 2012 Rank WKU Kentucky 2011 Rank + WKU + Kentucky 2010 Rank WKU WKU VKENTUCKY 2010 Rank WKU Renk	tine 48.5 Line 53.5	Score F 32 2 31 2 Score F 3 1 14 1 Score F 28 1	5 years at P! 1 S1-163 8 19-41 D Rush Ai 1 42-141 3 33-93 D Rush Ai 4 33-187	hilSteele.cc tt-Comp-Yds 22-16-166 61-37-332 tt-Comp-Yds 27-9-93 18-7-97 tt-Comp-Yds 15-8-97	TO's 2 -2 TO's -1 1 TO's -2	RESULT	+PTS +Yi	DS F	oe Ri	Rece	eiving	0 1	**************************************	On by Position Men QB/WR vs DB RB vs LB OL vs DL DL vs OL LB vs RB DB vs QB/WR ST vs ST	0.47 1.09 0.06	Hon By Gä WKU Mian Loui Bye Flor at S Cz Alat Bye at Miss at Van at Geo Ten Kentr Las Veg Game G	me m	son Lea	aders		56 Kentu Kentu	Mai Lucky by 4 -5 Points Lucky by 9	argin 4.5 3.2	t : : t	to a 17- :24 left a trick 2 team to coach M would d Petrino	-0 lead. to force pt core have a lark Sto leflate h who wa s so thi	. UK on the or t	IN. Ker drove 7 . Each : the 32 " game is tryin alloon. e head ne is ju	ntuck 77/12 team 2-31 e vs a ng to WKU I man ust as	y is 3-1 pl and y scored upset. I Sun Be excite t also ha at L'vill	ST: but LY got a 2.2 a td in t is rare elt foe b e fans s a new e when	WKU j v dtd OT ann e for ar and a v HC in in. Lo	umped c pass wii d WKU g n SEC i si it. Ne loss hen Bobby ent 4-0 v
Conference Away By Game Yardage Le Kentucky at Tennessee at S Alabama Morgan St Navy at ULM Bye Louisiana Troy at Georgia St at Army Bye at Texas St Arkansas St WKU Season Leat Last Four Years WKU Kentucky 2011 Rank † WKU † Kentucky 2010 Rank	iders Line 49.5 -6.5 Line 48.5 -16.5 Line	Score F 32 2 31 2 Score F 3 1 14 1 Score F 28 1	5 years at P! 1 S1-163 8 19-41 D Rush Ai 1 42-141 3 33-93 D Rush Ai 4 33-187	hilSteele.cc tt-Comp-Ydi 22-16-160 61-37-332 tt-Comp-Yds 27-9-93 18-7-97	TO's 2 -2 TO's -1 1 TO's -2	RESULT	+PTS +Yi	DS F	oe Ri	Rece	+PTS +YD:	ME ANALYSIS	**************************************	On by Position ID Ken QB/WR vs DB RB vs LB OL vs DL DL vs OL LB vs RB DB vs QB/WR ST vs ST K vs K	0.47 1.09 0.06	Hon By Ga WKU Miaia Miaia Bye Flor at S CZ Alat Bye at Miss at Van at Geore Ten Kenti Las Veg +/- Rati Game G Comput	me m	son Lea	aders		Kentu Kentu	Maiucky by 4 .5 Points sucky by 9 sucky by 4	irgin ; ; ; ; ; ; ; ; ; ; ; ; ; ; ; ; ; ; ;	t : : t	to a 17- :24 left a trick 2 team to coach M would d Petrino the Cats	-0 lead. to force pt core have a lark Sto leflate h who wa s so thi	. UK on the or one of the or o	IN. Ker drove 7 . Each : the 32 " game is tryin alloon. e head ne is ju	ntuck 77/12 team 2-31 e vs a ng to WKU I man ust as	y is 3-1 pl and y scored upset. I Sun Be excite t also ha at L'vill	ST: but LY got a 2.2 a td in t is rare elt foe b e fans s a new e when	WKU j v dtd OT ann e for ar and a v HC in in. Lo	umped c pass wii d WKU g n SEC i si it. Ne loss hen Bobby ent 4-0 v
Conference Away By Game Yardage Le Kentucky at Tennessee at S Alabama Morgan St Navy at ULM Bye Louisiana Troy at Georgia St at Army Bye at Texas St Arkansas St WKU Season Leac Last Four Years 2012 Rank WKU Kentucky 2010 Rank WKU Kentucky 2010 Rank WKU Kentucky	rs Meeting Line 49.5 -6.5 Line 48.5 -16.5 Line 53.5 -24.5	Score F 32 2 31 2 Score F 3 1 14 1 Score F 28 1 63 2	5 years at Pi D Rush A 1 51-163 8 19-41 D Rush A 1 42-141 3 33-9 D Rush A 4 33-187 2 44-206	hilSteele.cc tt-Comp-Yds 22-16-160 61-37-332 tt-Comp-Yds 27-9-93 15-8-97 23-19-276	TO'S 2 -2 TO'S -1 1 TO'S -2 2	RESULT	+PTS +YI	DS F	oe Ri	Rece	eiving +PTS +YD:	GAME ANALYSIS	**************************************	On by Position ID Ken QB/WR vs DB RB vs LB OL vs DL DL vs OL LB vs RB DB vs QB/WR ST vs ST K vs K	0.47 1.09 0.06	Hon By Ga WKU Miaia Miaia Bye Flor at S CZ Alat Bye at Miss at Van at Geore Ten Kenti Las Veg +/- Rati Game G Comput	me me me yard min, OH isville	son Lea	aders		Kentu Kentu	Mai 5 Points ucky by 9	irgin ; ; ; ; ; ; ; ; ; ; ; ; ; ; ; ; ; ; ;	t : : t	to a 17- :24 left a trick 2 team to coach M would d Petrino the Cats	-0 lead. to forc p pt cor have a lark Sto leflate h who wa s so thi scoring	. UK of the OT. of the	rN. Kerdrove 7. Each 1. The 32 game is tryin alloon. e head me is jue with 1.	ntuck 77/12 team 2-31 e vs a ng to WKU man ust as the C	y is 3-1 pl and of scored upset. I Sun Be excite t also ha at L'vill s import ats get	ST: but LY a t d in t is rare t foe be fans s a new ant to i	WKU j 2 yd td OT and e for ar unut this and a i HC lin e he we lin. Lo	umped c pass wii d WKU g n SEC i si it. Ne loss hen Bobby ent 4-0 v
Conference Away By Game Yardage Le Kentucky at Tennessee at S Alabama Morgan St Navy at ULM Bye Louislana Troy at Georgia St at Army Bye at Texas St Arkansas St WKU Season Leac Last Four Years 2012 Rank WKU Kentucky 2011 Rank + WKU + Kentucky 2010 Rank WKU WKU VKENTUCKY 2010 Rank WKU Renk	rs Meeting Line 49.5 -6.5 Line 48.5 -16.5 Line 53.5 -24.5	Score F 32 2 31 2 Score F 3 1 14 1 Score F 28 1 63 2	5 years at P! 1 S1-163 8 19-41 D Rush Ai 1 42-141 3 33-93 D Rush Ai 4 33-187	hilSteele.cc tt-Comp-Yds 22-16-160 61-37-332 tt-Comp-Yds 27-9-93 15-8-97 23-19-276	TO'S 2 -2 TO'S -1 1 TO'S -2 2			DS FO	oe RI			GAME ANALYSIS	Positic WKU .31 .09	On by Position Ween QB/WR vs DB RB vs LB OL vs OL LB vs RB DB vs QB/WR ST vs ST K vs K Coaching Staff	0.47 1.09 0.06 0.08 0.85	Hon By Ga WKU Miaia Miaia Bye Flor at S CZ Alat Bye at Miss at Van at Geore Ten Kenti Las Veg +/- Rati Game G Comput	me m	son Lea	aders		Kentu Kentu Kentu Kentu	Mai Licky by 4 Sicky by 9 Licky by 9 Licky by 4 Mai Mai Mai Mai Mai Mai Mai Mai Mai Mai	ergin 4.5 ; ; ; ; ; ; ; ; ; ; ; ; ; ; ; ; ; ; ;	t : : t	to a 17- :24 left a trick 2 team to coach M would d Petrino the Cats	-0 lead. to forc p pt cor have a lark Sto leflate h who wa s so thi scoring	. UK of the OT. of the	rN. Kerdrove 7. Each 1. The 32 game is tryin alloon. e head me is jue with 1.	ntuck 77/12 team 2-31 e vs a ng to WKU man ust as the C	y is 3-1 pl and y scored upset. I Sun Be excite t also ha at L'vill	ST: but LY a t d in t is rare t foe be fans s a new ant to i	WKU j 2 yd td OT and e for ar unut this and a i HC lin e he we lin. Lo	umped c pass wii d WKU g n SEC i si it. Ne loss hen Bobby ent 4-0 v
Conference Away By Game Yardage Le Kentucky at Tennessee at S Alabama Morgan St Navy at ULM Bye Louisiana Troy at Georgia St at Army Bye at Texas St Arkansas St WKU Season Leac Last Four Years 2012 Rank WKU Kentucky 2010 Rank WKU Kentucky 2010 Rank WKU Kentucky	rs Meeting Line 49.5 -6.5 Line 48.5 -16.5 Line 53.5 -24.5	Score F 32 2 31 2 Score F 3 1 14 1 Score F 28 1 63 2	5 years at Pi D Rush A 1 51-163 8 19-41 D Rush A 1 42-141 3 33-9 D Rush A 4 33-187 2 44-206	hilSteele.cc tt-Comp-Yds 22-16-160 61-37-332 tt-Comp-Yds 27-9-93 15-8-97 23-19-276	TO'S 2 -2 TO'S -1 1 TO'S -2 2		+PTS +Y	DS FO	oe RI			GAME ANALYSIS	20sitic WKU .31 .09 .666 .85 .91	On by Position Graph War vs DB RB vs LB OL vs DL DL vs OL LB vs RB DB vs QB/WR ST vs ST K vs K Coaching Staff	0.47 1.09 0.06 0.85 2.55	Hon By Gä WKU Mian Loui Bye Flor at S Cz Alat Bye at Miss at Van at Geo Ten Kent Las Veg Game G Comput	me m	son Lea	aders		Kentu Kentu Kentu Kentu	Maiucky by 4 .5 Points sucky by 9 sucky by 4	ergin 4.5 ; ; ; ; ; ; ; ; ; ; ; ; ; ; ; ; ; ; ;	t : : t	to a 17- :24 left a trick 2 team to coach M would d Petrino the Cats	-0 lead. to forc p pt cor have a lark Sto leflate h who wa s so thi scoring	. UK of the OT. of the	rN. Kerdrove 7. Each 1. The 32 game is tryin alloon. e head me is jue with 1.	ntuck 77/12 team 2-31 e vs a ng to WKU man ust as the C	y is 3-1 pl and of scored upset. I Sun Be excite t also ha at L'vill s import ats get	ST: but LY a t d in t is rare t foe be fans s a new ant to i	WKU j 2 yd td OT and e for ar unut this and a i HC lin e he we lin. Lo	umped c pass wii d WKU g n SEC i si it. Ne loss hen Bobby ent 4-0 v


Miami, OH Redhawks	OVERALL: 0-0 CONF:	OVERALL: 0-0 CONF:		Marsha	II Thundering Herd
TM FOE TM FOE AP TEAMPS RANK FOE	0-0 NCAA RANKII	0-0		OE TM FOE AP	TEAMPS RANK FOE
REC REC CONF CONF +/- +/- TM FOE DATE FOE SCORE W/L OFF DEF ST OFF DEF ST 123 130 8/31 at Marshall 118 109 73 16 56 81	2012 FINAL RAN		REC REC CONF CO	ONF +/- +/- TM FOE DAT 130 123 8/31	
9/7 at Kentucky				9/7	Gardner-Webb
9/14 Bye	Miami, OH	Marshall		9/14	at Ohio
9/21 Cincinnati	#124 Rush Off			9/21	The state of the s
9/28 at Illinois 10/5 C Michigan	#23 Pass Off #77 Total Off	#2 #7		9/28 10/5	
10/12 at UMass	#93 Score Off				2 at FAU
10/19 Akron	#115 Sks Allowe			10/1	
10/26 at Ohio	#125 Rush Def				4 at Middle Tenn
11/2 Bye	#53 Pass Def			11/2	
11/5 Bowling Green 11/13 at Kent St	#108 Total Def #104 Score De			11/9	UAB 4 at Tulsa
11/19 Buffalo	#111 Sks By	#26			3 at FIU
11/29 at Ball St	#110 Ypg Diff			11/2	9 E Carolina
	-5 Total TO's	-2			
Net Offense Comp Yds Defense Comp Yds				Net Off	ense Comp Yds Defense Comp Yds
Score Yds FD TO's FD RY-RA YPC Att Pass Sks FD RY-RA YPC Att Pass Sks			Score	Yds FD TO's FD RY-F	
at Marshall			Miami, OH Gardner-Webb		
at Kentucky Bye			at Ohio		
Cincinnati			at Virginia Tech		
at Illinois	10		Bye		
C Michigan	es		UTSA		
at UMass Akron	(S erag	Ā	at FAU Bye		
at Ohio	e g	<u>е</u>	at Middle Tenn		
Вуе	Redhawks k Team Ave	I	S Miss		
Bowling Green	ء م	пg	UAB		
at Kent St	eam	-≣	at Tulsa		
Buffalo at Ball St	<u> </u>	æ	at FIU E Carolina		
at sum st		Thunderin	L caronila		
		2			
Average	Miami, OF	F	Average		
Conference	Miami, tly Leade	=	Conference		
Away By Game Yardage Leaders Passing Rushing Receiving	E ĕ	arshall	Home By Game Yardage Lead	lers Passing	Rushing Receiving
at Marshall		Ś	Miami, OH		
at Kentucky	Z Z	≅	Gardner-Webb		
Bye Cincinnati	9	Σ	at Ohio at Virginia Tech		
at Illinois	Š		Bye		
C Michigan			UTSA		
at UMass			at FAU		
Akron			Bye		
at Ohio Bye			at Middle Tenn S Miss		
Bowling Green			UAB		
at Kent St	Position by Positi	ion Edges	at Tulsa		
Buffalo	Miami, OH	Marshall			
at Ball St	QB/WR vs I	OB 0.11	E Carolina		
					Book Bok
	RB vs LB	0.74			Best Bet
Miami, OH Season Leaders	OL vs DL	0.93	Marshall Season Leade	ers	Marshall
Last Four Years Meetings (Last 15 years at PhilSteele.com) Common Foes	DI	4.65	Category	Team Margin	PHIL'S FORECAST:
2012 Rank Line Score FD Rush Att-Comp-Yds TO's RESULT +PTS +YDS Foe RESULT +PTS +YDS	DL vs OL	1.65	Las Vegas Line		
		2.02		Marshall by 17.5	Last met in 2004, when Marshall was a member of the MAC
YTD: NONE	LB vs RB				(33-25 Herd win). Marshall is on a 6-1 in the series while Miami is 30-10-1 all-time. Marshall might be the most
YTD: NONE			Las Vegas Total	60 5 Dointe	
YTD: NONE	LB vs RB	VR 2.47		69.5 Points	improved tm in the country with 15 ret st'rs, lots of BCS
YTD: NONE	DB vs QB/V			69.5 Points Marshall by 11.4	improved tm in the country with 15 ret st'rs, lots of BCS conf transfers and QB Cato back. Miami underachieved LY
YTD: NONE			+/- Ratings	Marshall by 11.4	improved tm in the country with 15 ret st'rs, lots of BCS conf transfers and QB Cato back. Miami underachieved LY and loses their QB Dysert and #1 WR Harwell, their 2 best
YTD: NONE	DB vs QB/V				improved tm in the country with 15 ret st'rs, lots of BCS conf transfers and QB Cato back. Miami underachieved LY and loses their QB Dysert and #1 WR Harwell, their 2 best players. Miami's 6 road losses LY were by 25.5 ppg. MU is 1
YTD: NONE	DB vs QB/V		+/- Ratings	Marshall by 11.4 Marshall by 16.1	improved tm in the country with 15 ret st'rs, lots of BCS conf transfers and QB Cato back. Miami underachieved LY and loses their QB Dysert and #1 WR Harwell, their 2 best players. Miami's 6 road losses LY were by 25.5 ppg. MU is 1 8 in road openers while the Thundering Herd have won 6 of
YTD: NONE	DB vs QB/V		+/- Ratings Game Grade Computer Yards	Marshall by 11.4	improved tm in the country with 15 ret st'rs, lots of BCS conf transfers and QB Cato back. Miami underachieved LY and loses their QB Dysert and #1 WR Harwell, their 2 best players. Miami's 6 road losses LY were by 25.5 ppg. MU is 1
YTD: NONE 2011 Rank Line Score FD Rush Att-Comp-Yds TO's	DB vs QB/V 0.29 ST vs ST K vs K		+/- Ratings Game Grade Computer Yards	Marshall by 11.4 Marshall by 16.1 Marshall 616-328	improved tm in the country with 15 ret st'rs, lots of BCS conf transfers and QB Cato back. Miami underachieved LY and loses their QB Dysert and #1 WR Harwell, their 2 best players. Miami's 6 road losses LY were by 25.5 ppg. MU is 1 8 in road openers while the Thundering Herd have won 6 of 8 home openers and get their season started off with a
YTD: NONE	DB vs QB/V 0.29 ST vs ST K vs K		+/- Ratings Game Grade Computer Yards Computer Points	Marshall by 11.4 Marshall by 16.1	improved tm in the country with 15 ret st'rs, lots of BCS conf transfers and QB Cato back. Miami underachieved LY and loses their QB Dysert and #1 WR Harwell, their 2 best players. Miami's 6 road losses LY were by 25.5 ppg. MU is 1 8 in road openers while the Thundering Herd have won 6 of 8 home openers and get their season started off with a convincing win.
2011 Rank Line Score FD Rush Att-Comp-Yds TO's 2010 Rank Line Score FD Rush Att-Comp-Yds TO's	DB vs QB/V 0.29 ST vs ST K vs K Coaching St	aff 0.75	+/- Ratings Game Grade Computer Yards Computer Points	Marshall by 11.4 Marshall by 16.1 Marshall 616-328	improved tm in the country with 15 ret st'rs, lots of BCS conf transfers and QB Cato back. Miami underachieved LY and loses their QB Dysert and #1 WR Harwell, their 2 best players. Miami's 6 road losses LY were by 25.5 ppg. MU is 1 8 in road openers while the Thundering Herd have won 6 of 8 home openers and get their season started off with a

Miss St Bulldogs	OVERALL: OVERALL: 0-0 0-0		Oklahoma St Cowboys
Bulldogs Logs TM FOE TM FOE TM FOE AP TEAMPS RANK FOE	CONF: CONF: 0-0 0-0	TM FOE TM FOE TM	
REC REC CONF CONF +/- +/- TM FOE DATE FOE SCORE W/L OFF DEF ST OFF DEF ST	NCAA RANKINGS 2012 FINAL RANKINGS	REC REC CONF CONF +/-	- +/- TM FOE DATE FOE SCORE W/L OFF DEF ST OFF DEF ST
136 159 13 8/31 Oklahoma St 39 34 14 12 17 78 9/7 Alcorn St	2012 FINAL RANKINGS	#N//	'A 136 13 8/31 Miss St #N/A #N/A ### 39 34 14 9/7 at UTSA
9/14 at Auburn	Miss St Oklahoma St		9/14 Lamar
9/21 Troy	#85 Rush Off #21		9/21 Bye
9/28 Bye	#59 Pass Off #8		9/28 at West Virginia
10/5 LSU	#81 Total Off #5 #62 Score Off #3		10/5 Kansas St
10/12 Bowling Green 10/19 Bye	#62 Score Off #3 #37 Sks Allowed #12		10/12 Bye 10/19 TCU
10/24 Kentucky	#69 Rush Def #38		10/26 at Iowa St
11/2 at S Carolina	#46 Pass Def #116		11/2 at Texas Tech
11/9 at Texas A&M	#54 Total Def #83		11/7 Kansas
11/16 Alabama	#34 Score Def #64 #76 Sks By #10		11/16 at Texas
11/23 at Arkansas 11/28 Mississippi	#76 Sks By #10 #102 Ypg Diff #63		11/23 Baylor 11/30 Bye
	+16 Total TO's 0		12/7 Oklahoma
Net Offense Comp Yds Defense Comp Yds Score Yds FD TO's FD RY-RA YPC Att Pass Sks FD RY-RA YPC Att Pass Sks		Score Yds	Net Offense Comp Yds Defense Comp Yds s FD TO's FD RY-RA YPC Att Pass Sks FD RY-RA YPC Att Pass Sks
Oklahoma St		Miss St	
Alcorn St		at UTSA	
at Auburn		Lamar	
Troy Bye		Bye at West Virginia	
LSU	S	Kansas St	
Bowling Green	<u> </u>	Bye	
Bye	S S	TCU	
Kentucky at S Carolina	dogs am Averages owboys	at Iowa St at Texas Tech	
at Texas A&M	gs A d	Kansas	
Alabama	<u>o</u> E §	at Texas	
at Arkansas	ulldog Team : Cow	Baylor	
Mississippi		Bye	
		Oklahoma	
Average	Miss St Weekly Leaders Oklahoma	Average	
Conference	SS DE LO	Conference	
Away By Game Yardage Leaders Passing Rushing Receiving	Miss S dy Leadel Oklahom	Home By Game Yardage Leaders	Passing Rushing Receiving
Oklahoma St		Miss St	rassing Rushing Receiving
Alcorn St	5 5	at UTSA	
at Auburn	0	Lamar	
Troy Bye	š	Bye at West Virginia	
LSU		Kansas St	
Bowling Green		Bye	
Bye		TCU	
Kentucky		at Iowa St	
at S Carolina at Texas A&M		at Texas Tech Kansas	
Alabama	Position by Position Edges	at Texas	
at Arkansas	Miss St Oklahoma St		
Mississippi	QB/WR vs DB 0.66	Bye	
		Oklahoma	
	RB vs LB 0.52		
Miss St Season Leaders	0.49 OL vs DL	Oklahoma St Season Leaders	
Last Four Years Meetings (Last 15 years at PhilSteele.com) Common Foes	DI OI	Category Team	m Margin PHIL'S FORECAST:
2012 Rank Line Score FD Rush Att-Comp-Yds TO's RESULT +PTS +YDS Foe RESULT +PTS +YDS	DL vs OL 0.16	Las Vegas Line	
YTD: NONE	LB vs RB 0.25		Oklahoma St by 12.5 Reliant Stadium in Houston, TX. This is a legitimate
ত্		Las Vegas Total	neutral gm with both tms being the same distance from
2011 Rank Line Score FD Rush Att-Comp-Yds TO's	DB vs QB/WR 1.56		Houston. Last meeting was in '99, a 29-11 MSU win. LY
į į	1.89 ST vs ST	+/- Ratings	Oklahoma St by 22.8 Miss St faced 4 ranked foes and lost by an avg of 23 ppg
2	2.05	Game Grade	with the closest loss by 14. OSU does have 15 ret st'rs vs 12 for MSU. While both teams were 8-5 LY the favored
2010 Rank Line Score FD Rush Att-Comp-Yds TO's	K vs K		Cowpokes are a Top 10 talented team vs a Miss St team
2011 Rank Line Score FD Rush Att-Comp-Yds TO's 2010 Rank Line Score FD Rush Att-Comp-Yds TO's		Computer Yards	Oklahoma St 501-371 that will struggle to get back to a bowl.
	Coaching Staff 0.40		
2		Computer Points	
		Computer Points	Oklahoma St 38-21
2009 Rank Line Score FD Rush Att-Comp-Yds TO's	2.38 Total 3.56	Computer Points Phil Steele	OKLAHOMA ST 38 MISS ST 21

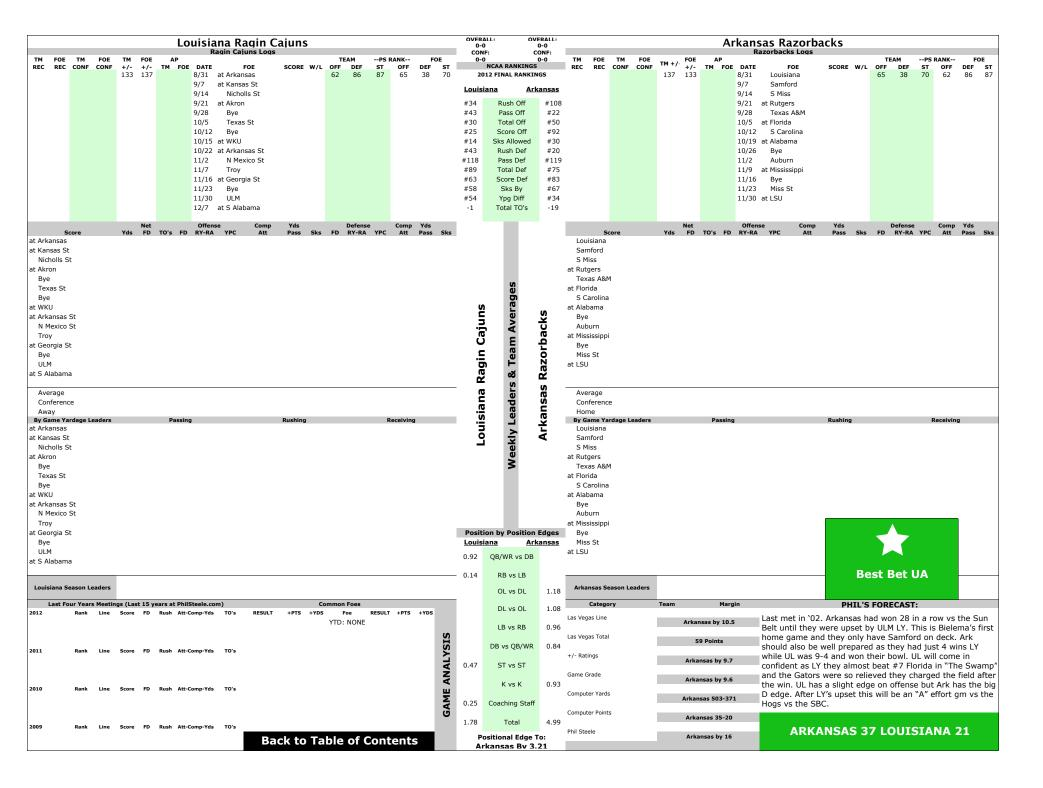
		ULM India					OVER	0	ERALL: 0-0						C		oma Soor	iers				
TM FOE TM FO	E TM FOE AP	Indians Loc	S	TEAM -	PS RANK	FOE	CON 0-0	0	ONF: 0-0	TM FC		FOE	TM F	OE	AP	5	ooners Logs		TEAM	PS R	ANK	FOE
REC REC CONF COM	IF +/- +/- TM FOE		SCORE W/L	OFF DEF	ST OFF	DEF ST		NCAA RANKINGS		REC R	EC CONF	CONF	+/- +	+/- TM	4 FOE		FOE	SCORE W	/L OFF DE			F ST
	128 148 16	8/31 at Oklahoma		76 88	97 7	19 6	20	012 FINAL RANKIN	IGS				148 1	128 16		8/31 9/7	ULM West Virginia		7 1	9 6	76 88	97
		9/7 Grambling 9/14 at Wake Fore	st				UL	M Okla	<u>ahoma</u>							9/14	Tulsa					
		9/21 at Baylor					#88	Rush Off	#61							9/21	Bye					
		9/28 Tulane					#28	Pass Off	#6								t Notre Dame					
		10/3 WKU					#43	Total Off	#13							10/5	TCU					
		10/12 at Texas St					#33	Score Off	#16							10/12	Texas					
		10/19 Bye					#75	Sks Allowed	#18								t Kansas					
		10/26 Georgia St					#40	Rush Def	#92							10/26	Texas Tech					
		10/31 at Troy					#114	Pass Def	#29							11/2	Bye					
		11/9 Arkansas 9 11/16 Bye	·C				#80 #73	Total Def Score Def	#66 #50							11/7 a 11/16	Iowa St					
		11/23 at S Alabama					#64	Sks By	#19								t Kansas St					
		11/30 at Louisiana					#71	Ypg Diff	#63							,						
							+7	Total TO's	-4							12/7 a	t Oklahoma St					
Score	Net Yds FD TO's FD	Offense Co	mp Yds itt Pass Sks	Defense FD RY-RA	Comp	Yds Pass Sks					Score			Net FD TO'	's FD	Offense RY-RA	YPC Att	Yds Pass Si	Defe s FD RY-	nse RA YPC	Comp Yds Att Pass	s Sks
at Oklahoma	145 15 165 15	Ki III		TD KI KK	no au	russ sks				ULM	50010		143			101	ne au	. 433	ID KI		ALL TUS	, 5165
Grambling										West V	irginia											
at Wake Forest										Tulsa												
at Baylor										Bye												
Tulane								v		at Notre D	ame											
WKU at Texas St								erages		TCU Texas												
Bye								Ď,		at Kansas												
Georgia St								ē		Texas												
at Troy									ooners	Bye												
Arkansas St							ď	, [2]	<u>e</u>	at Baylor												
Bye							ž	<u> </u>	5	Iowa S												
at S Alabama							<u>.c</u>	ea	Ò	at Kansas	St											
at Louisiana							7	· 5	Ñ													
							Indian	∞ ∞	e –	at Oklaho	ma St											
Average							5	Leaders	Oklahom	Averag	e											
Conference							Σ	i 8	ػ	Confere												
Away							=	g	<u>a</u>	Home												
By Game Yardage Leader	s Passin	g	Rushing		Receivin	ng		Ľ	쏫	By Game	Yardage	Leaders			Passing	1		Rushing		Re	eceiving	
at Oklahoma Grambling								eekly	O	ULM West V	irainia											
at Wake Forest								χ		Tulsa	ii gii iia											
at Baylor								ŏ		Bye												
Tulane								≥		at Notre D	ame											
WKU										TCU												
at Texas St										Texas												
Bye										at Kansas												
Georgia St										Texas	Гесh											
at Troy Arkansas St										Bye at Baylor												
Bye							Posit	ion by Position	Edges		t											
at S Alabama							UL			at Kansas												
at Louisiana											-											
								QB/WR vs DB	0.77	at Oklaho	ma St											
							_	RB vs LB	1.53													
ULM Season Leaders										Oklahom	a Season	Leaders										
OLM Season Leaders								OL vs DL	0.29	Oklanom	a sedson	Leauers										
	tings (Last 15 years at Phil			Common Foes				DL vs OL	2.02	Cat	egory		Team		Margii	in		PHIL	'S FORECA	ST:		
2012 Rank Lin	Score FD Rush Att-0	Comp-Yds TO's RE	SULT +PTS +YDS		SULT +PTS	+YDS		DE 43 OE	2.02	Las Vegas L	ine						Y ULM took o	n 3 teams f	rom BCS co	onf losin	by 3 an	d 5
				YTD: NONE				LB vs RB	2.26	.3.7-			C	Oklahoma	a by 23.5		and upsetting					
						S				Las Vegas T	otal			59.5 P	Pointe		pener on dec					
2011 Rank Lin	e Score FD Rush Att-0	Comp-Yds TO's				SI		DB vs QB/WR	2.24					39.5 P	Jines	la la	arge edges or	n offense an	d defense a	as well a	s on ST's	. ULM
Kuin Liii	ALC	. ,								+/- Ratings			C	Oklahoma	a by 25.6		s 0-8 vs the E					
						₹		ST vs ST	1.26	C C :	_				,	r	nuch more ex					
						4		K va K	1 55	Game Grade	9		C	Oklahoma	a by 24.7		hey will be co					
2010 Rank Lin	Score FD Rush Att-0	Comp-Yds TO's				ш		K vs K	1.55	Computer Y	ards					F	none of those preaking in a i					
						Σ		Coaching Staff	1.05	Joinputer 1			0	klahoma	a 578-307		onfidence.	iew iiosii Q	ט, טענ Will	iieeu to I	nave IIIIII	yaili
						GAME ANALYSIS			2.25	Computer P	oints						.cidericei					
2009 Rank Lin	e Score FD Rush Att-0	Comp-Vds TO's					0.00	Total	12.97					Uklahom	na 42-17							
Kank Lin	. эсоге го кusn Att-(comp-rus IU's						ositional Edge T	īo:	Phil Steele				Oklahom	na by 24		C	KLAHO	MA 41	ULM 1	L 7	
			Back to Ta	ible of Co	ontent	S		ositionai Edge i lahoma Bv 12						CKIGHOM	0 / 24							
1							UK															

Texas St Bobcats	OVER 0-	0 0	RALL: D-0		S Mis	ss Golden Eagles
Bobcats Logs TM FOE TM FOE TM FOE AP TEAMPS RANK FOE	CON 0-	0 0	ONF: 0-0	TM FOE TM FOE	TM FOE AP	Golden Eagles Logs TEAMPS RANK FOE
REC REC CONF CONF +/- +/- TM FOE DATE FOE SCORE W/L OFF DEF ST OFF DEF ST 115 120 8/31 at S Miss 122 92 10 116 84 60		NCAA RANKINGS 012 FINAL RANKING		REC REC CONF CONF	+/- +/- TM FOE DAT 120 115 8/29	
9/7 Prairie View A&M					9/7	at Nebraska
9/14 Bye	Texa		Miss		9/14	
9/21 at Texas Tech 9/28 Wyoming	#46 #97	Rush Off Pass Off	#64 #114		9/21 9/28	
10/5 at Louisiana	#82	Total Off	#110		10/5	
10/12 ULM	#68	Score Off	#113		10/1	
10/19 Georgia St	#80	Sks Allowed	#90			9 at E Carolina
10/26 S Alabama 11/2 at Idaho	#121 #95	Rush Def Pass Def	#111 #44		10/2 11/2	
11/9 Bye	#121	Total Def	#86		11/9	
11/16 at Arkansas St	#101	Score Def	#117		11/1	
11/23 WKU 11/29 at Troy	#114 #119	Sks By Ypg Diff	#113 #94		11/2 11/3	
11/25 dt 110y	+10	Total TO's	-16		11/3	O OAB
	_					
Net Offense Comp Yds Defense Comp Yds Score Yds FD TO's FD RY-RA YPC Att Pass Sks FD RY-RA YPC Att Pass Sks	s			Score	Net Office Yds FD TO's FD RY-F	ense Comp Yds Defense Comp Yds RA YPC Att Pass Sks FD RY-RA YPC Att Pass Sks
at S Miss				Texas St		
Prairie View A&N Bye				at Nebraska at Arkansas		
at Texas Tech				Bye		
Wyoming		10		at Boise St		
at Louisiana		Averages		FIU		
ULM Georgia St		Ġ,		Bye at E Carolina		
S Alabama		ē	es	North Texas		
at Idaho	Ţ	3 € -	₹	at Marshall		
Bye at Arkansas St	'n	5 E .	ag	at La Tech FAU		
WKU	3	Team	Ē.	Middle Tenn		
at Troy	۵		eu	UAB		
	St Robcate	ු න් :	olde			
Average	_ "	eekly Leaders	Ĝ	Average		
Conference	Texac	g g	_	Conference		
Away By Game Yardage Leaders Passing Rushing Receiving	_		Miss	Home By Game Yardage Leaders	Passing	Rushing Receiving
at S Miss		- 12 3		Texas St	rassing	Rusning Receiving
Prairie View A&M		₹ (S	at Nebraska		
Bye at Texas Tech		9		at Arkansas Bye		
Wyoming		\$		at Boise St		
at Louisiana				FIU		
ULM Out to G				Bye		
Georgia St S Alabama				at E Carolina North Texas		
at Idaho				at Marshall		
Bye				at La Tech		
at Arkansas St WKU	Posit Texa	tion by Position E	Edges <u>Miss</u>	FAU Middle Tenn		
at Troy	1000			UAB		
		QB/WR vs DB	0.32			
	0.22	RB vs LB				
Texas St Season Leaders		OL vs DL	0.13	S Miss Season Leaders		
Last Four Years Meetings (Last 15 years at PhilSteele.com) Common Foes	- c			Category	Team Margin	PHIL'S FORECAST:
2012 Rank Line Score FD Rush Att-Comp-Yds TO's RESULT +PTS +YDS Foe RESULT +PTS +YDS	0.47	DL vs OL		Las Vegas Line		First meeting. S Miss figures to be one of the most
YTD: NONE		LB vs RB	1.31	-3	Southern Miss by 7.5	improved tms in the country and this is new HC Monken's
S	;	DD	0.01	Las Vegas Total	56 Points	1st HG. They are coming off a winless season and need
2011 Rank Line Score FD Rush Att-Comp-Yds TO's	1	DB vs QB/WR	0.28	+/- Ratings		to open with a strong victory, especially with Nebraska, Arkansas and Boise St on deck. LY the Bobcats also
	2.00	ST vs ST		., namg	Southern Miss by 8	started the season off on the road versus a CUSA team
Z				Game Grade	Southern Miss by 3	and pulled the huge upset beating Houston 30-13. SM
		K vs K	0.20			has 13 ret st'rs while TXST has 15. SM is 13-1 in home
2010 Rank Line Score FD Rush Att-Comp-Yds TO's	1	K VS K		Computer Yards		
2010 Rank Line Score FD Rush Att-Comp-Yds TO's	1.75	Coaching Staff		Computer Yards	Southern Miss 400-298	openers, more talented and this will be an "A" game
2011 Rank Line Score FD Rush Att-Comp-Yds TO's 2010 Rank Line Score FD Rush Att-Comp-Yds TO's		Coaching Staff		Computer Yards Computer Points		openers, more talented and this will be an "A" game effort.
2010 Rank Line Score FD Rush Att-Comp-Yds TO's 2009 Rank Line Score FD Rush Att-Comp-Yds TO's	1.75		2.24	Computer Points	Southern Miss 400-298 Southern Miss 31-21	effort.
	4.44 P	Coaching Staff	o:	·		

					o St Agg	ies					OVER	0	/ERALL: 0-0							as Longh					
TM FOE TM	FOE	TM FOE	AP	Ag	gies Logs		TEAM	PS RAN	NK	FOE	CON 0-0		CONF: 0-0	TM F	ов тм	FOE	TM F	DE AP		Longhorns Log	ĮS		TEAM -	-PS RANK	- FOE
REC REC CONF	IF CONF	+/- +/-	TM FO		FOE	SCORE W/L	OFF DEF	ST (OFF D	EF ST		NCAA RANKINGS	5			F CONF	+/- +	/- TM F		FOE			OFF DEF	ST OFF	DEF ST
		108 154	15		exas		117 100	120	2	2 16	20	012 FINAL RANKI	NGS				#N/A 10	08 15	8/31	N Mexico St	:		#N/A #N/A #	## 117	100 120
					finnesota JTEP						N Mexi	ico St	<u> Texas</u>						9/7	at BYU					
				9/14 U 9/21 at U							#119	Rush Off	#54						9/14 9/21	Mississippi Kansas St					
					San Diego St						#60	Pass Off	#42						9/28	Bye					
					lew Mexico						#104	Total Off	#41						10/3	at Iowa St					
					Bye						#115	Score Off	#24						10/12	Oklahoma					
				10/19 F	lice						#122	Sks Allowed	#24						10/19	Bye					
					BILENE CHRIS	Г					#116	Rush Def	#91						10/26						
					ouisiana						#97	Pass Def	#36						11/2	Kansas					
					Boston College						#116	Total Def	#69 #74						11/9	at West Virgini					
				11/16 E 11/23 at F	Bye All						#122 #120	Score Def Sks By	#74						11/16 11/23		ot.				
					daho						#123	Ypg Diff	#17						11/28						
											-18	Total TO's	+5							at Baylor					
Score		Net Vdc ED	TO's ED	Offense O RY-RA Y	Comp PC Att	Yds Pass Sks	Defense FD RY-RA	e C	Comp Y Att Pa	'ds ass Sks					Score		Vds E	et D TO's F	Offen	ise Coi	mp Yds tt Pass	Sks	Defense FD RY-RA	Comp	Yds Pass Sks
at Texas		TUS FD	IUS FL	KI-KA II	PC ALL	Pass Sks	FD RI-RA	IFC	ALL P	d55 JR5				N Mex			ius r	D 105 F	D RI-RA	TPC A	LL PASS	SKS	FD RI-RA	IFC ALL	rass sks
Minnesota														at BYU											
UTEP														Mississ	ippi										
at UCLA														Kansas	St										
San Diego St												· ·		Bye											
at New Mexico												rages		at Iowa S											
Bye Rice												3 6		Oklahom	a										
ABILENE CHRIS	ST.											41		Bye at TCU											
at Louisiana											ď	3	S	Kansas	;										
Boston College	2										ij			at West V											
Bye											Aggies	eam	5	Oklaho	ma St										
at FAU											⋖	į į	Longhorn	Bye											
Idaho											Ġ	5 5	5,	Texas	Tech										
													o.	at Baylor											
Average											- Mexico	Leaders	-S	Averag	ie.										
Conference											×	g a	æ	Confer											
Away											4	g c	ě	Home											
By Game Yardage	e Leaders		Passir	ng		Rushing		Rece	eiving			_	Ĕ	By Gam		e Leaders		Pass	ing		Rushin	ıg		Receivir	ng
at Texas Minnesota											Z	eekly	-	N Mex at BYU	co St										
UTEP												X		Mississ	inni										
at UCLA												Õ		Kansas											
San Diego St												>		Bye											
at New Mexico														at Iowa S											
Bye														Oklahom	a										
Rice	C-													Bye											
ABILENE CHRIS at Louisiana	5													at TCU Kansas											
Boston College														at West \											
Bye	•										Posit	ion by Position	Edges	Oklaho											
at FAU											N Mexi		Texas	Bye											
Idaho												QB/WR vs DB		Texas	Tech										
												20/ **K V3 DB	1.00	at Baylor											
											-	RB vs LB	2.76												
N Mexico St Season	n Leaders														Season L	eaders									
												OL vs DL	2.69												
Last Four Yea							Common Foes	prov				DL vs OL	2.69	Ca	tegory		Team	Ma	rgin		Р	HIL'S	FORECAST:		
2012 Rank	k Line	score FD	Rush Att	-Comp-Yds TO	D's RESULT	+PTS +YDS	S Foe YTD: NONE	RESULT +	+PTS +1	TUS				Las Vegas I	ine			Texas by 42		Angies are	0-4 vs Te	xas. e	ach loss by a	at least 3	30 nts.
							TID. NONE					LB vs RB	2.58					TEXAS Dy 4.					NMSt lost 66		
										IS				Las Vegas	Total			58 Points					country but		
2011 Rank	k Line	Score FD	Rush Att	-Comp-Yds To	D's					S		DB vs QB/WR	2.27	1 / P=#-									e Miss and K		
										Ę		ST vs ST	1.60	+/- Ratings				Texas by 50	3				m that beat		
										Ž		31 78 31	1.00	Game Grad	e								n improved t		
		_								₹		K vs K	1.66		-			Texas by 39		in road ope	ners and	have t	he nation's l	ongest b	oowl
2010 Rank	k Line	Score FD	Rush Att	-Comp-Yds To	D's					#				Computer \	ards (T		drought at	53 years.	UT ha	ıs won 13 stı	r home o	
										GAME ANALYSIS		Coaching Staff	1.95					Texas 604-1	94	38 ppg and	look for r	nore c	of the same	here.	
										G				Computer I	oints			Texas 51-6							
2009 Rank	k Line	Score FD	Rush Att	-Comp-Yds TO	D's						0.00	Total	19.87					. CAUS SI-0			VACE		W MENT	CO CT	
					Da	ck to Te	able of C	`onte	nte		P	ositional Edge	To:	Phil Steele				Texas by 4	•	IE	XAS 52	2 NE	W MEXI	CUSI	1
					Ба	SK LO I a	ible of C	onte	IIIIS			Texas Bv 19.8													
										_															



Toledo Rockets	OVERALL: OVERALL 0-0 0-0	Florida Gators									
Rockets Logs TM FOE TM FOE TM FOE AP TEAMPS RANK FOE	CONF: CONF: 0-0 0-0	TM FOE TM FOE	Gators Logs TM FOE AP TEAMPS RANK FOE								
REC REC CONF CONF +/- +/- TM FOE DATE FOE SCORE W/L OFF DEF ST OFF DEF ST 129 141 10 8/31 at Florida 35 106 2 26 7 19	NCAA RANKINGS 2012 FINAL RANKINGS	REC REC CONF CONF	+/- +/- TM FOE DATE FOE SCORE W/L OFF DEF ST OFF DEF ST 141 129 10 8/31 Toledo 26 7 19 35 106 2								
9/7 at Missouri			9/7 at Miami, Fl								
9/14 E Washington	<u>Toledo</u> <u>Florida</u>	1	9/14 Bye								
9/21 at C Michigan	#35 Rush Off #3		9/21 Tennessee								
9/28 at Ball St 10/5 W Michigan	#49 Pass Off #1 #33 Total Off #1		9/28 at Kentucky 10/5 Arkansas								
10/12 Bye	#45 Score Off #7		10/12 at LSU								
10/19 Navy	#69 Sks Allowed #1		10/19 at Missouri								
10/26 at Bowling Green	#80 Rush Def #		10/26 Bye								
11/2 E Michigan 11/9 Bye	#122 Pass Def #1 #114 Total Def #		11/2 Georgia 11/9 Vanderbilt								
11/12 Buffalo	#67 Score Def #		11/16 at S Carolina								
11/20 N Illinois	#86 Sks By #4		11/23 Ga Southern								
11/29 at Akron	#71 Ypg Diff #4 +7 Total TO's +1		11/30 Florida St								
	17 10001103 11										
Net Offense Comp Yds Defense Comp Yds Score Yds FD TO's FD RY-RA YPC Att Pass Sks FD RY-RA YPC Att Pass Sks		Score	Net Offense Comp Yds Defense Comp Yds Yds FD TO's FD RY-RA YPC Att Pass Sks FD RY-RA YPC Att Pass Sks								
at Florida		Toledo									
at Missouri		at Miami, Fl									
E Washington at C Michigan		Bye Tennessee									
at Ball St		at Kentucky									
W Michigan	Averages	Arkansas									
Bye Navy	ag	at LSU at Missouri									
at Bowling Green	ā	Bye									
E Michigan	,	Georgia									
Bye	rs r	Vanderbilt									
Buffalo N Illinois	ocket: Team Sators	at S Carolina Ga Southern									
at Akron	toc Ga	Florida St									
	<u> </u>										
Average	Toledo I Weekly Leaders &	Average									
Conference	de de	Conference									
Away	C B E	Home									
By Game Yardage Leaders Passing Rushing Receiving at Florida		By Game Yardage Leaders Toledo	Passing Rushing Receiving								
at Missouri	₹	at Miami, Fl									
E Washington	O	Bye									
at C Michigan at Ball St	š	Tennessee at Kentucky									
W Michigan		Arkansas									
Bye		at LSU									
Navy at Bowling Green		at Missouri Bye									
E Michigan		Georgia									
Bye		Vanderbilt									
Buffalo N Illinois	Position by Position Edge Toledo Florida										
at Akron		Florida St									
	QB/WR vs DB 0.9	90									
	RB vs LB 0.2	26									
Toledo Season Leaders	OL vs DL 1.:	13 Florida Season Leaders									
Last Four Years Meetings (Last 15 years at PhilSteele.com) Common Foes	_	Category	Team Margin PHIL'S FORECAST:								
2012 Rank Line Score FD Rush Att-Comp-Yds TO's RESULT +PTS +YDS Foe RESULT +PTS +YDS	DL vs OL 2.2	Las Vegas Line									
YTD: NONE	LB vs RB 1.3		This is Toledo's 1st meeting vs an SEC school. LY Florida								
IS		Las Vegas Total	hosted Bowling Green and were actually outFD'd 22-14 in their season opener, only winning 27-14. The Gators had a								
2011 Rank Line Score FD Rush Att-Comp-Yds TO's	DB vs QB/WR 1.8	87 +/- Ratings	poor bowl game vs L'ville and will want to get that taste out								
4	0.16 ST vs ST	., radings	of their mouth but do have a big rival in Miami, Fl on deck.								
Ž		Game Grade	Toledo took Arizona to OT last year, nearly beat #15 Ohio Florida by 23.5 St in 2011 and beat Purdue in 2010. Florida has a large								
2010 Rank Line Score FD Rush Att-Comp-Yds TO's	1.45 K vs K	Computer Yards	edge on defense but the offenses and ST's are close. With								
2011 Rank Line Score FD Rush Att-Comp-Yds TO's 2010 Rank Line Score FD Rush Att-Comp-Yds TO's WWY UNDERSTOOD WASHINGTON W	Coaching Staff 1.4		Florida 501-323 UF's RB and OG out, look for them to play conservative.								
3		Computer Points	Florida 38-17								
2009 Rank Line Score FD Rush Att-Comp-Yds TO's	1.61 Total 9.5		ELODIDA 34 TOLEDO 17								
Back to Table of Contents	Positional Edge To:	Phil Steele	Florida by 17 FLORIDA 34 TOLEDO 17								
	Florida Bv 7.90										



	Washington St Cougars Cougers Logs												0	OVERALL: OVERALL: 0-0 0-0 CONF: CONF:		Auburn Tigers																	
		FOE	TM F	0E	AP		Cougers	Logs			TEAM		RANK	FOE	0	-0		ONF: 0-0	TM FC			· · · ·	FOE	AP		Tigers Logs	S			TEAM		RANK	FOE
REC REC	CONF	CONF			M FOE			OE .	SCORE	W/L	OFF DEF		OFF	DEF ST			ANKINGS		REC RI	EC CON	F CONF			M FOE		FOE		SCORE		OFF DE			EF ST
			139 1	34		8/31 9/7	at Auburr at USC	1			77 65	45	52	28 39	' -	UIZ FINA	IL KANKIN	ius				134	139		8/31 9/7	Wash St Arkansas	St			52 28	39	77 6	55 45
						9/14		ern Utah							Was	sh St	Au	ıburn							9/14	Miss St	00						
						9/21	Idaho								#126	Rus	sh Off	#81							9/21 8	at LSU							
						9/28	Stanfo								#10		ss Off	#118							9/28	Bye							
						10/5	at Californ								#97		al Off	#120							10/5	Mississipp							
						10/10	Oregor at Oregor								#109 #126		re Off Allowed	#115 #109							10/12	W Carolina at Texas A&N							
						10/26									#65		sh Def	#100							10/26	FAU							
						10/31		a St							#103		s Def	#49								at Arkansas							
						11/9	Bye								#84		al Def	#82								at Tennessee	е						
						11/16	at Arizona Utah	a							#102 #101		re Def	#66 #117							11/16	Georgia							
							at Washir	naton							#101		s By g Diff	#117							11/23 11/30	Bye Alabama							
						,		.5							-9		al TO's	-12							,								
			N	at		Offen		Comn	Yds		Defe	•	Comn	Vde									let		Offense		Comp	Yds		Defer		Comp. V	de
	core		Yds F	D TO)'s FD			Comp Att	Pass	Sks		A YPC	Comp Att	Pass Sk	5				Wash C	Score		Yds)'s FD			Att	Pass	Sks	FD RY-I		Comp Y	ass Sks
at Auburn at USC																			Wash S Arkans														
Southern	Utah																		Miss St														
Idaho																			at LSU														
Stanford																	(6		Bye														
at California	_																Averages		Mississ														
Oregon St at Oregon	L																ja O		W Caro at Texas A														
Bye																	ē		FAU														
Arizona S	t														9	y I	⋛		at Arkansa	as													
Bye															;	<u> </u>		Z.	at Tennes														
at Arizona Utah																בַּ	Team	e e	Georgia	а													
at Washingto	on														j	Cougers	Ĕ :	Ę	Bye Alabam	na													
3																ر		-															
															_ 7	ול ה	ñ	uburn															
Average Conference															٤	Wash	Weekly Leaders	Þ	Averag Confere														
Away	.e															S	ğ	2	Home	erice													
By Game Ya	rdage Lea	ders			Passing	9			Rushing	g		F	teceiving	9	- 3	}	F	•	By Game		e Leaders			Passing				Rushing			R	eceiving	
at Auburn at USC															_		<u>></u>		Wash S Arkans														
Southern	Utah																*		Miss St														
Idaho																	ĕ		at LSU														
Stanford																	>		Bye														
at California																			Mississ														
Oregon St at Oregon	L																		W Caro at Texas A														
Bye																			FAU	10.11													
Arizona S	t																		at Arkansa	as													
Bye																			at Tennes														
at Arizona Utah																tion by I sh St	Position I		Georgia Bye	а													
at Washingto	on																	<u>ıburn</u>	Alabam	na													
															0.62	QB/W	'R vs DB			-													
																RB	vs LB	0.93															
Wash St Se	ason Lead	iers														OL	vs DL	1.60	Auburn	Season	Leaders												
	ur Years I										mmon Foes					וח	vs OL	0.85	Cat	egory		Team		Margi	in			PH:	IL'S F	ORECAS	ST:		
2012	Rank	Line	Score F	D Ru	sh Att-0	Comp-Yds	TO's	RESULT	+PTS	+YDS	Foe YTD: NON		+PTS	+YDS					Las Vegas L	ine			Auburn I	by 14.5		First meet	ting w	as in '0	6, a 4	10-14 #	4 Aubu	rn win.	The
														(r		LB	vs RB	0.35	Las Vegas T	otal						Cougars h	nave lo	ost 7 sti	r road	l opene	rs by a	n avg of	42-15.
2011	Rank	Line	Score F	D Ru	ısh A++-/	Comp-Yds	: TO's							GAME ANALYSIS		DB vs	QB/WR	0.74	regus 1				59 Pc	oints		They are of and now p							nidity
	nuit			_ KU	AU-U	p-145								<u> </u>					+/- Ratings			Wa	shingtor	n St by 0		struggle ir							for
														4		SŤ	vs ST	0.91	Game Grade							Malzahn's							
														Ā	0.80	K	vs K		Jame Gradit	-			Auburn	by 5.1		season. Tl	hey h	ave 15	ret st	rs inclu	ding ar	exp'd	
2010	Rank	Line	Score F	D Ru	ish Att-C	Comp-Yds	TO's							Ę.					Computer Y	ards			Auhurn /	428-331		secondary	y to co	ombat M	1ike L	each's p	oass-ha	ppy atta	
														A	0.30	Coach	ing Staff						Navarn 4	-20-331		Look for t	he Tig	gers to s	start o	off the N	1alzahr	era in s	style.
														G	1.72	т	otal	5.39	Computer P	roints			Auburn	33-20									
2009	Rank	Line	Score F	D Ru	sh Att-0	Comp-Yds	TO's												Phil Steele				A!			AUE	BUR	N 34	WA	SHIN	GTO	N ST 2	20
								Ba	ck to) Ta	ble of	Cont	ent	s			al Edge T n Bv 3.6						Auburn	1 by 14									
									تحص								3.0																

Idaho Vandals Vandals Logs	OVER 0-	-0 0-0	North Texas Eagles									
TM FOE TM FOE TM FOE AP TEAMPS RANK FOE	COI	-0 0-0	тм	FOE TM FOI	FOE AP	TEAMPS RANK FOE						
REC REC CONF CONF +/- +/- TM FOE DATE FOE SCORE W/L OFF DEF ST OFF DEF 108 126 8/30 at North Texas 123 125 123 83 94	04 2	NCAA RANKINGS 1012 FINAL RANKINGS	REC	REC CONF CON	F 1M +/- TM FOE DAT 126 108 8/31							
9/7 at Wyoming					9/7							
9/14 N Illinois	Ida	aho <u>North Texa</u>	<u>s</u>		9/14							
9/21 at Wash St	#122				9/21							
9/28 Temple	#68	Pass Off #75			9/28							
10/5 Fresno St 10/12 at Arkansas St	#116 #125	Total Off #68 Score Off #106			10/5 10/1							
10/19 Bye	#59	Sks Allowed #1	,			19 at La Tech						
10/26 at Mississippi	#101	Rush Def #65				26 at S Miss						
11/2 Texas St	#112	Pass Def #91			10/3							
11/9 Old Dominion	#115	Total Def #77			11/9							
11/16 Bye 11/23 at Florida St	#124 #123	Score Def #61 Sks By #83			11/1 11/2							
11/30 at N Mexico St	#113					30 at Tulsa						
	-17	Total TO's +1										
Net Offense Comp Yds Defense Comp Yds					Net Off	fense Comp Yds Defense Comp Yds						
Score Yds FD TO's FD RY-RA YPC Att Pass Sks FD RY-RA YPC Att Pass	ks			Score		RA YPC Att Pass Sks FD RY-RA YPC Att Pass Sks						
at North Texas			Idah at Ohio									
at Wyoming N Illinois			Ball									
at Wash St			at Geor									
Temple			Bye	-								
Fresno St		Averages	at Tulai									
at Arkansas St Bye		ag	Midd at La Te	dle Tenn								
at Mississippi		<u> </u>	at S Mis									
Texas St		} 8	Rice									
Old Dominion	<u> </u>	n An gle	UTE									
Bye at Florida St	7	Ea Ea	Bye UTS/									
at N Mexico St	2	Team Team	at Tulsa									
de l'induité de	 	S & S	at raise	-								
	_	9 9										
Average	<u> </u>	Ludino Weekly Leaders North Te	Aver									
Conference Away	7	y Lead	Hom	ference ne								
By Game Yardage Leaders Passing Rushing Receiving	_	9 9		ıme Yardage Leader	s Passing	Rushing Receiving						
at North Texas		> Z	Idah									
at Wyoming N Illinois		콯	at Ohio Ball									
at Wash St		ŏ	at Geor									
Temple		3	Bye									
Fresno St			at Tulai									
at Arkansas St Bye			at La Te	dle Tenn								
at Mississippi			at S Mis									
Texas St			Rice									
Old Dominion			UTE	P								
Bye at Florida St		tion by Position Edges ho North Texa	Bye s UTS/	۸								
at N Mexico St	Iua		at Tules									
		QB/WR vs DB 0.60										
	_	RB vs LB 0.33				Best Bet UNT						
Idaho Season Leaders	4 2 -			Texas Season Leade	rs							
	1.21	OL vs DL										
Last Four Years Meetings (Last 15 years at PhilSteele.com) Common Foes 2012 Rank Line Score FD Rush Att-Comp-Yds TO's RESULT +PTS +YDS Foe RESULT +PTS +YDS		DL vs OL 2.05		Category	Team Margin	PHIL'S FORECAST:						
YTD: NONE			Las Vega	as Line	North Texas by 15	The Vandals are 1-12 in road openers (only win in '09 at						
	1	LB vs RB 1.33	Las Vega	as Total		NMSt, avg loss by 27 ppg). These 2 were SBC foes and NT						
	21	DB vs QB/WR 2.03		25 . Otal	56.5 Points	won the last 4 meetings by an avg of 34-18 although they last met in '04. Idaho will play this year as an Independent						
2011 Rank Line Score FD Rush Att-Comp-Yds TO's	-	2,	+/- Ratir	ngs	North Texas by 22	so new coach Petrino has a tough situation with just 10 ret						
	₹	ST vs ST 0.51			HOLLI TEXAS BY 22	st'rs and no real shot at a bowl. NT moves up to CUSA and						
	Ž	K vs K	Game Gr	rade	North Texas by 18.4	has McCarney's best team yet with 17 ret st'rs. Idaho on						
2010 Rank Line Score FD Rush Att-Comp-Yds TO's	<u> </u>	K vs K 0.74	Compute	er Yards		the road LY lost by an avg of 51-12 (-243 ypg) and Idaho kids also have not experienced the type of Aug heat that						
	GAME ANALYSIS	Coaching Staff 1.75			North Texas 523-290	they will deal with here in Texas.						
			Compute	er Points	North Texas 37-17							
2009 Rank Line Score FD Rush Att-Comp-Yds TO's	1.21	Total 9.33		-1-	110.11. 1GAGS 37-17	NODTH TEVAS 20 IDANO 17						
Back to Table of Contents		Positional Edge To:	Phil Stee	ere	North Texas by 21	NORTH TEXAS 38 IDAHO 17						
	No	rth Texas Bv 8.12										

						Syra	acuse (Oran	ge						0	FRALL 0-0	(RALL: D-0						Pe	nn St Nit	tany l	Lion	s				
TM FOE	TM FC		тм го		AP		Orange I				TEAM		RANK	FOE	0	ONF: 0-0		DNF: D-0		DE TM		TM +/- F	DE A	ιP	Nittany Li				TEA		S RANK-	
REC REC	CONF CO		+/- +/ .43 14		FOE	DATE 8/31	FO Penn St	ÞΕ	SCOR	E W/L	90 7	EF ST 23	OFF 45	DEF S1 29 82			CAA RANKINGS 2 FINAL RANKIN		REC RI	EC CON	F CONF	146 1	/- TM 43		DATE 8/31 Syracu	FOE use	SC	ORE W/	45	DEF S 29 8		DEF ST 72 23
						9/7	at Northwe								Syra	acus	se Pei	nn St							9/7 E Mi	chigan						
						9/14 9/21	Wagner Tulane	•							#40		Rush Off	#86							9/14 UCF 9/21 Kent	- C+						
						9/21	Bye								#30		Pass Off	#36							9/21 Reiii 9/28 Bye	. 31						
						10/5	Clemso								#18		Total Off	#54							10/5 at India							
							at N Caroli at Georgia								#57 #24		Score Off Sks Allowed	#64 #47							10/12 Mich 10/19 Bye	iigan						
						10/19	Bye	recii							#44		Rush Def	#47							10/19 Bye 10/26 at Ohio	St						
						11/2	Wake F								#64		Pass Def	#52							11/2 Illino	ois						
							at Marylan at Florida								#48 #46		Total Def Score Def	#29 #16							11/9 at Minr 11/16 Purc							
						11/23	Pittsbur								#20		Sks By	#36								raska						
						11/30	Boston	College							#59		Ypg Diff	#23							11/30 at Wisc	onsin						
															-2		Total TO's	+9														
Sec	ore	,	Ne /de El		e ED	Offen:		Comp	Yds Pass	Sks		ense -RA YPC	Comp							Score		Vde E	et D TO's	ED	Offense RY-RA YPC	Comp	p Y	ds ass Sks	De ED I	efense	Comp	Pass Sks
Penn St			ius ii	, .0	3 10	KI-KA	11-0	Att	rass	JRS	ID KI	-RA IFC	Att	F433 3K	3				Syracuse			ius i	D 103	10	KI-KA IFC	Att		199 JR		KI-KA II	C ALL	rass Sks
at Northwest Wagner	ern																		E Michi UCF	igan												
Tulane																			Kent St	t												
Bye																	w		Bye													
Clemson at N Carolina	St																ğ		at Indiana Michiga													
at Georgia Te																	<u>ē</u>		Bye													
Bye																	Averages	ons	at Ohio St													
Wake Fore at Maryland	est															g	₹ .	2	Illinois at Minnes													
at Florida St															:	Ē			Purdue													
Pittsburgh Boston Co															į	Orange	Team	Ē	Nebras at Wiscon													
DOSTOIT CO	liege															e e	Ø	Nittany	at wiscon	3111												
															_	Š	Š	Ž														
Average Conference	e															Syracuse	Weekly Leaders	š	Averag Confere													
Away															_	Ž	ea	<u>_</u>	Home													
By Game Yai Penn St	rdage Leade	ers			Passing	9			Rushir	ng			Receivin	9	- (Ś	Ž	eu	By Game Syracuse		e Leaders		Pa	assing			Rus	shing			Receivi	ng
at Northwest	ern																호	4	E Michi													
Wagner Tulane																	9		UCF Kent St													
Bye																	Š		Bye													
Clemson	_																		at Indiana													
at N Carolina at Georgia Te																			Michiga Bye	an												
Bye																			at Ohio St													
Wake Fore	est																		Illinois													
at Maryland at Florida St															Posi	ition	n by Position I	Edges	at Minnes Purdue													
Pittsburgh															Syra		-	nn St	Nebras	ka												
Boston Co	llege															C	QB/WR vs DB	0.22	at Wiscon	sin												
															_		RB vs LB	0.12														
Syracuse Se	ason Leade	rs																	Penn St	Season	Leaders											
Last For	ur Years Me	etinge	/l act 15	veare	at Dhile	Steele co	m)			Co	mmon Fo	ne .			_		OL vs DL	0.70		egory		Team		Margir				DUTI '	S FORE	ACT.		
2012	Rank Li					Comp-Yds		RESULT	+PTS		Foe	RESUI	T +PTS	+YDS			DL vs OL	0.95	Las Vegas L													
											YTD: NO	NE					LB vs RB	0.59					Penn St by	7.5								an Eastern on the L/4
2011	Danie :				.		TO							GAME ANALYSTS			DB vs QB/WR	1.20	Las Vegas T	otal			51 Point	ts	by 23	ppg. Bo	oth wo	n 8 gm	s LY but	SU did	have t	he benefit
2011	Rank Li	ne S	core FI	Rus	n Att-C	Comp-Yds	TO's							<u>></u>			OT		+/- Ratings				Penn St b	у 3								in unit than ve 14 while
														4	0.47		ST vs ST		Game Grade	e					SU ha	ıs just 1	2 and	a 1st ti	me HC.	SU doe	s have	a large ST
2010	Rank Li	ne s	core Fr) Rue	h Att-r	Comp-Yds	TO's							Ā	0.90)	K vs K					S	yracuse b	y 2.3								igger edge ecisions but
	LI	3	-5.0 FL	. nus		p-1u5								Σ.		-	Coaching Staff	1 60	Computer Y	ards		P	enn St 440	0-364								nal caller.
														Ą	i	C	coacining Stall	1.00	Computer P	oints			Penn St 30	0.10								
2009	Rank Li	ne S	core FI) Rus	h Att-C	Comp-Yds	TO's								1.37	,	Total	5.38	Dhil C: :				renn St 30	0-19		DE	: NI NI	ST 2	2 CVI	ACII	SE 3	^
Syracuse	5			29-6		5-18-135		Ba	ck t	о Та	ble o	f Con	tent	s			itional Edge T		Phil Steele				Penn St by	y 13		PE	VI VI	313	3 SYF	ACU	3E 2	U
Penn St	7 -28	3.5	28 23	35-7	8 3	5-20-240	-1		تختند							Per	nn St Bv 4.0	1														

Wyoming Cowboys	0-0	ERALL: 0-0			ska Cornhuskers Cornhuskers Logs
Cowboys Logs TM FOE TM FOE TM FOE AP TEAMPS RANK FOI	0-0	ONF: 0-0	TM FOE TM FOE	, FOE AP	TEAMPS RANK FOE
REC REC CONF CONF +/- +/- TM FOE DATE FOE SCORE W/L OFF DEF ST OFF DEF	T NCAA RANKINGS	;	REC REC CONF CONF	IM +/- TM FOE DAT	E FOE SCORE W/L OFF DEF ST OFF DEF ST
128 141 18 8/31 at Nebraska 102 118 113 14 40 9/7 Idaho	8 2012 FINAL RANKIN	IGS		141 128 18 8/31 9/7	Wyoming 14 40 88 102 118 113 S Miss
9/14 N Colorado	Wyoming Neb	<u>braska</u>		9/14	
9/21 at Air Force	#102 Rush Off	#8		9/21	
9/28 at Texas St	#39 Pass Off	#91		9/28	Bye
10/5 Bye	#71 Total Off	#27		10/5	Illinois
10/12 New Mexico	#75 Score Off	#29			2 at Purdue
10/19 Colorado St	#69 Sks Allowed	#106		10/1	
10/26 at San Jose St 11/2 Bye	#122 Rush Def #71 Pass Def	#93 #4		10/2	6 at Minnesota Northwestern
11/2 Bye 11/9 Fresno St	#111 Total Def	#35		11/2	
11/16 at Boise St	#100 Score Def	#58		11/1	The state of the s
11/23 Hawaii	#110 Sks By	#18			3 at Penn St
11/30 at Utah St	#113 Ypg Diff	#34		11/2	9 Iowa
	+7 Total TO's	-12			
Net Offense Comp Yds Defense Comp Yds	_	٠.		Net Offic	ense Comp Yds Defense Comp Yds
Score Yds FD TO's FD RY-RA YPC Att Pass Sks FD RY-RA YPC Att Pass	ks		Score		RA YPC Att Pass Sks FD RY-RA YPC Att Pass Sks
at Nebraska			Wyoming		
Idaho N Colorado			S Miss UCLA		
N Colorado at Air Force			South Dakota St		
at Texas St			Bye		
Bye	S		Illinois		
New Mexico	Ď	ā	at Purdue		
Colorado St	<u>e</u>	Ŋ	Bye		
at San Jose St	ys Averages	že.	at Minnesota		
Bye Fresno St	> 4	%	Northwestern at Michigan		
at Boise St	Ĕ	֓֞֓֓֓֓֓֓֓֓֓֓֓֓֓֓֓֓֓֓֓֓֓֓֓֓֓֓֓֓֓֓֓֓֓֓֓	Michigan St		
Hawaii	Cowboys Team Ave	ornhus	at Penn St		
at Utah St	გ ⊭	Ē	Iowa		
		ပိ			
	Wyoming // Leaders &	- a			
Average	<u>=</u> =	7	Average		
Conference Away	ad	Š	Conference Home		
By Game Yardage Leaders Passing Rushing Receiving	Wyoming Weekly Leaders	Nebrask	By Game Yardage Leaders	Passing	Rushing Receiving
at Nebraska	₹	e e	Wyoming		
Idaho	호	Ž	S Miss		
N Colorado at Air Force	9		UCLA South Dakota St		
at Texas St	Š		Bye		
Bye			Illinois		
New Mexico		ā	at Purdue		
Colorado St			Bye		
at San Jose St		ā	at Minnesota		
Bye		_	Northwestern		
Fresno St at Boise St	Position by Position		at Michigan Michigan St		
Hawaii			at Penn St		
at Utah St			Iowa		
	QB/WR vs DB	0.43			
	RB vs LB	0.82			
Wyoming Season Leaders			Nebraska Season Leaders		
	OL vs DL	0.64			
Last Four Years Meetings (Last 15 years at PhilSteele.com) Common Foes 2012 Rank Line Score FD Rush Att-Comp-Yds TO's RESULT +PTS +YDS Foe RESULT +PTS +YDS	DL vs OL	1.96	Category	Team Margin	PHIL'S FORECAST:
2012 Rank Line Score FD Rush Att-Comp-Yds TO's RESULT +PTS +YDS Foe RESULT +PTS +YDS YTD: NONE			Las Vegas Line	Nebraska by 28	Wyoming is 0-6 vs Neb with '11's game the first s/'94.
	LB vs RB	2.46			That game was called the most anticipated in UW history
	DR vs CD (WD		Las Vegas Total	65 Points	hosting the #9 Huskers. UW trailed just 14-7 at HT but
2011 Rank Line Score FD Rush Att-Comp-Yds TO's	DB vs QB/WR		+/- Ratings		all'd the next 17 pts and NU won 38-14. The Huskers
Nebraska 9 -21 38 24 49-333 21-12-157 0	ST vs ST	0.93	.,umgs	Nebraska by 18.4	have an explosive offense led by QB Martinez who is
Wyoming 58 14 18 31-137 34-18-168 0			Game Grade	Naharat 1 20 4	entering his 4th year as the starter. The last home
2010 Rank Line Score FD Rush Att-Comp-Yds TO's	0.20 K vs K			Nebraska by 29.4	opener Neb dropped was in `85, a 17-13 loss to #17 FSU
ANIA LINE SOME TO RUSH ANT-COMPTUS TO S	5		Computer Yards	Nebraska 598-328	(27-0 since). While Wyo could be dangerous here with an
	DB vs QB/WR ST vs ST 0.20 K vs K Coaching Staff				exp'd QB vs a shaky Neb D, look for the Huskers to roll.
			Computer Points	Nebraska 40-16	
	0.20 Total	10.47			NEDDACKA 44 WYOMING 20
2009 Rank Line Score FD Rush Att-Comp-Yds TO's			Dhil Stoolo		
2009 Rank Line Score FD Rush Att-Comp-Yds TO's Back to Table of Contents	Positional Edge 1 Nebraska Bv 10	Го:	Phil Steele	Nebraska by 24	NEBRASKA 44 WYOMING 20

UTSA Roadrunners Roadrunners Lous	0-0	OVERALL: 0-0				New	Mexico Lo	bos		
TM FOE TM FOE TM FOE AP TEAMPS RANK FOE	0-0	CONF: 0-0	TM FOE	TM FOE	TM +/- FOE	AP	Lobos Logs			PS RANK FOE
REC REC CONF CONF +/- +/- TM FOE DATE FOE SCORE W/L OFF DEF ST OFF DEF ST 116 116 116 8/31 at New Mexico 121 105 71 86 122 72	NCAA RANKING 2012 FINAL RANK		REC REC	CONF CONF	116 116	M FOE DATE 8/31	FOE UTSA	SCORE W/L		ST OFF DEF ST 72 121 105 71
9/7 Oklahoma St					110 110	9/7	at UTEP		00 122	72 121 103 71
9/14 at Arizona	UTSA Ner	w Mexico				9/14	at Pittsburgh			
9/21 at UTEP	#63 Rush Off	#5				9/21	Bye			
9/28 Houston	#65 Pass Off	#125				9/28	UNLV			
10/5 at Marshall 10/12 Rice	#72 Total Off #51 Score Off	#90 #81				10/5	N Mexico St 2 at Wyoming			
10/12 Nec	#2 Sks Allowed					10/12				
10/26 UAB	#13 Rush Def	#75				10/26				
11/2 at Tulsa	#109 Pass Def	#108					at San Diego St			
11/9 Tulane	#49 Total Def	#100				11/8	Air Force			
11/16 Bye 11/23 at North Texas	#70 Score Def #66 Sks By	#80 #105				11/16	Colorado St at Fresno St			
11/30 La Tech	#76 Ypg Diff	#83					at Boise St			
	+14 Total TO's	+11								
No. Officer Street May Defend Street					Non	0#			Defere	C V
Net Offense Comp Yds Defense Comp Yds Score Yds FD TO's FD RY-RA YPC Att Pass Sks FD RY-RA YPC Att Pass Sks			Sc	core	Net Yds FD TO'	Offer o's FD RY-RA		Yds Pass Sks	Defense FD RY-RA	Comp Yds YPC Att Pass Sks
at New Mexico			UTSA							
Oklahoma St			at UTEP							
at Arizona at UTEP			at Pittsburgh Bye							
Houston			UNLV							
at Marshall	B		N Mexico S	St						
Rice	ğ		at Wyoming							
Bye	ers Averages		Utah St							
UAB at Tulsa	S 🕺	S	Bye at San Diego	St						
Tulane	و و	ро	Air Force	50						
Bye		ᅙ	Colorado S	St						
at North Texas	lrunne Team	_	at Fresno St							
La Tech	₽ 💆	0	at Boise St							
	Roadrunners ers & Team Av	exi								
Average	UTSA Ro	Σ	Average							
Conference	∢ ğ		Conference	e						
Away By Game Yardage Leaders Passing Rushing Receiving	UTSA 7 Leade	ew	Home By Game Va	rdage Leaders		Passing		Rushing		Receiving
at New Mexico	5 7	ž	UTSA	ruage Leaders		rassing		Rushing		Receiving
Oklahoma St	<u></u>		at UTEP							
at Arizona	9		at Pittsburgh							
at UTEP Houston	ž		Bye UNLV							
at Marshall			N Mexico S	St						
Rice			at Wyoming							
Bye			Utah St							
UAB			Bye	C.						
at Tulsa Tulane			at San Diego Air Force	St						
Bye	Position by Position	n Edges		St						
at North Texas			at Fresno St							
La Tech	1.29 QB/WR vs DE		at Boise St							
	20, 13 00									
	RB vs LB	0.14								
UTSA Season Leaders	0.84 OL vs DL		New Mexico S	Season Leaders						
Last Four Years Meetings (Last 15 years at PhilSteele.com) Common Foes	-		Catego	orv	Team	Margin		םי ודעם	FORECAST:	
2012 Rank Line Score FD Rush Att-Comp-Yds TO's RESULT +PTS +YDS Foe RESULT +PTS +YDS	DL vs OL	2.12		n y	ream	Margin				
YTD: NONE	LB vs RB	1.46	Las Vegas Line		New Mexi	tico by 3				n home opener
v)	LD VS KB	1.40	Las Vegas Total							Southern. UTSA e Lobos finished #5
2011 Rank Line Score FD Rush Att-Comp-Yds TO's	DB vs QB/WF	0.46	3		55 Po	oints				e UTSA limited
2011 Rank Line Score FD Rush Att-Comp-Yds TO's			+/- Ratings		New Mexic	co by 2.9	opponents to	just 108 ypg i	ush (3.3). Th	is is UTSA's 3rd
₫	ST vs ST	1.03	C C '					g football and		
Z	1.05 K vs K		Game Grade		New Mexic	co by 4.4		.Y on the road na. NM's 4 win		st year FBS team
2010 Rank Line Score FD Rush Att-Comp-Yds TO's	K V3 K		Computer Yards	5		400 0				nem to get off the
2010 Rank Line Score FD Rush Att-Comp-Yds TO's	0.30 Coaching Staf	ff			New Mexico	o 428-376		a winning note		
0			Computer Point	S	New Mexic	ico 30-27				
2009 Rank Line Score FD Rush Att-Comp-Yds TO's	3.48 Total	5.22	Dhil Steele				NI	EW MEXI	רוו פכ חר	SA 24
	Positional Edge	To:	Phil Steele		New Mexi	rico by 4	IVI	- AA IAIEVT(JU ZO U I	JA 24
Back to Table of Contents	New Mexico Bv									

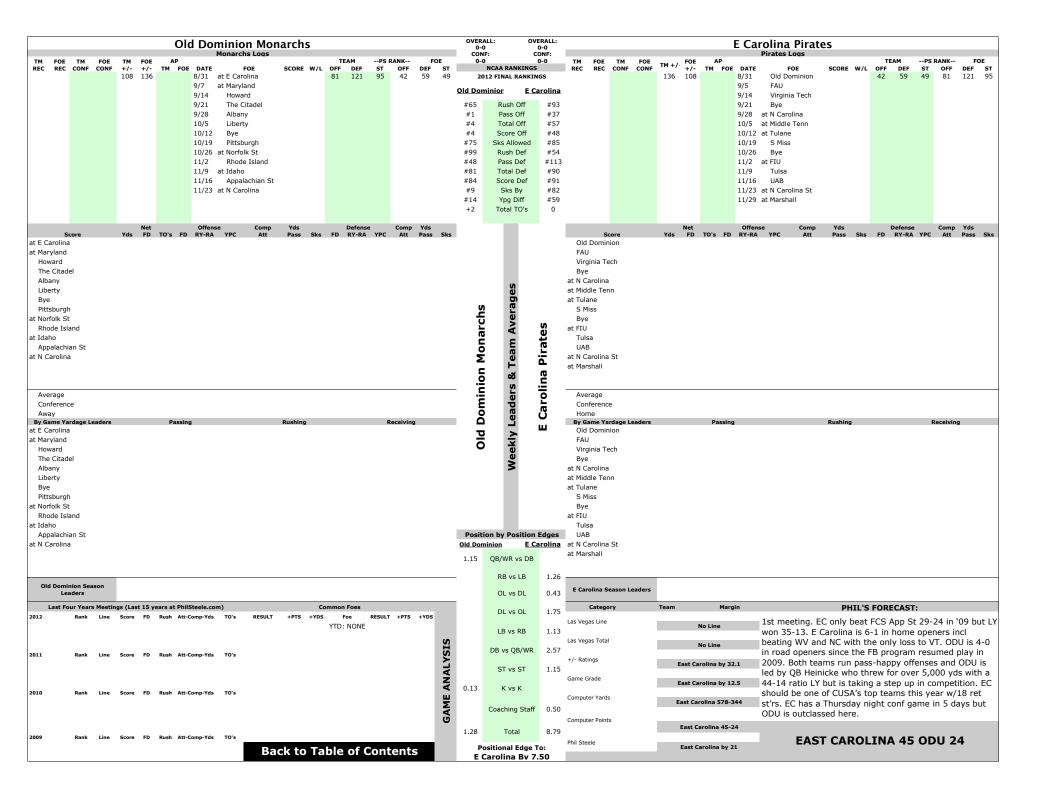
		Georgia I	Bulldogs				OVER 0-	0	ERALL: 0-0						Cler	nson Tiger	'S			
TM FOE TM FOE		AP		TEAM	PS RA		CO!	0	ONF: 0-0	TM FOE		FOE	TM . / FOE	AP		Tigers Logs		TEAM	PS RAN	
REC REC CONF CONI	F +/- +/- TM	FOE DATE	FOE SCORE W/	L OFF DEF		OFF DEF ST		NCAA RANKINGS	;	REC REC	C CONF	CONF	IM +/-	TM FOE		FOE	SCORE W/	OFF DEF		OFF DEF ST
	152 148 5			1 35	44	11 24 79	2	012 FINAL RANKIN	IGS				148 152	8 5		Georgia S Carolina St		11 24	79	1 35 44
		9/7 S Can 9/14 Bye	olina				Geo	rgia <u>Cle</u>	emson						9/7 9/14	Bye				
			Texas				#43	Rush Off	#36							at N Carolina St				
		9/28 LSU					#31	Pass Off	#14						9/28	Wake Forest				
		10/5 at Tenne	essee				#23	Total Off	#10						10/5	at Syracuse				
		10/12 Misso	uri				#20	Score Off	#7						10/12	Boston College				
		10/19 at Vande	erbilt				#75	Sks Allowed	#94						10/19	Florida St				
		10/26 Bye					#79	Rush Def	#58							at Maryland				
		11/2 Florida 11/9 Appal	achian St				#8 #32	Pass Def Total Def	#75 #65						11/2 11/9	at Virginia Bye				
		11/16 at Aubur					#18	Score Def	#48						11/14	Georgia Tech				
		11/23 Kentu					#13	Sks By	#11						11/23	The Citadel				
		11/30 at Georg	jia Tech				#30	Ypg Diff	#23						11/30	S Carolina				
							+11	Total TO's	+2											
	Net	Offense	Comp Yds	Defense		Comp Yds							Net		Offens	se Comp	Yds	Defense		omp Yds
Score		FD RY-RA YPC	Att Pass Sks			Att Pass Sks					Score		Yds FD	TO's FD						Att Pass Sks
at Clemson										Georgia										
S Carolina										S Carolin	na St									
Bye North Toyas										Bye	nn C+									
North Texas LSU										at N Carolin Wake For										
at Tennessee								S		at Syracuse										
Missouri								ğ		Boston C										
at Vanderbilt								<u> </u>		Florida S										
Bye								verages		at Maryland	d									
Florida							9	2 €	S	at Virginia										
Appalachian St							2	Team	ē	Bye	- t									
at Auburn Kentucky							7	<u> </u>	ğ	Georgia [*] The Citao										
at Georgia Tech							=	<u>.</u> "	Ţ	S Carolin										
ac occigia recir							Bulldoor	් න		5 64.6111										
							0		mson											
Average								. P	Ĕ	Average										
Conference							ż	5 2	ē	Conferen	nce									
Away By Game Yardage Leaders		Passing	Rushing		Per	eiving	<u>.</u>	Seci gra	ฉี	Home By Game Y	Vardage Le	anders		Passin	a		Rushing		Paca	eiving
at Clemson		assing	Rushing		Ket	Leiving		, 1	_	Georgia		eauers		r assiii	9		Rushing		Rece	Elving
S Carolina								÷		S Carolin	na St									
Bye								ā		Bye										
North Texas								Š		at N Carolin										
LSU								>		Wake Fo										
at Tennessee Missouri										at Syracuse Boston C										
at Vanderbilt										Florida S										
Bye										at Maryland										
Florida										at Virginia										
Appalachian St							-			Bye										
at Auburn								ion by Position		Georgia The Cite										
Kentucky at Georgia Tech							Geo		<u>emson</u>	The Citad S Carolin										
at Georgia Tecii							1.66	QB/WR vs DB		5 carollii										
							1 10	DD I D												
			-	·		-	- 1.18	RB vs LB												-
Georgia Season Leaders							0.67	OL vs DL		Clemson S	Season Lea	aders								
Last Four Years Meet				Common Foes				DL vs OL	0.54	Categ	gory		Team	Marg	gin		PHIL'	S FORECAST	:	
2012 Rank Line	Score FD Rush	Att-Comp-Yds TO's	RESULT +PTS +YD		RESULT	+PTS +YDS		DL VS UL	0.34	Las Vegas Line	ne					Clemson's last s	shutout loss	came when t	hese two	n last met in
				YTD: NONE			0.43	LB vs RB		J			Geo	rgia by 1.5		'03 and UGA ha				
						S				Las Vegas Tot	tal		7	2 Points		shootout with U	GA and Cler	n both having	Top 15	offenses and
2011 Rank Line	Score FD Rush	Att-Comp-Yds TO's				SI		DB vs QB/WR	1.71				•			there are 4 Heis				
						<u></u>	1.10	CT. CT		+/- Ratings			Cler	nson by 1.3		Murray/RB Gurl do have the mo				
						₹	1.16	ST vs ST		Game Grade						UGA. The situat				
						Z		K vs K	0.55	Jame Graue			Cler	nson by 0.3		an even larger	game on dec	k vs South C	arolina v	while Clemson
2010 Rank Line	Score FD Rush	Att-Comp-Yds TO's				GAME ANALYSIS			0.55	Computer Yar	rds					has an FCS tear				
(Σ	0.30	Coaching Staff					Clem	son 517-49		owned the ACC here.	ııı reg ssn m	iaccnups and	look for	trie same
																mete.				
						9				Computer Poir	ints									
	_					3	5.40	Total	2.80	Computer Poir	ints		Cler	nson 35-34						
2009 Rank Line	Score FD Rush	n Att-Comp-Yds TO's					5.40			Computer Poir Phil Steele	ints						ORGIA 3	38 CLEM	SON	37
2009 Rank Line	Score FD Rush	n Att-Comp-Yds TO's	Back to Ta	able of <u>C</u>	onte		5.40 P	Total ositional Edge 1 Georgia By 2.6	Го:		ints			nson 35-34 orgia by 1			ORGIA 3	38 CLEM	SON	37

LSU Tigers Tigers Logs	OVER 0-0	0 0-	-0			TC	U Horned Frogs Horned Frogs Logs	
TM FOE TM FOE TM FOE AP TEAMPS RANK FOE REC REC CONF CONF +/- +/- TM FOE DATE FOE SCORE W/L OFF DEF ST OFF DEF ST	0-0		-0	TM FOE REC REC	TM FOI			TEAMPS RANK FOE W/L OFF DEF ST OFF DEF ST
149 151 12 20 8/31 TCU 13 14 53 28 9 8		012 FINAL RANKING		neo neo		151 149 20 12 8/3	31 LSU	28 9 8 13 14 53
9/7 UAB 9/14 Kent St	LS	u to	CU			9/7 9/2		
9/21 Auburn	#51	Rush Off	#68			9/2		
9/28 at Georgia 10/5 at Miss St	#96 #88	Pass Off Total Off	#62 #74			9/2		
10/12 Florida	#60	Score Off	#69			10,	/12 Kansas	
10/19 at Mississippi 10/26 Furman	#97 #9	Sks Allowed Rush Def	#85 #10				/19 at Oklahoma St /26 Texas	
11/2 Bye	#28	Pass Def	#43			11,	/2 West Virginia	
11/9 at Alabama 11/16 Bye	#8 #12	Total Def Score Def	#16 #30			11,	/9 at Iowa St /16 at Kansas St	
11/23 Texas A&M	#33	Sks By	#34			11,	/23 Bye	
11/30 Arkansas	#17 +16	Ypg Diff Total TO's	#42 +3			11,	/30 Baylor	
Net Offense Comp Yds Defense Comp Yds	. 10	10001100	. 5			Net O	ffense Comp Yds	Defense Comp Yds
Score Yds FD TO's FD RY-RA YPC Att Pass Sks FD RY-RA YPC Att Pass Sks TCU				LSU	core	Yds FD TO's FD RY		Sks FD RY-RA YPC Att Pass Sks
UAB				SE Louisia				
Kent St Auburn				at Texas Tech Bye	1			
at Georgia		10		SMU				
at Miss St Florida		Averages		at Oklahoma Kansas				
at Mississippi		Ē		at Oklahoma	St			
Furman Bye		Š	S	Texas West Virgi	nia			
at Alabama		_	g O	at Iowa St	illa			
Bye Texas A&M	Ž.	Team	5	at Kansas St Bye				
Arkansas	Tigers	} <u> </u>	e	Baylor				
	F	: প্র	Ĕ					
Average		eekly Leaders	ř D L	Average				
Conference Away	-	, <u>a</u>	3	Conference Home	е			
By Game Yardage Leaders Passing Rushing Receiving TCU		Le Le	<u> </u>	By Game Ya	rdage Leader:	s Passing	Rushing	Receiving
UAB		₹		SE Louisia	na			
Kent St Auburn		ee e		at Texas Tech Bye	1			
at Georgia		Š		SMU				
at Miss St Florida				at Oklahoma Kansas				
at Mississippi				at Oklahoma	St			
Furman Bye				Texas West Virgi	nia			
at Alabama				at Iowa St	illa			A
Bye Texas A&M	Posit LS	ion by Position E	dges CU	at Kansas St Bye				
Arkansas	<u>13</u>	QB/WR vs DB		Baylor				
								Post Pot I CII
LSU Season Leaders	_	RB vs LB	0.03	TCII Seco	on Leaders			Best Bet LSU
	_	OL vs DL	1.00					I IC FORFOACT
Last Four Years Meetings (Last 15 years at PhilSteele.com) Common Foes 2012 Rank Line Score FD Rush Att-Comp-Yds TO's RESULT +PTS +YDS Foe RESULT +PTS +YDS	0.76	DL vs OL		Catego Las Vegas Line	ту	Team Margin		IL'S FORECAST: meeting s/'68 (10-7 LSU win). The
YTD: NONE		LB vs RB	0.33			LSU by 4	Tigers have won 10 str	season openers with 6 coming vs
2011 Rank Line Score FD Rush Att-Comp-Yds TO's	0.34	DB vs QB/WR		Las Vegas Total		50 Points		reg #18 NC and #15 ASU. TCU is in with a more veteran tm than LY,
2011 Rank Line Score FD Rush Att-Comp-Yds TO's	0.21	ST vs ST		+/- Ratings		TCU by 0.6	however, they have los	2 st'rs this offssn incl their leading can DE Fields is susp'd. LSU got hit
	0.21			Game Grade		LSU by 3.8	harder than any other t	eam with NINE players leaving early
2010 Rank Line Score FD Rush Att-Comp-Yds TO's	1.45	K vs K		Computer Yards				ually have 12 ret st'rs, the same as inst ranked teams and get another
2010 Rank Line Score FD Rush Att-Comp-Yds TO's	0.05	Coaching Staff				LSU 350-322	one here.	instranced teams and get another
	2.82	Total	1.52	Computer Points	S	LSU 24-23		
2009 Rank Line Score FD Rush Att-Comp-Yds TO's		ositional Edge To		Phil Steele		LSU by 9	LSI	J 26 TCU 17
Back to Table of Contents		LSU Bv 1.29	-•					

	Boise St Bronc	os			OVERALL: 0-0	OVER 0-	-0				W	ashing/	ton Hus	kies			
	Broncos Logs AP			FOE	CONF: 0-0	CO1 0-		TM FOE	TM FOE	TM +/- FOE	AP				TEAM	PS RANK	
REC REC CONF CONF +/- +/- TI	M FOE DATE FOE 9 8/30 at Washington			ST 111		AA RANKINGS INAL RANKING	s	REC REC	CONF CONF	145 142	TM FOE 19		FOE Boise St	SCORE W/L	OFF DEF 17 16	ST OFF 111 53	36 86
112 113 1	9/7 Tennessee Mar		1, 10							110 112			Зуе		1, 10	111 55	30 00
	9/13 Air Force				Boise St	Washi						9/14 Illii	nois				
	9/20 at Fresno St					Rush Off	#87						daho St				
	9/28 S Miss 10/5 Bye					Pass Off Total Off	#83 #100						Arizona Stanford				
	10/12 at Utah St					Score Off	#91						Oregon				
	10/19 Nevada						#111					10/19 at A	-				
	10/25 at BYU			#	#47 I	Rush Def	#62					10/26	California				
	11/2 at Colorado St					Pass Def	#23						Bye				
	11/9 Bye					Total Def	#31 #39					11/9 0 11/15 at U	Colorado				
	11/16 Wyoming 11/23 at San Diego St				#0 3 #27	Score Def Sks By	#73					11/13 at 0					
	11/30 New Mexico					Ypg Diff	#54						Wash St				
				4	+20 T	Total TO's	+5										
Net	Offense Comp	Yds Defense	Comp Yds							Net		Offense	Comp	Yds	Defense	Com	p Yds
Score Yds FD TO	D's FD RY-RA YPC Att	Pass Sks FD RY-RA	YPC Att Pas	s Sks					core		TO's FD	RY-RA Y	PC Att		FD RY-RA	YPC Att	Pass Sks
at Washington Tennessee Marti								Boise St									
Air Force								Bye Illinois									
at Fresno St								Idaho St									
S Miss								Arizona									
Bye						9		at Stanford									
at Utah St						ag		Oregon									
Nevada at BYU						Averages	n	at Arizona St California									
at Colorado St					S	A 6	טֿ	Bye									
Bye					Ö	2	<u> </u>	Colorado									
Wyoming					Ĕ	eam A	ä	at UCLA									
at San Diego St New Mexico					Broncos			at Oregon St									
New Mexico					Ξ.	L	ξ .	Wash St									
					St		Wasiiiigu										
Average					(I)	eekly Leaders	-	Average									
Conference					Boise	ğ		Conference	е								
Away By Game Yardage Leaders	Passing	Rushing	Receiving		0	a y	2	Home By Game Ya	rdage Leaders		Passing	1		Rushing		Receiv	ina
at Washington	•				ш		2	Boise St									_
Tennessee Marti						호	•	Bye									
Air Force at Fresno St						9		Illinois Idaho St									
S Miss						Š		Arizona									
Bye						_		at Stanford									
at Utah St								Oregon									
Nevada								at Arizona St									
at BYU at Colorado St								California Bye									
Bye								Colorado									
Wyoming					Position b	by Position E		at UCLA									
at San Diego St					Boise St	Washi	ington	at Oregon St									
New Mexico					QB	B/WR vs DB	0.11	Wash St									
					'	RB vs LB	1.23										
Boise St Season Leaders						OL vs DL	0.65	Washington S	Season Leaders								
Last Four Years Meetings (Last 15 years		Common Foes			0.12	DL vs OL		Catego	ry	Team	Margi	jin		PHIL'S	FORECAST	:	
	ish Att-Comp-Yds TO's RESULT		SULT +PTS +YD	s	14	DE VS OL		Las Vegas Line				UW	/ is back in i	ts refurbishe	d home sta	dium this	vear after
	109 39-27-298 2	YTD: NONE				LB vs RB	1.15	2		Washi	ngton by 3.5			mes in Centi			
(B) Washington 44 26 20 38-2	205 30-20-242 -2			IS				Las Vegas Total		52	2 Points	in t	the Las Veg	as Bowl LY ar	nd UW could	l easily ha	ive won
	205 39-20-242 -2				DB	B vs QB/WR	0.93							hey were do	wn 2 and in		
2011 Rank Line Score FD Rus	205			S										IM has 10			s mist 4 and 1
2011 Rank Line Score FD Ru				ALYS	0.99	ST vs ST		+/- Ratings		Washi	ngton by 8.6			JW has 18 re	t st'rs while		
2011 Rank Line Score FD Ru				NALYS).99	ST vs ST		+/- Katings Game Grade				UW	/ now gets t	JW has 18 re he game at h nome opener	t st'rs while nome. The H	luskies ar	e 15-5
	ish Att-Comp-Yds TO's			Ä).99		0.25	Game Grade			ngton by 8.6	T Sin fee	/ now gets t ce 1993 in h el the Huskie	he game at h nome opener es are the str	t st'rs while nome. The H s. Boise is h onger team	luskies ar igher ranl on both s	e 15-5 ked, but I ides of the
				ME ANALYS		K vs K	0.25		;	Washi		7 Sin fee	I now gets to ce 1993 in hel the Huskie II, more vete	he game at home openers as are the stream aran and play	t st'rs while nome. The H s. Boise is h onger team	luskies ar igher ranl on both s	e 15-5 ked, but I ides of the
	ish Att-Comp-Yds TO's			AME ANALYS			0.25	Game Grade Computer Yards		Washi	ngton by 4.7	7 Sin fee	/ now gets t ce 1993 in h el the Huskie	he game at home openers as are the stream aran and play	t st'rs while nome. The H s. Boise is h onger team	luskies ar igher ranl on both s	e 15-5 ked, but I ides of the
2010 Rank Line Score FD Ru	ush Att-Comp-Yds TO's			GAME	1.20 Coa	K vs K aching Staff	0.25	Game Grade		Washin	ngton by 4.7	o UW sin fee bal exc	I now gets to ce 1993 in hel the Huskie II, more vete	he game at home openers as are the stream aran and play	t st'rs while nome. The H s. Boise is h onger team	luskies ar igher ranl on both s	e 15-5 ked, but I ides of the
2010 Rank Line Score FD Ru	ush Att-Comp-Yds TO's ush Att-Comp-Yds TO's			GAME	1.20 Coa 2.30	K vs K aching Staff Total	0.254.33	Game Grade Computer Yards		Washin Washin Washi	ngton by 4.7 gton 423-30 ngton 30-20	7 sin fee bal exc	I now gets to ce 1993 in hel the Huskie ll, more vete cited home o	he game at home openers as are the stream aran and play	t st'rs while nome. The H s. Boise is H onger team ring with rev	luskies ar igher ranl on both s renge in fi	e 15-5 ked, but I ides of the ront of an
2010 Rank Line Score FD Ru	ush Att-Comp-Yds TO's ush Att-Comp-Yds TO's	nck to Table of Co	ontents	GAME	1.20 Coa 2.30 Positi e	K vs K aching Staff	4.33	Game Grade Computer Yards Computer Point		Washin Washin Washi	ngton by 4.7 gton 423-30	7 sin fee bal exc	I now gets to ce 1993 in hel the Huskie ll, more vete cited home o	he game at home openers are the street and play crowd.	t st'rs while nome. The H s. Boise is H onger team ring with rev	luskies ar igher ranl on both s renge in fi	e 15-5 ked, but I ides of the ront of an

Nevada Wolf Pack Wolf Pack Logs	OVERAL 0-0	0-0			ι	JCLA Bruins Bruins Logs
TM FOE TM FOE TM FOE AP TEAMPS RANK FOE	CONF: 0-0	CONF: 0-0 NCAA RANKINGS	TM F	OE TM FOE	TM +/- TM FOE DAT	TEAMPS RANK FOE
REC REC CONF CONF +/- +/- TM FOE DATE FOE SCORE W/L OFF DEF ST OFF DEF ST 123 141 21 8/31 at UCLA 61 104 98 20 21 91		2 FINAL RANKINGS	REC R	EC CONF CONF	141 123 21 8/31	
9/7 UC Davis 9/14 at Florida St	Nevad	la <u>UCLA</u>			9/7 9/14	Bye at Nebraska
9/14 at Florida St 9/21 Hawaii	#7	Rush Off #37			9/21	
9/28 Air Force	#52	Pass Off #35			9/28	
10/4 at San Diego St 10/12 Bye	#9 #19	Total Off #25 Score Off #32			10/3 10/1	
10/19 at Boise St	#30	Sks Allowed #12	5		10/1	9 at Stanford
10/26 UNLV 11/2 at Fresno St	#113 #61	Rush Def #68 Pass Def #89			10/2 11/2	26 at Oregon 2 Colorado
11/2 at Colorado St	#98	Total Def #78	1		11/9	
11/16 San Jose St	#103 #28	Score Def #58 Sks By #44				.5 Washington 23 Arizona St
11/23 Bye 11/30 BYU	#86	Sks By #44 Ypg Diff #4			11/2 11/3	0 at USC
	-4	Total TO's +7				
Net Offense Comp Yds Defense Comp Yds						ense Comp Yds Defense Comp Yds
Score Yds FD TO's FD RY-RA YPC Att Pass Sks FD RY-RA YPC Att Pass Sks at UCLA			at Nevada	Score a	Yds FD TO's FD RY-R	RA YPC Att Pass Sks FD RY-RA YPC Att Pass Sks
UC Davis			Bye			
at Florida St Hawaii			at Nebras N Mexi			
Air Force		10	Bye			
at San Diego St Bye		e e	at Utah Califor	nia		
at Boise St		ğ	at Stanfo			
UNLV	~	Averages	at Oregor			
at Fresno St at Colorado St	Pack		Colora at Arizona			
San Jose St	تة	am ns	Washing	ton		
Bye BYU	늘	& Team Bruins	Arizona at USC	a St		
	š	ින <u>ති</u>				
Average	Nevada Wolf	Sī A	Averag	10		
Conference	ad	eekly Leaders UCLA	Confer			
Away By Game Yardage Leaders Passing Rushing Receiving	• >	ea ⊃	Home By Game	e Yardage Leaders	Passing	Rushing Receiving
at UCLA	Z	7	at Nevada		, 22	
UC Davis at Florida St		콯	Bye at Nebras	ska		
Hawaii		Š	N Mex			
Air Force at San Diego St		>	Bye at Utah			
Bye			Califor	nia		
at Boise St UNLV			at Stanfo at Oregor			
at Fresno St			Colora			
at Colorado St			at Arizona			
San Jose St Bye	Positio Nevad	n by Position Edges la <u>UCLA</u>	Washing Arizon			
BYU		QB/WR vs DB	at USC			
Navada Sassan Landare	_	RB vs LB 2.12	IICI A	Cancan Landor-		
Nevada Season Leaders	_	OL vs DL 0.82		Season Leaders		
Last Four Years Meetings (Last 15 years at PhilSteele.com) Common Foes 2012 Rank Line Score FD Rush Att-Comp-Yds TO's RESULT +PTS +YDS Foe RESULT +PTS +YDS		DL vs OL 1.23	3	tegory	Team Margin	PHIL'S FORECAST:
YTD: NONE		LB vs RB 1.34	Las Vegas I	Line	UCLA by 19.5	First meeting. Nevada had lost 13 straight road openers
<u>S</u>			Las Vegas	Total	66.5 Points	until they upset Cal LY. UCLA is 13-2 in home openers.
2011 Rank Line Score FD Rush Att-Comp-Yds TO's		DB vs QB/WR 2.82	+/- Ratings			The Bruins more exp'd w/12 ret st'rs incl their star QB Hundley and LB Barr back while the Wolf Pack have 11
A P	0.08	ST vs ST	., Racings	-	UCLA by 22.3	and break in a new HC. UCLA has the edge on offense
Z		K vs K 0.30	Game Grad	le	UCLA by 16.6	and a huge edge on defense. Nevada does have a
2010 Rank Line Score FD Rush Att-Comp-Yds TO's		N V3 N U.30	Computer \	/ards	UCLA 598-377	dangerous QB in Fajardo but UCLA has a bye on deck and should open with a comfortable win.
2011 Rank Line Score FD Rush Att-Comp-Yds TO's VI		Coaching Staff 1.85		Points	ULLA 598-377	Should open with a conhortable will.
	1.39	Total 10.4	Computer F	-unitS	UCLA 45-24	
2009 Rank Line Score FD Rush Att-Comp-Yds TO's Back to Table of Contents		sitional Edge To:	Phil Steele		UCLA by 21	UCLA 43 NEVADA 23
Back to Table of Contents		CLA Bv 9.09				

			N	lorth	weste	rn Wil	dcats	5						_ 0	RALL: 0-0	(ERALL: 0-0							Ca	lifo	rnia	Golde	n Be	ars					
TM FOE	TM FOE	TM FO	AP		Wildcat	s Logs			TEAM	P	S RANK	(FOE		DNF: D-0		ONF: 0-0	TM	FOE	TM	FOE		FOE	AP	•	Golden	Bears Log	gs			TEAM	P	S RANK-	FOE
REC REC	CONF CONF	+/- +/- 148 12	TM FC	8/31 9/7			SCORE	W/L	OFF DE 40 4				EF ST 2 68	3		A RANKINGS NAL RANKIN		REC	REC	CONF	CONF	TM +/ 127	+/- 148	TM FO	E DAT 2 8/31 9/7	. N	FOE Northwester Portland St		SCORE	W/L		EF ST 32 68		F DEF ST
				9/14	W Mic									North	wester	<u>r Cali</u>	<u>fornia</u>								9/14		Ohio St							
				9/21	Maine									#19		Rush Off	#42								9/21									
				9/28 10/5	Bye Ohio S	2+								#112 #64		Pass Off Fotal Off	#90 #70								9/28 10/5)regon Vash St							
					2 at Wisco									#43		Score Off	#94									2 at U								
				10/19	9 Minne									#24	Sk	s Allowed	#121								10/1	9 0	regon St							
					5 at Iowa	alea.								#22 #88		Rush Def	#72										Vashington							
				11/2 11/9	at Nebra Bye	SKd								#47		Pass Def Total Def	#109 #96								11/2 11/9		krizona JSC							
				11/16	5 Michig									#29	S	core Def	#99								11/1	6 at C	Colorado							
				11/23	3 Michig 3 at Illinois									#62 #46		Sks By Ypg Diff	#96 #46								11/2	3 at S	stanford							
				11/30	ac Illinois	•								+14		otal TO's	-7																	
		Net		Offe		Comp	Yds			ense		mp Yo											Net		Offe	ense	Con		Yds			ense	Com	ıp Yds
at California	core	Yds FD	TO's F	D RY-R	A YPC	Att	Pass	Sks	FD RY-	RA YPO	C At	tt Pa	iss Sks					Nort	Sc hweste	ore ern		Yds	FD	TO's FE	RY-F	RA YI	PC At	tt	Pass	Sks	FD R	-RA YP	C Att	Pass Sks
Syracuse																			land St															
W Michiga	in																	Ohio																
Maine Bye																		at Bye at Oreg																
Ohio St																es		Was	h St															
at Wisconsin Minnesota															' A	Averag	w	at UCLA	A gon St															
at Iowa	!													-	뀵	ē	ars	at Wasl		n														
at Nebraska															ŭ		B B	Arizo																
Bye Michigan															ĕ	_		USC at Colo																
Michigan	St													•	≥	Team	<u> </u>	at Stan																
at Illinois															Ξ		olden																	
														-	Northwestern Wildcats		G																	
Average														_	es	Weekly Leaders	<u>.</u>	Aver																
Conference Away	e														≧	ad	aliforni	Hom	ference ne															
By Game Ya	rdage Leaders		Passi	ing			Rushin	g			Receiv	ving		•	ŧ	Ľ,	<u>₽</u>	By Ga	me Yar	dage Le	eaders			Passir	ıg			- 1	Rushing				Receiv	ring
at California Syracuse															₫		<u>_</u>		hweste land St															
W Michiga	in													•	_	S S	O	Ohio	St															
Maine Bye																×		at Bye																
Ohio St																		at Oreg Was																
at Wisconsin																		at UCL/																
Minnesota at Iowa	ı																	Oreg at Wasl	gon St hingtor	,														
at Nebraska																		Arizo																
Bye																		USC																
Michigan Michigan	St														ition b westeri	y Position I	Edges fornia																	
at Illinois														1.07		/WR vs DB			-															
														- 0.20		RB vs LB																		
	tern Season													0.20		OL vs DL	0.66	Califo	rnia Se	ason Le	aders													
Last Fo	ur Years Meetin		-		-				mmon Foe					0.61		OL vs OL	2.00	(Catego	ry		Team		Mai	gin				PH	IL'S I	FOREC	AST:		
2012	Rank Line	Score FD	Rush At	t-Comp-Yd	ls TO's	RESULT	+PTS	+YDS	Foe YTD: NO		LT +P1	TS +Y	DS	0.01				Las Vega	s Line				North	western by	<i>,</i> 6									ers w/the
													ပ္သ		L	.B vs RB	0.11	Las Vega	as Total					8 Points										str was in se Bowl, Ca
2011	Rank Line	Score FD	Rush At	t-Comp-Yd	ls TO's								YSI		DB	vs QB/WR	0.63	+/- Ratir	nas							lost	t 20-14.	NU h	as wo	n 8 s	tr ssn (peners	s by 1	.7 ppg. NW
													₽	0.10	9	ST vs ST							Northw	estern by :	16.9	s/'(04. Cal h	as a	new H	IC and	d just :	1 ret s	st'rs fr	ılar season rom a 3-9
2010	Rank Line	Score FD	Rush At	t-Comn-Yd	ls TO's								GAME ANALYSIS	1.25		K vs K		Game Gr					Northw	estern by	1.8		uad while 03 awav f							hat was e also kicks
	Line			р ти									Æ	1.65	Coa	ching Staff		Compute	er Yards			N	lorthwe	stern 408	-381	off	at 9:30 I	PM C	ST for					s could go
													3					Compute	er Points				Northw	estern 30	-27	dov	wn to the	e wire	e. -					
l l	Pank Line	Score FD	Rush At	t-Comp-Vd	ls TO's									4.88		Total	1.40	Phil Stee	ulo.							N	IODTH	J\A/E	CTE	DAL	20.6		-ODI	NIA 27
2009	Nume Line			c comp ru																									- 5 I F	KIA	.3(1)	ALIF		
2009	Num Line			comp ru		Ba	ck to) Ta	ble of	Con	iten	ıts				onal Edge T estern Bv		riii stee	ile.				North	western by	/ 3		IOKIII	1 VV E	:51E	KN	30 (ALIF	OKI	



						(Bobcat	ts							OVER 0-	-0	1	ERALL: 0-0								Lou	isvi	lle Ca	ırdin	als						
	тм	FOE		OE	AP			ts Logs			TEAM		RANK-		FOE	CON 0-	-0		ONF: 0-0		FOE	тм	FOE	TM +	, FOE	AP							TEA		PS RANK		FOE
REC REC	CONF	CONF	128		TM FO	9/1 9/7	at Louis	FOE sville h Texas	SCOF	RE W/L	OFF DE 48 9				F ST 3 85		012 F	A RANKINGS INAL RANKIN	igs	REC	REC	CONF	CONF		+/- 128	TM FC	8/3 9/7	1	Ohio E Kentuc		SCORE	W/L	OFF 21	DEF S 23 8	5 48		ST 62
						9/14	Mars									<u>Oh</u> i			iisville								9/1	4 at	Kentucky								
						9/21		in Peay								#27 #54		Rush Off Pass Off	#106 #25								9/2 9/2		FIU Bye								
						10/5		n								#34		Total Off	#53								10/		Temple								
						10/1		chigan								#43		Score Off	#52								10/		Rutgers								
						10/1	.9 at E Mic 26 Miam	cnigan ni, OH								#75 #60		ks Allowed Rush Def	#94 #49								10/	18 26 at	UCF USF								
						11/5	at Buffa	alo								#57		Pass Def	#16								11/	2	Bye								
						11/1	.2 at Bowl .9 Kent	-								#57 #46		Total Def Score Def	#23 #36								11/		Connecti								
						11/2										#40		Sks By	#24								11/		Memphis								
						11/2	9 UMas	SS								#63 +15		Ypg Diff Fotal TO's	#79 +11								11/		Bye Cincinnat	.+:							
				let		Offe	ense	Comp	Yds		Defe	ense	Com	np Yo	is	T13	'	Total 10's	711						Net			fense	Ciriciina	Comp	Yds		De	fense	Con	np Yds	
s at Louisville	ore				TO's FD		RA YPC	Att	Pas		FD RY-				ss Sks					Ohio		core		Yds		TO's FI		-RA	YPC	Att		Sks		Y-RA Y	PC At	t Pass	Sks
North Tex	as																			E Ke	entuck	у															
Marshall Austin Pe																				at Kent FIU																	
Bye	ıy																			Bye																	
at Akron																		<u>es</u>		at Tem																	
C Michiga at E Michiga																		je		Rutg UCF																	
Miami, Ol																		Averages	<u>0</u>	at USF																	
at Buffalo at Bowling G	reen															u	^		nals	Bye at Conr		μt															
Kent St																Ť	٥	ä	Ē	Hous	ston																
Bye UMass																ع	3	Team	Cardi	Mem Bye	nphis																
																Robeate		∞		at Cinc																	
Average Conference	e															5	2	Weekly Leaders	Louisville	Aver	rage fereno	P															
Away																Ċ	5	ea	Ë	Hom	ne																
By Game Ya at Louisville	rdage Le	aders			Passir	ng			Rushi	ng			Receivi	ring				Ţ	5	By Ga Ohio		rdage l	Leaders			Passi	ng				Rushing				Recei	ving	
North Tex Marshall	as																	출			entuck	У															
Austin Pe	ıy																	Jee Jee		at Kent FIU																	
Bye																		>		Bye																	
at Akron C Michiga	1																			at Tem Rutg																	
at E Michiga																				UCF																	
Miami, Ol at Buffalo																				at USF Bye																	
at Bowling G	reen																			at Conr	necticu	μt															
Kent St Bye																Posit Ohi		by Position Lou	Edges iisville	Hou: Mem	iston nphis																
UMass																		3/WR vs DB		Bye																	
																		RB vs LB	0.33	at Cinc	innati																
Ohio Sea	on Lead	ers															(OL vs DL	0.83	Louis	ville Se	eason L	.eaders														
Last Fo					rs at Phi		.com) 'ds TO's	RESULT	+pT	Co S +YDS	ommon Foe Foe		LT +PT	rs +v	DS			DL vs OL	1.24		Catego			Team		Ма	rgin				PH	IIL'S	FORE	AST:			
				- '	400	р 1					YTD: NO							LB vs RB	1.26	Las Vega					Louis	ville by 20	0.5		rst meet ie road e								
2011	Rank	Line	Score	ED '	nich Arr	·Comp.·V	'ds TO's								SIS		DB	8 vs QB/WR		Las Vega	as Total	ı			5	8 Points		5,	they've	e only b	een out	gaine	ed 373-	332 and	d outso	cored 3	1-19.
	runik.		20016	'	Att	Somp-T									GAME ANALYSIS	1.49	5	ST vs ST		+/- Ratir					Louis	ville by 21	1.7	th	ettleton	AC tea	ms. The	y hav	e a tale	ented v	eteran	QB in 7	
2010	Rank	Line	Score	FD I	Rush Att	-Comp-Y	'ds TO's								A			K vs K	1.00	Game G					Louis	ville by 12	2.6	Ca L\	ndidate / so all c	Bridge of them	water b	ack a w upp	t QB ar	nd were men wi	a sop th 16	h-laden ret st'rs	s.
						-									AME	0.35	Coa	aching Staff		Compute					Louis	/ille 548-3	338		ney com aying w								
															Ğ					Compute	er Point	s			Loui	sville 41-2	20										
2009	Rank	Line	Score	FD I	Rush Att	-Comp-Y	ds TO's									2.16		Total	6.54	Phil Stee	ele									LO	UISV	ILL	E 40	ОНІ	0 1	9	
								Ва	ick t	о Та	ble of	Con	ten	ts				onal Edge T ville Bv 4.							Loui	sville by 2	21										

Colorado St Rams	OVERALL: OVERALL: 0-0 0-0	Colorado Buffalos Buffalos Logs
TM FOE TM FOE TM FOE AP TEAMPS RANK FOE	CONF: CONF: 0-0 0-0	TM FOE TM FOE, FOE AP TEAMPS RANK FOE
REC REC CONF CONF +/- +/- TM FOE DATE FOE SCORE W/L OFF DEF ST OFF DEF ST	NCAA RANKINGS 2012 FINAL RANKINGS	REC REC CONF CONF IM +/- +/- TM FOE DATE FOE SCORE W/L OFF DEF ST OFF DEF ST
129 126 8/31 Colorado 85 87 77 99 95 43 9/7 at Tulsa	2012 FINAL RANKINGS	126 129 9/1 Colorado St 99 95 43 85 87 77 9/7 Central Arkansas
9/14 Cal Poly	Colorado St Colorado	9/14 Fresno St
	#98 Rush Off #114	9/21 at Bye
9/28 UTEP #	#86 Pass Off #101	9/28 at Oregon St
	#103 Total Off #121	10/5 Oregon
	#103 Score Off #121	10/12 at Arizona St
	#90 Sks Allowed #124 #106 Rush Def #119	10/19 at Bye 10/26 Arizona
	#26 Pass Def #102	11/2 at UCLA
	#71 Total Def #123	11/9 at Washington
11/16 at New Mexico #	#81 Score Def #126	11/16 California
	#102 Sks By #126	11/23 USC
	#86 Ypg Diff #94	11/30 at Utah
	-5 Total TO's -19	
Net Offense Comp Yds Defense Comp Yds		Net Offense Comp Yds Defense Comp Yds
Score Yds FD TO's FD RY-RA YPC Att Pass Sks FD RY-RA YPC Att Pass Sks Colorado		Score Yds FD TO's FD RY-RA YPC Att Pass Sks FD RY-RA YPC Att Pass Sks Colorado St
at Tulsa		Central Arkansas
Cal Poly		Fresno St
at Alabama		at Bye
UTEP	10	at Oregon St
Bye	<u>8</u>	Oregon
San Jose St	5	at Arizona St
at Wyoming at Hawaii	<u>0</u>	at Bye Arizona
Boise St	ns Averages os	at UCLA
Nevada	E 🙎 º	at Washington
at New Mexico	Rams sam Av ffalos	California
at Utah St		USC
Air Force	ο C B	at Utah
	0 % 0	
Average	ado ers 8	Average
Conference	ii d	Conference
Away	Colorado Leaders 8 Colorado	Home
By Game Yardage Leaders Passing Rushing Receiving	O 7 O	By Game Yardage Leaders Passing Rushing Receiving Colorado St
Colorado	0 141 0	Colorado St
	c c	
Colorado at Tulsa Cal Poly at Alabama	C Veekly L	Colorado St Central Arkansas Fresno St at Bye
Colorado at Tulsa Cal Poly at Alabama UTEP	Colorad	Colorado St Central Arkansas Fresno St at Bye at Oregon St
Colorado at Tulsa Cal Poly at Alabama UTEP Bye	C Weekly I	Colorado St Central Arkansas Fresno St at Bye at Oregon St Oregon
Colorado at Tulsa Cal Poly at Alabama UTEP Bye San Jose St	C Weekly I	Colorado St Central Arkansas Fresno St at Bye at Oregon St Oregon at Arizona St
Colorado at Tulsa Cal Poly at Alabama UTEP Bye	C Weekly I	Colorado St Central Arkansas Fresno St at Bye at Oregon St Oregon
Colorado at Tulsa Cal Poly at Alabama UTEP Bye San Jose St at Wyoming at Hawaii Boise St	C Weekly I	Colorado St Central Arkansas Fresno St at Bye at Oregon St Oregon at Arizona St at Bye Arizona at UCLA
Colorado at Tulsa Cal Poly at Alabama UTEP Bye San Jose St at Wyoming at Hawaii Boise St Nevada	Weekly	Colorado St Central Arkansas Fresno St at Bye at Oregon St Oregon at Arizona St at Bye Arizona at UCLA at Washington
Colorado at Tulsa Cal Poly at Alabama UTEP Bye San Jose St at Wyoming at Hawaii Boise St Nevada at New Mexico	N Position by Position Edges	Colorado St Central Arkansas Fresno St at Bye at Oregon St Oregon at Arizona St at Bye Arizona at UCLA at UCA at Washington California
Colorado at Tulsa Cal Poly at Alabama UTEP Bye San Jose St at Wyoming at Hawaii Boise St Nevada at New Mexico at Utah St Air Force	Position by Position Edges Colorado St Colorado	Colorado St Central Arkansas Fresno St at Bye at Oregon St Oregon at Arizona St at Bye Arizona at UCLA at Washington California USC
Colorado at Tulsa Cal Poly at Alabama UTEP Bye San Jose St at Wyoming at Hawaii Boise St Nevada at New Mexico at Utah St Air Force	N Position by Position Edges	Colorado St Central Arkansas Fresno St at Bye at Oregon St Oregon at Arizona St at Bye Arizona at UCLA at UCA at Washington California
Colorado at Tulsa Cal Poly at Alabama UTEP Bye San Jose St at Wyoming at Hawaii Boise St Nevada at New Mexico at Utah St Air Force	Position by Position Edges Colorado St Colorado 0.66 QB/WR vs DB	Colorado St Central Arkansas Fresno St at Bye at Oregon St Oregon at Arizona St at Bye Arizona at UCLA at Washington California USC
Colorado at Tulsa Cal Poly at Alabama UTEP Bye San Jose St at Wyoming at Hawaii Boise St Nevada at New Mexico at Utah St Air Force 0	Position by Position Edges Colorado St Colorado 0.66 QB/WR vs DB 1.03 RB vs LB	Colorado St Central Arkansas Fresno St at Bye at Oregon St Oregon at Arizona St at Bye Arizona at UCLA at Washington California USC at Utah
Colorado at Tulsa Cal Poly at Alabama UTEP Bye San Jose St at Wyoming at Hawaii Boise St Nevada at New Mexico at Utah St Air Force 0	Position by Position Edges Colorado St Colorado 0.66 QB/WR vs DB	Colorado St Central Arkansas Fresno St at Bye at Oregon St Oregon at Arizona St at Bye Arizona at UCLA at Washington California USC
Colorado at Tulsa Cal Poly at Alabama UTEP Bye San Jose St at Wyoming at Hawaii Boise St Nevada at New Mexico at Utah St Air Force 0	Position by Position Edges Colorado St Colorado 0.66 QB/WR vs DB 1.03 RB vs LB 0.70 OL vs DL	Colorado St Central Arkansas Fresno St at Bye at Oregon St Oregon at Arizona St at Bye Arizona at UCLA at Washington California USC at Utah
Colorado at Tulsa Cal Poly at Alabama UTEP Bye San Jose St at Wyoming at Hawaii Boise St Nevada at New Mexico at Utah St Air Force Colorado St Season Leaders Last Four Years Meetings (Last 15 years at PhilSteele.com) Common Foes 2012 Rank Line Score FD Rush Att-Comp-Yds TO's RESULT +PTS +YDS Foe RESULT +PTS +YDS	Position by Position Edges Colorado St Colorado 0.66 QB/WR vs DB 1.03 RB vs LB	Colorado St Central Arkansas Fresno St at Bye at Oregon St Oregon at Arizona St at Bye Arizona at UCLA at Washington California USC at Utah Colorado Season Leaders Category Team Margin PHIL'S FORECAST: Invesco Field Denver, CO. Thirteen of the last 16 in this
Colorado at Tulsa Cal Poly at Alabama UTEP Bye San Jose St at Wyoming at Hawaii Boise St Nevada at New Mexico at Utah St Air Force Colorado St Season Leaders Last Four Years Meetings (Last 15 years at PhilSteele.com) Common Foes 2012 Rank Line Score FD Rush Att-Comp-Yds TO's RESULT +PTS +VDS Foe RESULT +PTS +VDS Colorado St 47.5 22 19 44-125 21-14-173 1 YTD: NONE	Position by Position Edges Colorado St Colorado 0.66 QB/WR vs DB 1.03 RB vs LB 0.70 OL vs DL DL vs OL 0.42	Colorado St Central Arkansas Fresno St at Bye at Oregon St Oregon at Arizona St at Bye Arizona at UCLA at Washington California USC at Utah Colorado Season Leaders Category Team Margin PHIL'S FORECAST: Invesco Field Denver, CO. Thirteen of the last 16 in this series have been played in Denver. CU is 7-3 in this rivalry
Colorado at Tulsa Cal Poly at Alabama UTEP Bye San Jose St at Wyoming at Hawaii Boise St Nevada at New Mexico at Utah St Air Force Colorado St Season Leaders Last Four Years Meetings (Last 15 years at PhilSteele.com) Common Foes 2012 Rank Line Score FD Rush Att-Comp-Yds TO's RESULT +PTS +VDS Foe RESULT +PTS +VDS Colorado St 47.5 22 19 44-125 21-14-173 1 YTD: NONE	Position by Position Edges Colorado St Colorado 0.66 QB/WR vs DB 1.03 RB vs LB 0.70 OL vs DL DL vs OL 0.42 0.26 LB vs RB	Colorado St Central Arkansas Fresno St at Bye at Oregon St Oregon at Arizona St at Bye Arizona at UCLA at Washington California USC at Utah Colorado Season Leaders Las Vegas Line Colorado St by 3 Invesco Field Denver, CO. Thirteen of the last 16 in this series have been played in Denver. CU is 7-3 in this rivalry and there have been 2 upsets the L4Y. LY Jim McElwain
Colorado at Tulsa Cal Poly at Alabama UTEP Bye San Jose St at Wyoming at Hawaii Boise St Nevada at New Mexico at Utah St Air Force Colorado St Season Leaders Last Four Years Meetings (Last 15 years at PhilSteele.com) Common Foes 2012 Rank Line Score FD Rush Att-Comp-Yds TO's RESULT +PTS +VDS Foe RESULT +PTS +VDS Colorado St 47.5 22 19 44-125 21-14-173 1 YTD: NONE	Position by Position Edges Colorado St Colorado 0.66 QB/WR vs DB 1.03 RB vs LB 0.70 OL vs DL DL vs OL 0.42 0.26 LB vs RB	Colorado St Central Arkansas Fresno St at Bye at Oregon St Oregon at Arizona St at Bye Arizona at UCLA at Washington California USC at Utah Colorado Season Leaders Category Team Margin PHIL'S FORECAST: Invesco Field Denver, CO. Thirteen of the last 16 in this series have been played in Denver. CU is 7-3 in this rivalry and there have been 2 upsets the L4Y. LY Jim McElwain became the first CSU cch to win his debut in 42 years. CU
Colorado at Tulsa Cal Poly at Alabama UTEP Bye San Jose St at Wyoming at Hawaii Boise St Nevada at New Mexico at Utah St Air Force Colorado St Season Leaders Last Four Years Meetings (Last 15 years at PhilSteele.com) Common Foes 2012 Rank Line Score FD Rush Att-Comp-Yds TO's RESULT +PTS +VDS Foe RESULT +PTS +VDS Colorado St 47.5 22 19 44-125 21-14-173 1 YTD: NONE	Position by Position Edges Colorado St Colorado 0.66 QB/WR vs DB 1.03 RB vs LB 0.70 OL vs DL DL vs OL DL vs OL 0.26 LB vs RB DB vs QB/WR 1.18	Colorado St Central Arkansas Fresno St at Bye at Oregon St Oregon at Arizona St at Bye Arizona at UCLA at Washington California USC at Utah Colorado Season Leaders Las Vegas Line Colorado St by 3 Invesco Field Denver, CO. Thirteen of the last 16 in this series have been played in Denver. CU is 7-3 in this rivalry and there have been 2 upsets the L4Y. LY Jim McElwain became the first CSU cch to win his debut in 42 years. CU +t/- Ratings Invesco Field Denver, CO. Thirteen of the last 16 in this series have been played in Denver. CU is 7-3 in this rivalry and there have been 2 upsets the L4Y. LY Jim McElwain became the first CSU cch to win his debut in 42 years. CU +t/- Ratings Invesco Field Denver, CO. Thirteen of the last 16 in this series have been played in Denver. CU is 7-3 in this rivalry and there have been 2 upsets the L4Y. LY Jim McElwain became the first CSU cch to win his debut in 42 years. CU +t/- Ratings Invesco Field Denver, CO. Thirteen of the last 16 in this series have been played in Denver. CU is 7-3 in this rivalry and there have been 2 upsets the L4Y. LY Jim McElwain became the first CSU cch to win his debut in 42 years. CU
Colorado at Tulsa Cal Poly at Alabama UTEP Bye San Jose St at Wyoming at Hawaii Boise St Nevada at New Mexico at Utah St Air Force Colorado St Season Leaders Last Four Years Meetings (Last 15 years at PhilSteele.com) Common Foes 2012 Rank Line Score FD Rush Att-Comp-Yds TO's RESULT +PTS +VDS Foe RESULT +PTS +VDS Colorado St 47.5 22 19 44-125 21-14-173 1 YTD: NONE	Position by Position Edges Colorado St Colorado 0.66 QB/WR vs DB 1.03 RB vs LB 0.70 OL vs DL DL vs OL 0.42 0.26 LB vs RB	Colorado St Central Arkansas Fresno St at Bye at Oregon St Oregon at Arizona St at Bye Arizona at UCLA at Washington California USC at Utah Colorado Season Leaders Category Team Margin PHIL'S FORECAST: Invesco Field Denver, CO. Thirteen of the last 16 in this series have been played in Denver. CU is 7-3 in this rivalry and there have been 2 upsets the L4Y. LY Jim McElwain became the first CSU coth to win his debut in 42 years. CU led 14-3 and had a 175-107 yd edge. Trailing 16-14, CU went for it on 48gl from the 1 and were SOD. CSU got a 32 yd for with 2.56 left to lead 22-17 and CLI was SOD at the
Colorado at Tulsa Cal Poly at Alabama UTEP Bye San Jose St at Wyoming at Hawaii Boise St Nevada at New Mexico at Utah St Air Force Colorado St Season Leaders Last Four Years Meetings (Last 15 years at PhilSteele.com) Common Foes 2012 Rank Line Score FD Rush Att-Comp-Yds TO's RESULT +PTS +VDS Foe RESULT +PTS +VDS Colorado St 47.5 22 19 44-125 21-14-173 1 YTD: NONE	Position by Position Edges	Colorado St Central Arkansas Fresno St at Bye at Oregon St Oregon at Arizona St at Bye Arizona at UCLA at Washington California USC at Utah Colorado Season Leaders Las Vegas Line Colorado St by 3 Invesco Field Denver, CO. Thirteen of the last 16 in this series have been played in Denver. CU is 7-3 in this rivalry and there have been 2 upsets the L4Y. LY Jim McElwain became the first CSU cch to win his debut in 42 years. CU +t/- Ratings Invesco Field Denver, CO. Thirteen of the last 16 in this series have been played in Denver. CU is 7-3 in this rivalry and there have been 2 upsets the L4Y. LY Jim McElwain became the first CSU cch to win his debut in 42 years. CU +t/- Ratings Invesco Field Denver, CO. Thirteen of the last 16 in this series have been played in Denver. CU is 7-3 in this rivalry and there have been 2 upsets the L4Y. LY Jim McElwain became the first CSU cch to win his debut in 42 years. CU +t/- Ratings Invesco Field Denver, CO. Thirteen of the last 16 in this series have been played in Denver. CU is 7-3 in this rivalry and there have been 2 upsets the L4Y. LY Jim McElwain became the first CSU cch to win his debut in 42 years. CU
Colorado at Tulsa Cal Poly at Alabama UTEP Bye San Jose St at Wyoming at Hawaii Boise St Nevada at New Mexico at Utah St Air Force Colorado St Season Leaders Last Four Years Meetings (Last 15 years at PhilSteele.com) Common Foes 2012 Rank Line Score FD Rush Att-Comp-Yds TO's RESULT +PTS +VDS Foe RESULT +PTS +VDS Colorado St 47.5 22 19 44-125 21-14-173 1 YTD: NONE	Position by Position Edges Colorado St Colorado 0.66 QB/WR vs DB 1.03 RB vs LB 0.70 OL vs DL DL vs OL DL vs OL 0.26 LB vs RB DB vs QB/WR 1.18	Colorado St Central Arkansas Fresno St at Bye at Oregon St Oregon at Arizona St at Bye Arizona at UCLA at Washington California USC at Utah Colorado Season Leaders Las Vegas Line Las Vegas Total Las Vegas Total 49 Points 49 Points 49 Points 49 Points 11 Points 49 Points 40 Points 41 Points 41 Points 42 Points 43 Points 44 Points 45 Points 46 Points 47 Points 47 Points 48 Points 49 Points 49 Points 40 Points 40 Points 41 Points 41 Points 42 Points 43 Points 44 Points 45 Points 46 Points 47
Colorado at Tulsa Cal Poly at Alabama UTEP Bye San Jose St at Wyoming at Hawaii Boise St Nevada at New Mexico at Utah St Air Force Colorado St Season Leaders Last Four Years Meetings (Last 15 years at PhilSteele.com) Common Foes 2012 Rank Line Score FD Rush Att-Comp-Yds TO's RESULT +PTS +VDS Foe RESULT +PTS +VDS Colorado St 47.5 22 19 44-125 21-14-173 1 YTD: NONE	Position by Position Edges	Colorado St Central Arkansas Fresno St at Bye at Oregon St Oregon at Arizona St at Bye Arizona at UCLA at Washington California USC at Utah Colorado Season Leaders Category Team Margin PHIL'S FORECAST: Invesco Field Denver, CO. Thirteen of the last 16 in this series have been played in Denver. CU is 7-3 in this rivalry and there have been 2 upsets the L4Y. LY Jim McElwain became the first CSU cch to win his debut in 42 years. CU led 14-3 and had a 175-107 ye dege. Trailing 16-14, CU was Game Grade Colorado St by 5.8 Computer Yards Colorado St Colorado St Colorado St Colorado St Rams (17 ret st'rs and 2nd yr HC) to do get a key rivalry
Colorado at Tulsa Cal Poly at Alabama UTEP Bye San Jose St at Wyoming at Hawaii Boise St Nevada at New Mexico at Utah St Air Force Colorado St Season Leaders 1 Co	Position by Position Edges Colorado St Colorado 0.66 QB/WR vs DB 1.03 RB vs LB 0.70 OL vs DL DL vs OL 0.42 0.26 LB vs RB DB vs QB/WR 1.18 ST vs ST 1.22 0.61 K vs K	Colorado St Central Arkansas Fresno St at Bye at Oregon St Oregon at Arizona St at Bye Arizona at UCLA at Washington California USC at Utah Colorado Season Leaders Colorado Ste by 3 Las Vegas Line Las Vegas Total 49 Points A9 Points Las Vegas Total 49 Points Las Vegas Total 49 Points Colorado St by 2.5 Las Vegas Total 49 Points Colorado St by 2.5 Las Vegas Total 49 Points Colorado St by 2.5 Las Vegas Total 49 Points Colorado St by 2.5 Las Vegas Total 49 Points Colorado St by 2.5 Las Vegas Total Colorado St by 2.5 Las Vegas Total Colorado St by 2.5 Las Vegas Total A9 Points Colorado St by 2.5 Las Vegas Total Colorado St by 2.5 Las Vegas Total A9 Points Colorado St by 2.5 Las Vegas Total Colorado St by 2.5 Las Vegas Total A9 Points Colorado St by 2.5 Las Vegas Total Colorado St by 2.5 Las Vegas Total A9 Points Colorado St by 2.5 Las Vegas Total A9 Points Colorado St by 2.5 Las Vegas Total A9 Points Colorado St by 2.5 Las Vegas Total A9 Points Colorado St by 2.5 Las Vegas Total A9 Points Colorado St by 2.5 Las Vegas Total A9 Points Colorado St by 2.5 Las Vegas Total A9 Points A9 Points Colorado St by 2.5 Las Vegas Total A9 Points
Colorado at Tulsa Cal Poly at Alabama UTEP Bye San Jose St at Wyoming at Hawaii Boise St Nevada at New Mexico at Utah St Air Force Colorado St Season Leaders Colorado St Season Leaders Colorado St Season Leaders Colorado St Season Leaders Tolorado St Season Leaders Colorado St Season Leaders 10 Common Foes 2012 Rank Line Score FD Rush Att-Comp-Yds TO's RESULT +PTS +YDS Foe RESULT +PTS +YDS Colorado St 47.5 22 19 44-125 21-14-173 1 YTD: NONE Colorado St 47.5 22 19 44-125 21-14-173 1 YTD: NONE 2011 Rank Line Score FD Rush Att-Comp-Yds TO's 1 Colorado St 50.5 14 16 25-67 30-20-176 -1 1 Colorado St 50.5 14 16 25-67 30-20-176 -1 1 Colorado St 50.5 14 16 25-67 30-20-176 -1 1 Colorado St 50.5 14 16 25-67 30-20-176 -1 1 Colorado St 50.5 14 16 25-67 30-20-176 -1 1 Colorado St 50.5 14 16 25-67 30-20-176 -1 1 Colorado St 50.5 14 16 25-67 30-20-176 -1 1 Colorado St 50.5 14 16 25-67 30-20-176 -1 1 Colorado St 50.5 14 16 25-67 30-20-176 -1 1 Colorado St 50.5 14 16 25-67 30-20-176 -1 2010 Rank Line Score FD Rush Att-Comp-Yds TO's 1 Colorado St 50.5 14 16 25-67 30-20-176 -1 2010 Rank Line Score FD Rush Att-Comp-Yds TO's 1 Colorado St 50.5 14 18 35-115 25-17-192 2	Position by Position Edges Colorado St Colorado 0.66 QB/WR vs DB 1.03 RB vs LB 0.70 OL vs DL DL vs OL 0.42 0.26 LB vs RB DB vs QB/WR 1.18 ST vs ST 1.22 0.61 K vs K	Colorado St Central Arkansas Fresno St at Bye at Oregon St Oregon at Arizona St at Bye Arizona at UCLA at Washington California USC at Utah Colorado Season Leaders Tinvesco Field Denver, CO. Thirteen of the last 16 in this series have been played in Denver. CU is 7-3 in this rivalry and there have been 2 upsets the L4Y. LY Jim McElwain became the first CSU cch to win his debut in 42 years. CU led 14-3 and had a 175-107 yd edge. Trailing 16-14, CU went for it on 4≷ from the 1 and were SOD. CSU got a 32 yd fg with 2:56 left to lead 22-17 and CU was SOD at the Computer Yards Computer Yards Colorado St 30-27 Colorado St 30-27 Colorado St 30-27
Colorado at Tulsa Cal Poly at Alabama UTEP Bye San Jose St at Wyoming at Hawaii Boise St Nevada at New Mexico at Utah St Air Force Colorado St Season Leaders Colorado S	Position by Position Edges Colorado St Colorado 0.66 QB/WR vs DB 1.03 RB vs LB 0.70 OL vs DL DL vs OL 0.42 0.26 LB vs RB DB vs QB/WR 1.18 ST vs ST 1.22 0.61 K vs K Coaching Staff 0.25 3.26 Total 3.07	Colorado St Central Arkansas Fresno St at Bye at Oregon St Oregon at Arizona St at Bye Arizona at UCLA at Washington California USC at Utah Colorado Season Leaders Tour Season Las Vegas Line Las Vegas Line Colorado St by 3 Las Vegas Total Las Vegas Total Las Vegas Total Las Vegas Total 49 Points Decame the first CSU coch to win his debut in 42 years. CU led 14-3 and had a 175-107 yd edge. Trailing 16-14, CU went for it on 4≷ from the 1 and Were SOD. CSU got a 32 yd fg with 2:56 left to lead 22-17 and CU was SOD at the Colorado St by 5.8 Colorado St by 5.8 Colorado St by 5.8 Colorado St by 3 Colorado St by 5.8 Colorado St by 5.8 Colorado St by 6.8 Colorado St by 7.5 Colorado St by 8.7 Colorado St by 9.8 Colorado St by 1.7 Computer Parist Win.
Colorado at Tulsa Cal Poly at Alabama UTEP Bye San Jose St at Wyoming at Hawaii Boise St Nevada at New Mexico at Utah St Air Force Colorado St Season Leaders Colorado St Season Leaders Colorado St Season Leaders Co	Position by Position Edges Colorado St Colorado	Colorado St Central Arkansas Fresno St at Bye at Oregon St Oregon at Arizona St at Washington California USC at Utah Colorado Season Leaders Las Vegas Line Colorado St by 3 Las Vegas Total Las Vegas Total 49 Points 40 PIL'S FORECAST: 40 In HIL'S FORECAST: 40 In Hill'S FORECAST: 40

	F	lorida St Sem	inoles				OVEF 0-	-0	ERALL: 0-0					Pi	ttsburgl	1 Panth	ners	
TM FOE TM FOE	TM FOE AP	Seminoles Loc	S	TEAM	PS RANK	C FOE	CO	-0	ONF: 0-0	TM F	OE TM	FOE	FOE	AP	Panthe	ers Logs	TEAMPS RAN	K FOE
REC REC CONF CONF	+/- +/- TM FOE		SCORE W/L	OFF DEF	ST O	FF DEF ST		NCAA RANKINGS 012 FINAL RANKIN	;		EC CONF		IM +/-	TM FOE		FOE	SCORE W/L OFF DEF ST OF	FF DEF ST
	151 137 11	9/2 at Pittsburgh 9/7 Bye		8 4	1 8	7 26 94	2	U12 FINAL KANKIN	NGS				#N/A 151	11	9/2 Flor 9/7 Bye	ida St	#N/A #N/A ### 8	3 4 1
		9/14 Nevada					Flori	da St Pitt	sburgh							v Mexico		
		9/21 Bethune-Co	okma				#24	Rush Off	#95						9/21 at Duk	e		
		9/28 at Boston Colle	ge				#40	Pass Off	#47						9/28 Virg			
		10/5 Maryland					#20	Total Off	#73						10/5 Bye			
		10/12 Bye 10/19 at Clemson					#11 #69	Score Off Sks Allowed	#77 #111						10/12 at Virg 10/19 Old	Dominion		
		10/26 N Carolina S	t				#3	Rush Def	#32						10/26 at Nav			
		11/2 Miami, Fl					#1	Pass Def	#20							rgia Tech		
		11/9 at Wake Forest					#2	Total Def	#17							re Dame		
		11/16 Syracuse					#6	Score Def	#23							arolina		
		11/23 Idaho 11/30 at Florida					#1 #15	Sks By Ypg Diff	#39 #71						11/23 at Syr 11/29 Mia	acuse mi, Fl		
		11/30 at Horida					-6	Total TO's	+12						11/25 1110	,		
			W .			w.,												w.,
Score	Net Yds FD TO's FD	Offense Con RY-RA YPC At		Defense FD RY-RA		mp Yds .tt Pass Sks					Score		Net Yds FD	TO's FD	Offense RY-RA YPC	Comp Att	Yds Defense Cor Pass Sks FD RY-RA YPC A	mp Yds tt Pass Sks
at Pittsburgh Bye										Florida Bye	St							
Nevada										New M	lexico							
Bethune-Cookma										at Duke								
at Boston College								10		Virginia	a							
Maryland								<u>ð</u>		Bye								
Bye at Clemson								a		at Virginia Old Do								
N Carolina St							Ç	Averages	S	at Navy	,,,,,,,,,,,,,,,,,,,,,,,,,,,,,,,,,,,,,,,							
Miami, Fl								¥ 4	ē	at Georgia	a Tech							
at Wake Forest								<u> </u>	جَ	Notre I								
Syracuse Idaho							-	<u> </u>	anth	N Caro at Syracu								
at Florida								Team	Β	Miami,								
										,								
							- 0 1 1		urgh									
Average Conference							7	Floring St Weekly Leaders	₹	Averag								
Away								ă p	Ω	Confer Home	ence							
By Game Yardage Leaders	Passing		Rushing		Recei	ving	. 3	5 9	Pitts	By Game	e Yardage	Leaders		Passing			Rushing Recei	iving
at Pittsburgh							Ì	<u> </u>	ᄑ	Florida	St							
Bye Nevada							_	៑		Bye New M	levico							
Bethune-Cookma								ă		at Duke	ICAICO							
at Boston College								>		Virginia	a							
Maryland										Bye								
Bye										at Virginia Old Do								
at Clemson N Carolina St										at Navy	ommon							
Miami, Fl										at Georgia	a Tech							
at Wake Forest										Notre [Dame							
Syracuse								tion by Position										
Idaho at Florida							Flori	ga St Pitt	sburgh	at Syracu Miami,								
ac i ioriua							1.11	QB/WR vs DB		ı-ııaıılı,								
							- 0.95	RB vs LB										
Florida St Season Leaders							0.88	OL vs DL		Pittsburg	gh Season	Leaders						
Last Four Years Meeting	gs (Last 15 years at Phils	Steele.com)	Co	ommon Foes						Cat	tegory		Team	Margi	n		PHIL'S FORECAST:	
2012 Rank Line	Score FD Rush Att-C	Comp-Yds TO's RESI	LT +PTS +YDS		RESULT +P	PTS +YDS	1.21	DL vs OL		Las Vegas L	Line		Florid	da St by 10	These	e two last	met in '83, a 17-16 FSU loss. Pit	tt is 13-3 in
				YTD: NONE		(0	1.88	LB vs RB		Las Vegas 1	Total				home	openers	. Second year HC Chryst has 13 r	ret st'rs vs
2011 Rank Line	Score FD Rush Att-0	'omn-Vds TO's				SIS	1.68	DB vs QB/WR		Las vegas I	iotai		4	9 Points			J which has a first time starting Q bowl team playing their first ACC	
2011 Rdilk Line	OSSIG FD RUSH ATT-C					בְ	2.16	ST vs ST		+/- Ratings	5		Florie	da St by 9.8	will b	e fired up	for the national spotlight of a Mo	onday night
						Ž				Game Grad	le		Florid	a St by 12.4	ST. T	he Noles	er, FSU has huge edges on offens despite losing a record 11 players	s to the draft
2010 Rank Line	Score FD Rush Att-C	comp-Yds TO's				В	1.65	K vs K		Computer Y	/ards				are s	till one of	the more talented teams in the cootlight game to prove they are b	country and
						GAME ANALYSIS	1.25	Coaching Staff					Florid	a St 424-268	perer	nnial Natio	onal Title contender.	uck as a
						Ö	12.76	Total	0.00	Computer P	Points		Flori	da St 34-17				
2009 Rank Line	Score FD Rush Att-C									Phil Steele			-			FLORI	DA ST 31 PITTSBURG	SH 17
			Back to Ta	ble of C	onter	nts		Positional Edge T orida St Bv 12					Flori	da St by 14				
-																		